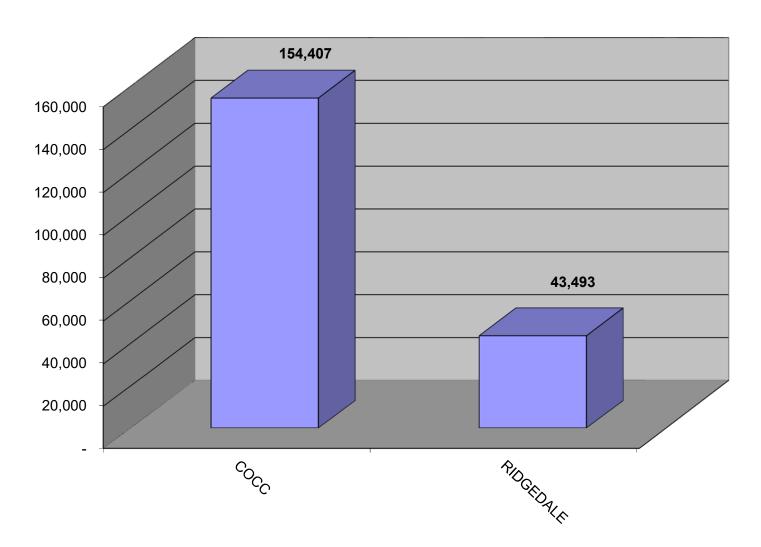
AVON PARK HOUSING AUTHORITY

FISCAL YEAR ENDING DECEMBER 31, 2019

Financial Statements

October 31, 2019

Avon Park Housing Authority



Year to Date Net Income

AVON PARK HOUSING AUTHORITY SCHEDULE OF CASH/INVESTMENT ACCOUNT BALANCES As of October 31, 2019

COCC

1111.00 GENERAL FUND-COCC 1111.40 FSS ESCROW 164,659 **RIDGEDALE**

TOTAL 164,659

 1111.01 GENERAL FUND CHECKING
 15,362

 1114.00 SECURITY DEPOSITS
 6,391

 1162.05 ESCROW MIP
 363

 1162.06 ESCROW RESERVE REPLACEMENT
 43,507

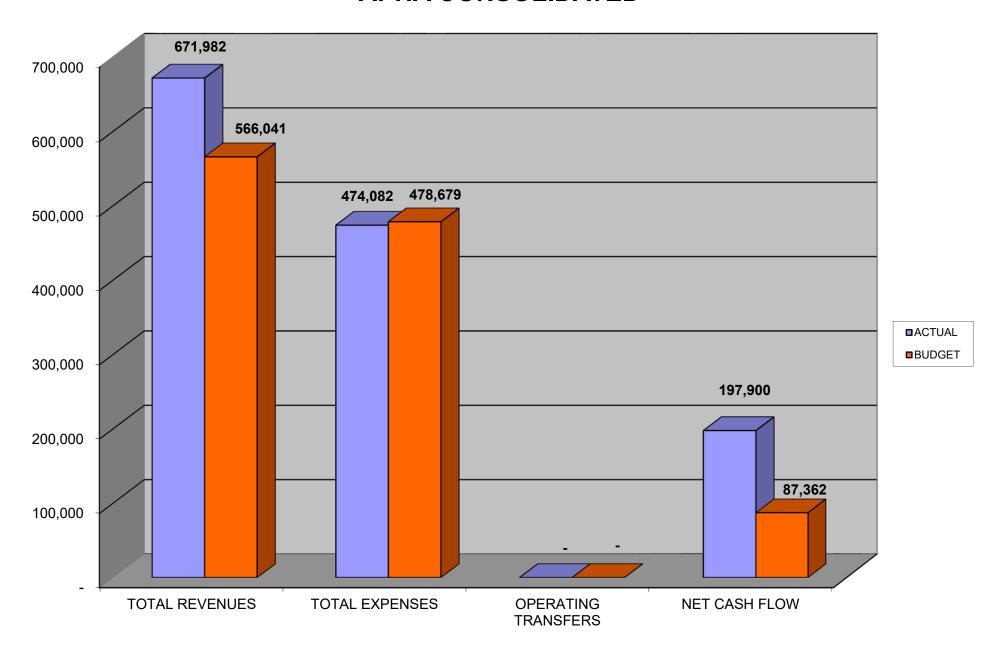
 1162.07 ESCROW INSURANCE
 5,026

 1162.08 RESIDUAL RECEIPTS RESERVES
 47,525

TOTAL 118,174

GRAND TOTAL CASH ACCOUNTS <u>282,834</u>

APHA CONSOLIDATED



APHA CONSOLIDATED- STATEMENT OF NET POSITION

ASSET	TS .		LIABIL	ITIES	
	Current Assets:			Current Liabilities:	
	<u>Cash</u>		311	Bank Overdraft	-
111	Unrestricted	180,022	312	Accounts Payable <= 90 Days	2,398
115	Cash - Restricted for Payment of Current Liabilities	-	313	Accounts payable >90 Days Past Due	-
112	Cash - Restricted Mod and Development	-	321	Accrued Wage/Payroll Taxes Payable	2,853
113	Cash - Other restricted	96,421	322	Accrued Compensated Absences - Current Portion	17,224
114	Cash - Tenant Security Deposits	6,391	324	Accrued Contingency Liability	· -
100	Total Cash	282,834	325	Accrued Interest Payable	-
	Receivables		331	Accounts Payable - HUD PHA Programs	-
121	Accounts Receivable - PHA Projects	-	332	Accounts Payable - PHA Projects	-
122	Accounts Receivable - HUD Other Projects	-	333	Accounts Payable - Other Government	-
124	Accounts Receivable - Other Government	13,813	341	Tenant Security Deposits	6,391
125	Accounts Receivable - Miscellaneous	-	342	Unearned Revenue	447
126	Accounts Receivable - Tenants Dwelling Rents	7,644	343	Current Portion of Long-term Debt - Capital Projects	5,343
126.1	Allowance for Doubtful Accounts - Dwelling Rents	(1,483)	344	Current Portion of Long-term Debt - Operating Borrowings	· -
126.2	Allowance for Doubtful Accounts - Other	-	348	Loan Liability - Current	-
127	Notes and Mortgages Receivable - Current	-	345	Other Current Liabilities	-
128	Fraud Recovery	-	346	Accrued Liabilities - Other	-
128.1	Allowance for Doubtful Accounts - Fraud	-	347	Interprogram Due To	3,189
129	Accrued Interest Receivable	-	310	Total Current Liabilities	37,844
120	Total Receivables - Net of Allowances for doubtful accts	19,974		Non-current Liabilities:	· · · · · · · · · · · · · · · · · · ·
			351	Long-term Debt, Net of Current - Capital Projects	1,364,946
131	Investments - Unrestricted	_	352	Net Pension Liability & OPEB	-
135	Investments - Restricted for Payments of Current Liabilities	_	354	Accrued Compensated Absences - Non Current	1,618
132	Investments - Restricted	_	355	Loan Liability - Non Current	-,0.0
142	Prepaid Expenses and Other Assets	12,313	353	Noncurrent Liabilities - Other	_
143	Inventories	,		Total Noncurrent Liabilities	1,366,564
143			งอบ		
		-	350 300		
143.1	Allowance for Obsolete Inventory	- - 3 189	300	Total Liabilities	1,404,408
143.1 144	Allowance for Obsolete Inventory Interprogram Due From	3,189	300 DEFER	Total Liabilities RED INFLOWS OF RESOURCES	
143.1 144 145	Allowance for Obsolete Inventory Interprogram Due From Assets Held for Sale		300 <u>DEFER</u> 400	Total Liabilities RED INFLOWS OF RESOURCES Deferred Inflows of Resources - Pension Related Items	
143.1 144	Allowance for Obsolete Inventory Interprogram Due From Assets Held for Sale Amounts To Be Provided		300 <u>DEFER</u> 400 <u>EQUIT</u>	Total Liabilities RED INFLOWS OF RESOURCES Deferred Inflows of Resources - Pension Related Items Y:	
143.1 144 145 146	Allowance for Obsolete Inventory Interprogram Due From Assets Held for Sale	- - 15,501	300 <u>DEFER</u> 400	Total Liabilities RED INFLOWS OF RESOURCES Deferred Inflows of Resources - Pension Related Items Y: Investment in General Fixed Assets	
143.1 144 145	Allowance for Obsolete Inventory Interprogram Due From Assets Held for Sale Amounts To Be Provided Total Other Current Assets Total Current Assets		300 <u>DEFER</u> 400 <u>EQUIT</u> 501	Total Liabilities RED INFLOWS OF RESOURCES Deferred Inflows of Resources - Pension Related Items Y: Investment in General Fixed Assets Contributed Capital	
143.1 144 145 146	Allowance for Obsolete Inventory Interprogram Due From Assets Held for Sale Amounts To Be Provided Total Other Current Assets Total Current Assets Non-current Assets:	- - 15,501	300 <u>DEFER</u> 400 <u>EQUIT</u> 501	Total Liabilities RED INFLOWS OF RESOURCES Deferred Inflows of Resources - Pension Related Items Y: Investment in General Fixed Assets Contributed Capital Project Notes (HUD)	
143.1 144 145 146 150	Allowance for Obsolete Inventory Interprogram Due From Assets Held for Sale Amounts To Be Provided Total Other Current Assets Total Current Assets Non-current Assets: Fixed Assets	15,501 318,309	300 DEFER 400 EQUIT 501 502 503	Total Liabilities RED INFLOWS OF RESOURCES Deferred Inflows of Resources - Pension Related Items Y: Investment in General Fixed Assets Contributed Capital Project Notes (HUD) Long-term Debt - HUD Guaranteed	
143.1 144 145 146 150	Allowance for Obsolete Inventory Interprogram Due From Assets Held for Sale Amounts To Be Provided Total Other Current Assets Total Current Assets Non-current Assets: Fixed Assets Land	15,501 318,309	300 <u>DEFER</u> 400 <u>EQUIT</u> 501 502 503 504	Total Liabilities RED INFLOWS OF RESOURCES Deferred Inflows of Resources - Pension Related Items Y: Investment in General Fixed Assets Contributed Capital Project Notes (HUD) Long-term Debt - HUD Guaranteed Net HUD PHA Contributions	
143.1 144 145 146 150	Allowance for Obsolete Inventory Interprogram Due From Assets Held for Sale Amounts To Be Provided Total Other Current Assets Total Current Assets Non-current Assets: Fixed Assets Land Infrastructure	15,501 318,309 600,000 2,758	300 DEFER 400 EQUIT 501 502 503 504 505	Total Liabilities RED INFLOWS OF RESOURCES Deferred Inflows of Resources - Pension Related Items Y: Investment in General Fixed Assets Contributed Capital Project Notes (HUD) Long-term Debt - HUD Guaranteed Net HUD PHA Contributions Other HUD Contributions	
143.1 144 145 146 150 161 168 162	Allowance for Obsolete Inventory Interprogram Due From Assets Held for Sale Amounts To Be Provided Total Other Current Assets Total Current Assets Non-current Assets: Fixed Assets Land Infrastructure Buildings	15,501 318,309	300 DEFER 400 EQUIT 501 502 503 504 505 507	Total Liabilities RED INFLOWS OF RESOURCES Deferred Inflows of Resources - Pension Related Items Y: Investment in General Fixed Assets Contributed Capital Project Notes (HUD) Long-term Debt - HUD Guaranteed Net HUD PHA Contributions Other HUD Contributions Other Contributions	
143.1 144 145 146 150 161 168 162 163	Allowance for Obsolete Inventory Interprogram Due From Assets Held for Sale Amounts To Be Provided Total Other Current Assets Total Current Assets Non-current Assets: Fixed Assets Land Infrastructure Buildings Furniture, Equipment & Machinery- Dwellings	15,501 318,309 600,000 2,758 1,290,523	300 DEFER 400 EQUIT 501 502 503 504 505	Total Liabilities RED INFLOWS OF RESOURCES Deferred Inflows of Resources - Pension Related Items Y: Investment in General Fixed Assets Contributed Capital Project Notes (HUD) Long-term Debt - HUD Guaranteed Net HUD PHA Contributions Other HUD Contributions	
143.1 144 145 146 150 161 168 162 163 164	Allowance for Obsolete Inventory Interprogram Due From Assets Held for Sale Amounts To Be Provided Total Other Current Assets Total Current Assets Non-current Assets: Fixed Assets Land Infrastructure Buildings Furniture, Equipment & Machinery- Dwellings Furniture, Equipment & Machinery - Administration	15,501 318,309 600,000 2,758 1,290,523	300 DEFER 400 EQUIT 501 502 503 504 505 507 508	Total Liabilities RED INFLOWS OF RESOURCES Deferred Inflows of Resources - Pension Related Items Y: Investment in General Fixed Assets Contributed Capital Project Notes (HUD) Long-term Debt - HUD Guaranteed Net HUD PHA Contributions Other HUD Contributions Other Contributions Total Contributed Capital	1,404,408
143.1 144 145 146 150 161 168 162 163 164 165	Allowance for Obsolete Inventory Interprogram Due From Assets Held for Sale Amounts To Be Provided Total Other Current Assets Total Current Assets Non-current Assets: Fixed Assets Land Infrastructure Buildings Furniture, Equipment & Machinery- Dwellings Furniture, Equipment & Machinery - Administration Leasehold Improvements	15,501 318,309 600,000 2,758 1,290,523 - 224,450	300 DEFER 400 EQUIT 501 502 503 504 505 507	Total Liabilities RED INFLOWS OF RESOURCES Deferred Inflows of Resources - Pension Related Items Y: Investment in General Fixed Assets Contributed Capital Project Notes (HUD) Long-term Debt - HUD Guaranteed Net HUD PHA Contributions Other HUD Contributions Other Contributions	
143.1 144 145 146 150 161 168 162 163 164 165 166	Allowance for Obsolete Inventory Interprogram Due From Assets Held for Sale Amounts To Be Provided Total Other Current Assets Total Current Assets Non-current Assets: Fixed Assets Land Infrastructure Buildings Furniture, Equipment & Machinery- Dwellings Furniture, Equipment & Machinery - Administration Leasehold Improvements Accumulated Depreciation	15,501 318,309 600,000 2,758 1,290,523	300 DEFER 400 EQUIT 501 502 503 504 505 507 508	Total Liabilities RED INFLOWS OF RESOURCES Deferred Inflows of Resources - Pension Related Items Y: Investment in General Fixed Assets Contributed Capital Project Notes (HUD) Long-term Debt - HUD Guaranteed Net HUD PHA Contributions Other HUD Contributions Other Contributions Total Contributed Capital Net Investment in Capital Assets	1,404,408
143.1 144 145 146 150 161 168 162 163 164 165 166 167	Allowance for Obsolete Inventory Interprogram Due From Assets Held for Sale Amounts To Be Provided Total Other Current Assets Total Current Assets Non-current Assets: Fixed Assets Land Infrastructure Buildings Furniture, Equipment & Machinery- Dwellings Furniture, Equipment & Machinery - Administration Leasehold Improvements Accumulated Depreciation Construction in Progress	15,501 318,309 600,000 2,758 1,290,523 - 224,450 - (451,436)	300 DEFER 400 EQUIT 501 502 503 504 505 507 508 508.1	Total Liabilities RED INFLOWS OF RESOURCES Deferred Inflows of Resources - Pension Related Items Y: Investment in General Fixed Assets Contributed Capital Project Notes (HUD) Long-term Debt - HUD Guaranteed Net HUD PHA Contributions Other HUD Contributions Other Contributions Total Contributed Capital Net Investment in Capital Assets Reserved Fund Balance:	1,404,408
143.1 144 145 146 150 161 168 162 163 164 165 166 167 160	Allowance for Obsolete Inventory Interprogram Due From Assets Held for Sale Amounts To Be Provided Total Other Current Assets Total Current Assets Non-current Assets: Fixed Assets Land Infrastructure Buildings Furniture, Equipment & Machinery- Dwellings Furniture, Equipment & Machinery - Administration Leasehold Improvements Accumulated Depreciation Construction in Progress Total Fixed Assets - Net of Accumulated Depreciation	15,501 318,309 600,000 2,758 1,290,523 - 224,450	300 DEFER 400 EQUIT 501 502 503 504 505 507 508	Total Liabilities RED INFLOWS OF RESOURCES Deferred Inflows of Resources - Pension Related Items Y: Investment in General Fixed Assets Contributed Capital Project Notes (HUD) Long-term Debt - HUD Guaranteed Net HUD PHA Contributions Other HUD Contributions Other Contributions Total Contributed Capital Net Investment in Capital Assets Reserved Fund Balance: Fund Balance Reserved for Encumbrances/	1,404,408
143.1 144 145 146 150 161 168 162 163 164 165 166 167 160 171	Allowance for Obsolete Inventory Interprogram Due From Assets Held for Sale Amounts To Be Provided Total Other Current Assets Total Current Assets Non-current Assets: Fixed Assets Land Infrastructure Buildings Furniture, Equipment & Machinery- Dwellings Furniture, Equipment & Machinery - Administration Leasehold Improvements Accumulated Depreciation Construction in Progress Total Fixed Assets - Net of Accumulated Depreciation Notes, Loans, Mortgages Receivable - Non Current	15,501 318,309 600,000 2,758 1,290,523 - 224,450 - (451,436)	300 DEFER 400 EQUIT 501 502 503 504 505 507 508 508.1	Total Liabilities RED INFLOWS OF RESOURCES Deferred Inflows of Resources - Pension Related Items Y: Investment in General Fixed Assets Contributed Capital Project Notes (HUD) Long-term Debt - HUD Guaranteed Net HUD PHA Contributions Other HUD Contributions Other Contributions Total Contributed Capital Net Investment in Capital Assets Reserved Fund Balance: Fund Balance Reserved for Encumbrances/ Designated Fund Balance	1,404,408
143.1 144 145 146 150 161 168 162 163 164 165 166 167 160 171 172	Allowance for Obsolete Inventory Interprogram Due From Assets Held for Sale Amounts To Be Provided Total Other Current Assets Total Current Assets Non-current Assets: Fixed Assets Land Infrastructure Buildings Furniture, Equipment & Machinery- Dwellings Furniture, Equipment & Machinery - Administration Leasehold Improvements Accumulated Depreciation Construction in Progress Total Fixed Assets - Net of Accumulated Depreciation Notes, Loans, Mortgages Receivable - Non Current Notes, Loans, Mortgages Receivable - Non Current - Past Due	15,501 318,309 600,000 2,758 1,290,523 - 224,450 - (451,436)	300 DEFER 400 EQUIT 501 502 503 504 505 507 508 508.1 509 510	Total Liabilities RED INFLOWS OF RESOURCES Deferred Inflows of Resources - Pension Related Items Y: Investment in General Fixed Assets Contributed Capital Project Notes (HUD) Long-term Debt - HUD Guaranteed Net HUD PHA Contributions Other HUD Contributions Other Contributions Total Contributed Capital Net Investment in Capital Assets Reserved Fund Balance: Fund Balance Reserved for Encumbrances/ Designated Fund Balance Fund Balance Reserved for Capital Activities	1,404,408
143.1 144 145 146 150 161 168 162 163 164 165 166 167 160 171 172 173	Allowance for Obsolete Inventory Interprogram Due From Assets Held for Sale Amounts To Be Provided Total Other Current Assets Total Current Assets Non-current Assets: Fixed Assets Land Infrastructure Buildings Furniture, Equipment & Machinery- Dwellings Furniture, Equipment & Machinery - Administration Leasehold Improvements Accumulated Depreciation Construction in Progress Total Fixed Assets - Net of Accumulated Depreciation Notes, Loans, Mortgages Receivable - Non Current Notes, Loans, Mortgages Receivable - Non Current - Past Due Grants Receivable - Non Current	15,501 318,309 600,000 2,758 1,290,523 - 224,450 - (451,436)	300 DEFER 400 EQUIT 501 502 503 504 505 507 508 508.1	Total Liabilities RED INFLOWS OF RESOURCES Deferred Inflows of Resources - Pension Related Items Y: Investment in General Fixed Assets Contributed Capital Project Notes (HUD) Long-term Debt - HUD Guaranteed Net HUD PHA Contributions Other HUD Contributions Other Contributions Total Contributed Capital Net Investment in Capital Assets Reserved Fund Balance: Fund Balance Reserved for Encumbrances/ Designated Fund Balance	1,404,408
143.1 144 145 146 150 161 168 162 163 164 165 166 167 160 171 172 173 174	Allowance for Obsolete Inventory Interprogram Due From Assets Held for Sale Amounts To Be Provided Total Other Current Assets Total Current Assets Non-current Assets: Fixed Assets Land Infrastructure Buildings Furniture, Equipment & Machinery- Dwellings Furniture, Equipment & Machinery - Administration Leasehold Improvements Accumulated Depreciation Construction in Progress Total Fixed Assets - Net of Accumulated Depreciation Notes, Loans, Mortgages Receivable - Non Current Notes, Loans, Mortgages Receivable - Non Current Other Assets	15,501 318,309 600,000 2,758 1,290,523 - 224,450 - (451,436)	300 DEFER! 400 EQUIT: 501 502 503 504 505 507 508 508.1 509 510 511	Total Liabilities RED INFLOWS OF RESOURCES Deferred Inflows of Resources - Pension Related Items Y: Investment in General Fixed Assets Contributed Capital Project Notes (HUD) Long-term Debt - HUD Guaranteed Net HUD PHA Contributions Other HUD Contributions Other Contributions Total Contributed Capital Net Investment in Capital Assets Reserved Fund Balance: Fund Balance Reserved for Encumbrances/ Designated Fund Balance Fund Balance Reserved for Capital Activities Total Reserved Fund Balance	1,404,408
143.1 144 145 146 150 161 168 162 163 164 165 166 167 160 171 172 173	Allowance for Obsolete Inventory Interprogram Due From Assets Held for Sale Amounts To Be Provided Total Other Current Assets Total Current Assets Non-current Assets: Fixed Assets Land Infrastructure Buildings Furniture, Equipment & Machinery- Dwellings Furniture, Equipment & Machinery - Administration Leasehold Improvements Accumulated Depreciation Construction in Progress Total Fixed Assets - Net of Accumulated Depreciation Notes, Loans, Mortgages Receivable - Non Current Notes, Loans, Mortgages Receivable - Non Current - Past Due Grants Receivable - Non Current Other Assets Investments in Joint Ventures	15,501 318,309 600,000 2,758 1,290,523 - 224,450 - (451,436) - 1,666,294	300 DEFER! 400 EQUIT: 501 502 503 504 505 507 508 508.1 509 510 511.1	Total Liabilities RED INFLOWS OF RESOURCES Deferred Inflows of Resources - Pension Related Items Y: Investment in General Fixed Assets Contributed Capital Project Notes (HUD) Long-term Debt - HUD Guaranteed Net HUD PHA Contributions Other HUD Contributions Other Contributions Total Contributed Capital Net Investment in Capital Assets Reserved Fund Balance: Fund Balance Reserved for Encumbrances/ Designated Fund Balance Fund Balance Reserved for Capital Activities Total Reserved Fund Balance Restricted Net Position	1,404,408
143.1 144 145 146 150 161 168 162 163 164 165 166 167 160 171 172 173 174	Allowance for Obsolete Inventory Interprogram Due From Assets Held for Sale Amounts To Be Provided Total Other Current Assets Total Current Assets Non-current Assets: Fixed Assets Land Infrastructure Buildings Furniture, Equipment & Machinery- Dwellings Furniture, Equipment & Machinery - Administration Leasehold Improvements Accumulated Depreciation Construction in Progress Total Fixed Assets - Net of Accumulated Depreciation Notes, Loans, Mortgages Receivable - Non Current Notes, Loans, Mortgages Receivable - Non Current - Past Due Grants Receivable - Non Current Other Assets Investments in Joint Ventures Total Non-Current Assets	15,501 318,309 600,000 2,758 1,290,523 - 224,450 - (451,436) - 1,666,294	300 DEFER! 400 EQUIT: 501 502 503 504 505 507 508 508.1 509 510 511.1 512	Total Liabilities RED INFLOWS OF RESOURCES Deferred Inflows of Resources - Pension Related Items Y: Investment in General Fixed Assets Contributed Capital Project Notes (HUD) Long-term Debt - HUD Guaranteed Net HUD PHA Contributions Other HUD Contributions Other Contributions Total Contributed Capital Net Investment in Capital Assets Reserved Fund Balance: Fund Balance Reserved for Encumbrances/ Designated Fund Balance Fund Balance Reserved Fund Balance Fund Balance Reserved Fund Balance Restricted Net Position Undesignated Fund Balance/Retained Earnings	1,404,408
143.1 144 145 146 150 161 168 162 163 164 165 166 167 160 171 172 173 174 176	Allowance for Obsolete Inventory Interprogram Due From Assets Held for Sale Amounts To Be Provided Total Other Current Assets Total Current Assets Non-current Assets: Fixed Assets Land Infrastructure Buildings Furniture, Equipment & Machinery- Dwellings Furniture, Equipment & Machinery - Administration Leasehold Improvements Accumulated Depreciation Construction in Progress Total Fixed Assets - Net of Accumulated Depreciation Notes, Loans, Mortgages Receivable - Non Current Notes, Loans, Mortgages Receivable - Non Current - Past Due Grants Receivable - Non Current Other Assets Investments in Joint Ventures Total Non-Current Assets Total Assets	15,501 318,309 600,000 2,758 1,290,523 - 224,450 - (451,436) - 1,666,294	300 DEFER! 400 EQUIT: 501 502 503 504 505 507 508 508.1 509 510 511.1 512 512.1	Total Liabilities RED INFLOWS OF RESOURCES Deferred Inflows of Resources - Pension Related Items Y: Investment in General Fixed Assets Contributed Capital Project Notes (HUD) Long-term Debt - HUD Guaranteed Net HUD PHA Contributions Other HUD Contributions Other Contributions Total Contributed Capital Net Investment in Capital Assets Reserved Fund Balance: Fund Balance Reserved for Encumbrances/ Designated Fund Balance Fund Balance Reserved Fund Balance Fund Balance Reserved Fund Balance Restricted Net Position Undesignated Fund Balance/Retained Earnings Unrestricted Net Position	1,404,408
143.1 144 145 146 150 161 168 162 163 164 165 166 167 160 171 172 173 174	Allowance for Obsolete Inventory Interprogram Due From Assets Held for Sale Amounts To Be Provided Total Other Current Assets Total Current Assets Non-current Assets: Fixed Assets Land Infrastructure Buildings Furniture, Equipment & Machinery- Dwellings Furniture, Equipment & Machinery - Administration Leasehold Improvements Accumulated Depreciation Construction in Progress Total Fixed Assets - Net of Accumulated Depreciation Notes, Loans, Mortgages Receivable - Non Current Notes, Loans, Mortgages Receivable - Non Current - Past Due Grants Receivable - Non Current Other Assets Investments in Joint Ventures Total Non-Current Assets	15,501 318,309 600,000 2,758 1,290,523 - 224,450 - (451,436) - 1,666,294	300 DEFER! 400 EQUIT: 501 502 503 504 505 507 508 508.1 509 510 511.1 512	Total Liabilities RED INFLOWS OF RESOURCES Deferred Inflows of Resources - Pension Related Items Y: Investment in General Fixed Assets Contributed Capital Project Notes (HUD) Long-term Debt - HUD Guaranteed Net HUD PHA Contributions Other HUD Contributions Other Contributions Total Contributed Capital Net Investment in Capital Assets Reserved Fund Balance: Fund Balance Reserved for Encumbrances/ Designated Fund Balance Fund Balance Reserved Fund Balance Fund Balance Reserved Fund Balance Restricted Net Position Undesignated Fund Balance/Retained Earnings	1,404,408

12/4/2019 10:07 AM

APHA CONSOLIDATED

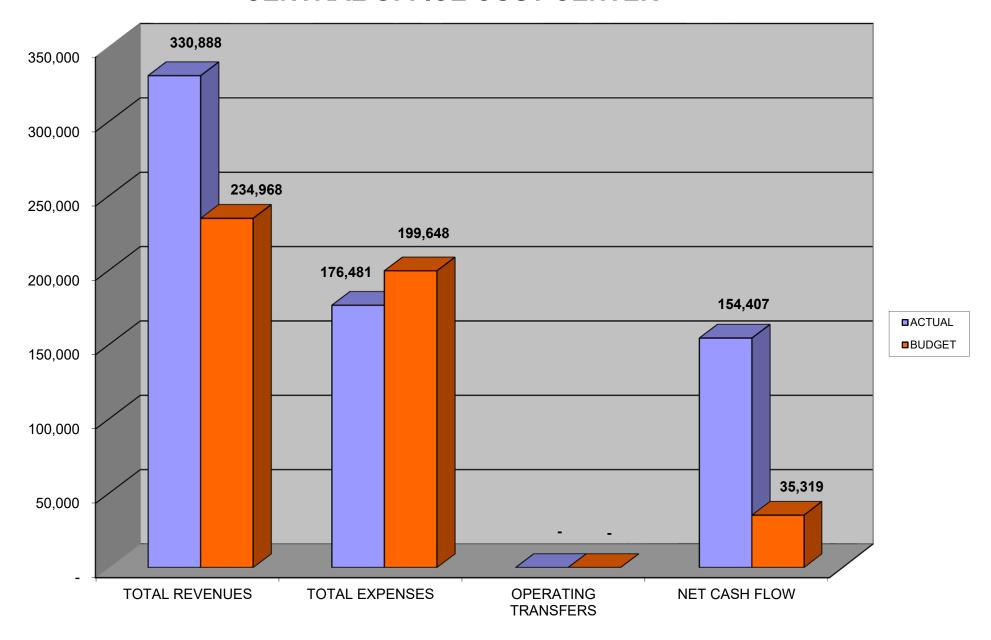
LINE	ACCT		CURRENT MONTH	CURRENT MONTH		% OF MTD	YEAR TO DATE	YEAR TO DATE		% OF YTD	ANNUAL	BUDGET BALANCE
ITEM	<u>#</u>	DESCRIPTION	Oct-19	BUDGET	<u>DIFF</u>	BUDGET	<u>ACTUAL</u>	BUDGET	<u>DIFF</u>	BUDGET	BUDGET	REMAINING
REVE	_											
		ATING INCOME										
703 704	3110 3422		2,311	497	1,814 	465%	28,259	4,970 	23,289	569%	5,964 	(22,295)
		NET TENANT REVENUE	2,311	497	1,814	<u>465%</u>	28,259	4,970	23,289	<u>569%</u>	5,964	(22,295)
	3401	TENANT REVENUE - OTHER	98	574	(476)	17%	7,762	5,742	2,021	135%	6,890	(872)
	3404	TENANT REVENUE - EXCESS UTILITY	-	-	-	-	-	-	-	-	-	-
	3430	TENANT REVENUE - MAINTENANCE	-	-	-	-	-	-	-	-	-	-
	3450	TENANT REVENUE - LATE CHARGES					<u>-</u>			<u> </u>		
	3431	NET OPERATING REVENUE	2,409	1,071	1,338	<u>225</u> %	36,022	10,712	25,310	<u>336</u> %	12,854	(23,168)
706		HUD PHA OPERATING GRANT CFP	31,622	31,932	(310)	99%	304,317	319,320	(15,003)	95%	383,184	78,867
708		OTHER GOVERNMENT GRANTS	-	-	-	-	-	-	-	-	-	-
711		INVESTMENT INCOME - UNRESTRICTED	-	4	(4)	0%	8	42	(34)	18%	50	42
		MANAGEMENT FEE INCOME	10,815	10,022	793	108%	107,188	100,218	6,970	107%	120,261	13,073
		BOOKKEEPING FEE INCOME ASSET MANAGEMENT FEE INCOME	-	-	-	-	-	-	-	-	-	-
714		FRAUD RECOVERY	-	-	-	-	-	-	-	-	-	-
715		OTHER REVENUE	12,275	13,567	(1,292)	90%	224,348	135,667	88,681	165%	162,800	(61,548)
720		INVESTMENT INCOME - RESTRICTED	15	8	6	176%	101	83	17	121%	100	(1)
700	TOTAL	REVENUES	57,135	56,604	531	101%	671,982	566,041	105,941	<u>119%</u>	679,249	7,267
OPF	RATING	G EXPENDITURES										
		ISTRATIVE										
			9,337	11,629	(2,292)	80%	94,123	116,289	(22,166)	81%	139,547	45,424
	4182		2,783	3,706	(922)	75%	28,541	37,058	(8,517)	77%	44,470	15,929
312		AUDITING FEES	2,700	292	(292)	0%	2,665	2,917	(252)	91%	3,500	835
		MANAGEMENT FEES	3,189	2,594	594	123%	30,554	25,943	4,611	118%	31,132	578
		BOOKKEEPING FEES	-	-	-	-	-	-	-,0	-		-
		ADVERTISING & MARKETING	_	-	_	-	-	-	-	_	-	_
		OFFICE EXPENSE	-	-	-	-	-	-	-	-	-	-
		LEGAL EXPENSE	-	-	-	-	-	-	-	-	-	-
		TRAVEL	-	-	-	-	-	-	-	-	-	-
916	4190	OTHER	8,142	6,796	1,347	<u>120</u> %	54,307	67,958	(13,652)	<u>80</u> %	81,550	27,243
	TOTAL	. ADMINISTRATIVE	23,451	25,017	(1,565)	<u>94%</u>	210,190	250,166	(39,975)	<u>84%</u>	300,199	90,009
	TENAN	IT SERVICES										
921	4210	SALARIES	-	-	-	-	-	-	-	-	-	-
923	4222		-	-	-	-	-	-	-	-	-	-
924	4230	OTHER		500	(500)	<u>0</u> %	<u> </u>	5,000	(5,000)	<u>0</u> %	6,000	6,000
	TOTAL	TENANT SERVICES		500	(500)	<u>0%</u>		5,000	(5,000)	<u>0%</u>	6,000	6,000
	UTILITI											
931		WATER	1,253	681	572	184%	5,885	6,810	(925)	86%	8,172	2,287
932	4320		1,484	637	847	233%	8,243	6,372	1,872	129%	7,646	(597)
933	4330		-	14	(14)	0%	55	140	(85)	39%	168	113
938		SEWER AND OTHER	2,097	971	1,126	<u>216</u> %	9,892	9,707	186	<u>102</u> %	11,648	1,756
	TOTAL	UTILITIES	4,834	2,303	2,531	<u>210%</u>	<u> 24,076</u>	23,028	1,047	<u>105%</u>	<u> 27,634</u>	3,558

APHA CONSOLIDATED

LINE	ACCT		CURRENT MONTH	CURRENT MONTH		% OF MTD	YEAR TO DATE	YEAR TO DATE		% OF YTD	ANNUAL	BUDGET BALANCE
<u>ITEM</u>	<u>#</u>	DESCRIPTION	Oct-19	BUDGET	DIFF	BUDGET	<u>ACTUAL</u>	BUDGET	DIFF	BUDGET	BUDGET	REMAINING
044		ARY MAINT & OPERATIONS	7.000	0.405	4.000	4470/	00.474	04.040	7 000	4400/	74.040	4.740
941		LABOR	7,223	6,185	1,038 33	117% 101%	69,471	61,849	7,622	112% 99%	74,219 27.545	4,748
945 943			2,328 2,611	2,295 1,597		101%	22,643 26,735	22,954 15,965	(312) 10,770	99% 167%	27,545 19,158	4,902
943	4420	CONTRACT COSTS	2,011	1,597	1,014	104%	20,735	15,965	10,770	107%	19,158	(7,577)
943		GARBAGE & TRASH	1,284	607	677	211%	6,263	6,073	191	103%	7,287	1,024
943		COOLING / AIR CONDITIONING	950	200	750	475%	2,710	2,000	710	136%	2,400	(310)
		ELEVATOR MAINTENANCE	330	200	750	47370	2,710	2,000	710	13070	2,400	(310)
		LANDSCAPE & GROUNDS	495	458	37	108%	4,950	4,583	367	108%	5,500	550
		UNIT TURNAROUNDS	-	-	-	-	-,000	-,000	-	-	-	-
		ELECTRICAL	_	-	_	-	_	-	-	-	_	-
		PLUMBING	_	83	(83)	0%	700	833	(133)	84%	1,000	300
		EXTERMINATION	-	125	(125)	0%	2,941	1,250	1,691	235%	1,500	(1,441)
		JANITORIAL	-	-	-	-	-	-	-	-	-	-
		ROUTINE MAINTENANCE	-	1,675	(1,675)	0%	1,700	16,750	(15,050)	10%	20,100	18,400
943	4430	OTHER MISCELLANEOUS CONTRACT COSTS	321		321		31,925		31,925	<u>-</u>		(31,925)
		ORDINARY MAINT & OPER	15,213	13,226	1,987	<u>115%</u>	170,038	132,258	37,780	<u>129%</u>	158,709	(11,329)
		ECTIVE SERVICES										
	4480	PROTECTIVE SERVICES CONTRACT COSTS	-	-	-	-	-	-	-	-	-	-
		PROTECTIVE SERVICES OTHER								<u>-</u>		
	TOTAL	PROTECTIVE SERVICES		<u> </u>		=				<u>.</u>	<u>-</u>	
	INSUR	ANCE										
961	4510	INSURANCE	2,125	2,337	(212)	<u>91</u> %	16,557	23,372	(6,815)	<u>71</u> %	28,046	11,489
969	TOTAL	INSURANCE EXPENSES	2,125	2,337	(212)	<u>91%</u>	16,557	23,372	(6,815)	<u>71%</u>	28,046	11,489
	GENER	RAL EXPENSES										
962	4590	OTHER GENERAL EXPENSES	4,946	1,292	3,654	383%	18,857	12,917	5,941	146%	15,500	(3,357)
		COMPENSATED ABSENCES	-	· -	-	-	· -	-	-	-	· -	-
		PAYMENTS IN LIEU OF TAXES	-	-	-	-	-	-	-	-	-	-
		BAD DEBTS	(167)	290	(457)	-57%	5,240	2,903	2,338	181%	3,483	(1,757)
		INTEREST EXPENSE	2,873	2,904	(30)	<u>99</u> %	29,124	29,037	87	<u>100</u> %	34,844	5,720
	TOTAL	GENERAL EXPENSES	7,653	4,486	3,167	<u>171%</u>	53,221	44,856	8,365	<u>119%</u>	53,827	606
969	TOTAL	OPERATING EXPENDITURES	53,276	47,868	5,408	<u>111%</u>	474,082	478,679	(4,597)	<u>99%</u>	<u>574,415</u>	100,333
970	CASH	FLOW FROM OPERATIONS	3,860	8,736	(4,877)	<u>44%</u>	197,900	87,362	110,539	<u>227%</u>	104,834	(93,066)
	OTHER	R FINANCIAL ITEMS-SOURCES & (USES)										
		OPERATING TRANSFERS IN	-	-	-	-	-	-	-	-	-	-
		OPERATING TRANSFERS OUT	-	-	-	-	-	-	-	-	-	-
		INTER-AMP EXCESS TRANSFER IN	-	-	-	-	-	-	-	-	-	-
		INTER AMP EXCESS TRANSFER OUT	-	-	-	-	-	-	-	-	-	-
		TRANSFERS FROM PROGRAM TO AMP	-	-	-	-	-	-	-	-	-	-
		GROUND LEASE	-	-	-	-	-	-	-	-	-	-
071	4610	HUD GRANTS - CAPITAL CONTRIBUTIONS	-	-	-	-	-	-	-	-	-	-
971	4610		-	-	-	-	-	-	-	-	-	-
072	1715	DEPRECIATION HOUSING ASSISTANCE PAYMENTS	-	-	-	-	-	-	-	-	-	-
913	4/13	OTHER ITEMS	_	-	-	-	-	-	-	-	-	-
	TOTAL	OTHER EXPENSES										
000		EXPENDITURES	53,276	47,868	5,408	<u>-</u> 111%	474,082	478,679	(4,597)	<u>-</u> 99%	574,415	100,333
900			33,210	41,000	5,400	111/0	4/4,002	410,013	(4,537)	<u>33 /0</u>	3/4,413	100,333
		ECIATION ADD BACK				<u> </u>				= :		-
	NET C	ASH FLOW	3,860	8,736	(4,877)	<u>44%</u>	197,900	<u>87,362</u>	110,539	<u>227%</u>	104,834	(93,066)

APHA CONSOLIDATED ACCOUNT DETAIL

LINE ACCT ITEM # DESCRIPTION INCOME	CURRENT MONTH Oct-19	CURRENT MONTH BUDGET	<u>DIFF</u>	% OF MTD <u>BUDGET</u>	YEAR TO DATE ACTUAL	YEAR TO DATE BUDGET	<u>DIFF</u>	% OF YTD <u>BUDGET</u>	ANNUAL BUDGET	BUDGET BALANCE REMAINING
HUD PHA GRANTS										
3401 CAPITAL FUND REVENUE - SOFT COSTS	_	-	-	-	-	_	-	-	-	_
3401.1 CFP CAPITAL EXPENDITURES	-	-	-	-	-	-	-	-	-	-
3410 SECTION 8 HAP INCOME	31,622	31,932	(310)	99%	304,317	319,320	(15,003)	95%	383,184	78,867
3410.1 ADMINISTRATIVE FEES EARNED	-	-	-	-	-	-	-	-	-	-
3410.2 PORT IN ADMINISTRATIVE FEES EARNEI) <u> </u>									
TOTAL HUD PHA GRANTS	<u>31,622</u>	<u>31,932</u>	(310)	<u>99%</u>	<u>304,317</u>	<u>319,320</u>	<u>(15,003)</u>	<u>95%</u>	<u>383,184</u>	<u>78,867</u>
EXPENSES										
ADMINISTRATIVE OFFICE EXPENSES										
4130 LEGAL	-	458	(458)	0%	2,336	4,583	(2,247)	51%	5,500	3,164
4140 STAFF TRAINING	-	250	(250)	0%	1,840	2,500	(660)	74%	3,000	1,160
4150 TRAVEL	-	417	(417)	0%	1,922	4,167	(2,245)	46%	5,000	3,078
4170 ACCOUNTING	779	558	221	140%	5,665	5,583	81	101%	6,700	1,035
4190 SUNDRY	5,589	2,125	3,464	263%	27,022	21,250	5,772	127%	25,500	(1,522)
4190.2 TELEPHONE/COMMUNICATIONS	968	1,250	(282)	77%	9,503	12,500	(2,997)	76%	15,000	5,497
4190.3 POSTAGE	-	333	(333)	0%	2,067	3,333	(1,266)	62%	4,000	1,933
4190 OFFICE SUPPLIES	-	521	(521)	0%	-	5,208	(5,208)		6,250	6,250
4190 CONTRACT COST-COPIER/SECURITY	71	133	(62)	53%	1,074	1,333	(259)	81%	1,600	526
4190 EVICTION COST		83	(83)	0%	90	833	(743)	11%	1,000	910
4190.9 CONTRACT COST - ADMIN	736	667	69	<u>110</u> %	2,788	6,667	(3,879)	<u>42</u> %	8,000	5,212
TOTAL ADMINISTRATIVE	<u>8,142</u>	<u>6,796</u>	<u>1,347</u>	<u>120%</u>	<u>54,307</u>	<u>67,958</u>	<u>(13,652)</u>	<u>80%</u>	<u>81,550</u>	27,243
TOTAL GENERAL EXPENSES										
4590 OTHER GENERAL EXPENSE	4,946	1,292	3,654	383%	18,857	12,917	5,941	146%	15,500	(3,357)
4590 FSS CONTRIBUTIONS	-	-	-	-	-	_	-	-	-	
4590.5 ASSET MANAGEMENT FEE	-	-	-	-	-	-	-	-	-	-
4590.6 OTHER FEES										
TOTAL OTHER GENERAL EXPENSES	<u>4,946</u>	<u>1,292</u>	<u>3,654</u>	<u>383%</u>	<u> 18,857</u>	<u>12,917</u>	<u>5,941</u>	<u>146%</u>	<u>15,500</u>	(3,357)



COCC - STATEMENT OF NET POSITION

ASSET	r <u>s</u>		LIABILI	TIES_	
<u>-</u>	Current Assets:			Current Liabilities:	
	<u>Cash</u>		311	Bank Overdraft	-
111	Unrestricted	164,659	312	Accounts Payable <= 90 Days	2,398
115	Cash - Restricted for Payment of Current Liabilities	-	313	Accounts payable >90 Days Past Due	-
112	Cash - Restricted Mod and Development	-	321	Accrued Wage/Payroll Taxes Payable	1,155
113	Cash - Other restricted	-	322	Accrued Compensated Absences - Current Portion	9,809
114	Cash - Tenant Security Deposits	-	324	Accrued Contingency Liability	-
100	Total Cash	164,659	325	Accrued Interest Payable	-
	Receivables		331	Accounts Payable - HUD PHA Programs	-
121	Accounts Receivable - PHA Projects	-	332	Accounts Payable - PHA Projects	-
122	Accounts Receivable - HUD Other Projects	-	333	Accounts Payable - Other Government	-
124	Accounts Receivable - Other Government	13,813	341	Tenant Security Deposits	-
125	Accounts Receivable - Miscellaneous	-	342	Unearned Revenue	-
126	Accounts Receivable - Tenants Dwelling Rents	-	343	Current Portion of Long-term Debt - Capital Projects	-
126.1	Allowance for Doubtful Accounts - Dwelling Rents	-	344	Current Portion of Long-term Debt - Operating Borrowings	-
126.2	Allowance for Doubtful Accounts - Other	-	348	Loan Liability - Current	-
127	Notes and Mortgages Receivable - Current	-	345	Other Current Liabilities	-
128	Fraud Recovery	-	346	Accrued Liabilities - Other	-
128.1	Allowance for Doubtful Accounts - Fraud	-	347	Interprogram Due To	-
129	Accrued Interest Receivable	-	310	Total Current Liabilities	13,362
120	Total Receivables - Net of Allowances for doubtful accts	13,813		Non-current Liabilities:	
			351	Long-term Debt, Net of Current - Capital Projects	-
131	Investments - Unrestricted	-	352	Net Pension Liability & OPEB	-
135	Investments - Restricted for Payments of Current Liabilities	-	354	Accrued Compensated Absences - Non Current	-
132	Investments - Restricted	-	355	Loan Liability - Non Current	-
142	Prepaid Expenses and Other Assets	4,477	353	Noncurrent Liabilities - Other	-
4.40	to contact of		250	Total Noncurrent Liabilities	
143	Inventories	-	350	Total Noticulterit Liabilities	-
143 143.1	Allowance for Obsolete Inventory	-	300	Total Noncurrent Liabilities Total Liabilities	13,362
		- - 3,189	300		13,362
143.1	Allowance for Obsolete Inventory		300	Total Liabilities	13,362
143.1 144	Allowance for Obsolete Inventory Interprogram Due From	3,189	300 DEFERE	Total Liabilities RED INFLOWS OF RESOURCES Deferred Inflows of Resources - Pension Related Items	13,362
143.1 144 145	Allowance for Obsolete Inventory Interprogram Due From Assets Held for Sale	3,189	300 DEFERF 400	Total Liabilities RED INFLOWS OF RESOURCES Deferred Inflows of Resources - Pension Related Items	13,362
143.1 144 145	Allowance for Obsolete Inventory Interprogram Due From Assets Held for Sale Amounts To Be Provided	3,189 - -	300 <u>DEFERF</u> 400 <u>EQUITY</u>	Total Liabilities RED INFLOWS OF RESOURCES Deferred Inflows of Resources - Pension Related Items :	13,362
143.1 144 145 146	Allowance for Obsolete Inventory Interprogram Due From Assets Held for Sale Amounts To Be Provided Total Other Current Assets	3,189 - - - - 7,665	300 <u>DEFERF</u> 400 <u>EQUITY</u>	Total Liabilities RED INFLOWS OF RESOURCES Deferred Inflows of Resources - Pension Related Items : Investment in General Fixed Assets	13,362
143.1 144 145 146	Allowance for Obsolete Inventory Interprogram Due From Assets Held for Sale Amounts To Be Provided Total Other Current Assets Total Current Assets	3,189 - - - - 7,665	300 <u>DEFERF</u> 400 <u>EQUITY</u> 501	Total Liabilities RED INFLOWS OF RESOURCES Deferred Inflows of Resources - Pension Related Items : Investment in General Fixed Assets Contributed Capital	13,362 - - -
143.1 144 145 146	Allowance for Obsolete Inventory Interprogram Due From Assets Held for Sale Amounts To Be Provided Total Other Current Assets Total Current Assets Non-current Assets:	3,189 - - - - 7,665	300 <u>DEFERE</u> 400 <u>EQUITY</u> 501 502	Total Liabilities RED INFLOWS OF RESOURCES Deferred Inflows of Resources - Pension Related Items : Investment in General Fixed Assets Contributed Capital Project Notes (HUD)	- 13,362 - - - -
143.1 144 145 146 150	Allowance for Obsolete Inventory Interprogram Due From Assets Held for Sale Amounts To Be Provided Total Other Current Assets Total Current Assets Non-current Assets: Fixed Assets	3,189 - - - - - - - - - - - - - - - - - - -	300 DEFERE 400 EQUITY 501 502 503	Total Liabilities RED INFLOWS OF RESOURCES Deferred Inflows of Resources - Pension Related Items : Investment in General Fixed Assets Contributed Capital Project Notes (HUD) Long-term Debt - HUD Guaranteed	- 13,362
143.1 144 145 146 150	Allowance for Obsolete Inventory Interprogram Due From Assets Held for Sale Amounts To Be Provided Total Other Current Assets Total Current Assets Non-current Assets: Fixed Assets Land	3,189 - - - - - - - - - - - - - - - - - - -	300 DEFERE 400 EQUITY 501 502 503 504	Total Liabilities RED INFLOWS OF RESOURCES Deferred Inflows of Resources - Pension Related Items : Investment in General Fixed Assets Contributed Capital Project Notes (HUD) Long-term Debt - HUD Guaranteed Net HUD PHA Contributions	- 13,362 - - - - -
143.1 144 145 146 150 161 168	Allowance for Obsolete Inventory Interprogram Due From Assets Held for Sale Amounts To Be Provided Total Other Current Assets Total Current Assets Fixed Assets Land Infrastructure	3,189	300 DEFERS 400 EQUITY 501 502 503 504 505	Total Liabilities RED INFLOWS OF RESOURCES Deferred Inflows of Resources - Pension Related Items Investment in General Fixed Assets Contributed Capital Project Notes (HUD) Long-term Debt - HUD Guaranteed Net HUD PHA Contributions Other HUD Contributions	- 13,362
143.1 144 145 146 150 161 168 162	Allowance for Obsolete Inventory Interprogram Due From Assets Held for Sale Amounts To Be Provided Total Other Current Assets Total Current Assets Non-current Assets: Fixed Assets Land Infrastructure Buildings	3,189	300 DEFERE 400 EQUITY 501 502 503 504 505 507	Total Liabilities RED INFLOWS OF RESOURCES Deferred Inflows of Resources - Pension Related Items Investment in General Fixed Assets Contributed Capital Project Notes (HUD) Long-term Debt - HUD Guaranteed Net HUD PHA Contributions Other HUD Contributions Other Contributions	13,362
143.1 144 145 146 150 161 168 162 163	Allowance for Obsolete Inventory Interprogram Due From Assets Held for Sale Amounts To Be Provided Total Other Current Assets Total Current Assets Non-current Assets: Fixed Assets Land Infrastructure Buildings Furniture, Equipment & Machinery- Dwellings	3,189 7,665 - 186,138 500,000 2,758 43,659	300 DEFERE 400 EQUITY 501 502 503 504 505 507	Total Liabilities RED INFLOWS OF RESOURCES Deferred Inflows of Resources - Pension Related Items Investment in General Fixed Assets Contributed Capital Project Notes (HUD) Long-term Debt - HUD Guaranteed Net HUD PHA Contributions Other HUD Contributions Other Contributions	- 13,362
143.1 144 145 146 150 161 168 162 163 164	Allowance for Obsolete Inventory Interprogram Due From Assets Held for Sale Amounts To Be Provided Total Other Current Assets Total Current Assets Non-current Assets: Fixed Assets Land Infrastructure Buildings Furniture, Equipment & Machinery- Dwellings Furniture, Equipment & Machinery - Administration	3,189 7,665 - 186,138 500,000 2,758 43,659	300 DEFERE 400 EQUITY 501 502 503 504 505 507 508	Total Liabilities RED INFLOWS OF RESOURCES Deferred Inflows of Resources - Pension Related Items : Investment in General Fixed Assets Contributed Capital Project Notes (HUD) Long-term Debt - HUD Guaranteed Net HUD PHA Contributions Other HUD Contributions Other Contributions Total Contributed Capital	- - - - - - - - -
143.1 144 145 146 150 161 168 162 163 164 165	Allowance for Obsolete Inventory Interprogram Due From Assets Held for Sale Amounts To Be Provided Total Other Current Assets Total Current Assets Non-current Assets: Fixed Assets Land Infrastructure Buildings Furniture, Equipment & Machinery- Dwellings Furniture, Equipment & Machinery - Administration Leasehold Improvements	3,189 7,665 - 186,138 500,000 2,758 43,659 - 176,236	300 DEFERE 400 EQUITY 501 502 503 504 505 507 508	Total Liabilities RED INFLOWS OF RESOURCES Deferred Inflows of Resources - Pension Related Items : Investment in General Fixed Assets Contributed Capital Project Notes (HUD) Long-term Debt - HUD Guaranteed Net HUD PHA Contributions Other HUD Contributions Other Contributions Total Contributed Capital	- - - - - - - - -
143.1 144 145 146 150 161 168 162 163 164 165 166	Allowance for Obsolete Inventory Interprogram Due From Assets Held for Sale Amounts To Be Provided Total Other Current Assets Total Current Assets Non-current Assets: Fixed Assets Land Infrastructure Buildings Furniture, Equipment & Machinery- Dwellings Furniture, Equipment & Machinery - Administration Leasehold Improvements Accumulated Depreciation	3,189 7,665 - 186,138 500,000 2,758 43,659 - 176,236	300 DEFERE 400 EQUITY 501 502 503 504 505 507 508	Total Liabilities RED INFLOWS OF RESOURCES Deferred Inflows of Resources - Pension Related Items : Investment in General Fixed Assets Contributed Capital Project Notes (HUD) Long-term Debt - HUD Guaranteed Net HUD PHA Contributions Other HUD Contributions Other Contributions Total Contributed Capital Net Investment in Capital Assets	- - - - - - - - -
143.1 144 145 146 150 161 168 162 163 164 165 166 167	Allowance for Obsolete Inventory Interprogram Due From Assets Held for Sale Amounts To Be Provided Total Other Current Assets Total Current Assets Non-current Assets: Fixed Assets Land Infrastructure Buildings Furniture, Equipment & Machinery- Dwellings Furniture, Equipment & Machinery - Administration Leasehold Improvements Accumulated Depreciation Construction in Progress	3,189	300 DEFERE 400 EQUITY 501 502 503 504 505 507 508 508.1	Total Liabilities RED INFLOWS OF RESOURCES Deferred Inflows of Resources - Pension Related Items Timestment in General Fixed Assets Contributed Capital Project Notes (HUD) Long-term Debt - HUD Guaranteed Net HUD PHA Contributions Other HUD Contributions Other Contributions Total Contributed Capital Net Investment in Capital Assets Reserved Fund Balance:	- - - - - - - - -
143.1 144 145 146 150 161 168 162 163 164 165 166 167 160	Allowance for Obsolete Inventory Interprogram Due From Assets Held for Sale Amounts To Be Provided Total Other Current Assets Total Current Assets Non-current Assets: Fixed Assets Land Infrastructure Buildings Furniture, Equipment & Machinery- Dwellings Furniture, Equipment & Machinery - Administration Leasehold Improvements Accumulated Depreciation Construction in Progress Total Fixed Assets - Net of Accumulated Depreciation	3,189	300 DEFERE 400 EQUITY 501 502 503 504 505 507 508 508.1	Total Liabilities RED INFLOWS OF RESOURCES Deferred Inflows of Resources - Pension Related Items Timestment in General Fixed Assets Contributed Capital Project Notes (HUD) Long-term Debt - HUD Guaranteed Net HUD PHA Contributions Other HUD Contributions Other Contributions Total Contributed Capital Net Investment in Capital Assets Reserved Fund Balance: Fund Balance Reserved for Encumbrances/	- - - - - - - - -
143.1 144 145 146 150 161 168 162 163 164 165 166 167 160 171	Allowance for Obsolete Inventory Interprogram Due From Assets Held for Sale Amounts To Be Provided Total Other Current Assets Total Current Assets Non-current Assets: Fixed Assets Land Infrastructure Buildings Furniture, Equipment & Machinery- Dwellings Furniture, Equipment & Machinery - Administration Leasehold Improvements Accumulated Depreciation Construction in Progress Total Fixed Assets - Net of Accumulated Depreciation Notes, Loans, Mortgages Receivable - Non Current	3,189	300 DEFERE 400 EQUITY 501 502 503 504 505 507 508 508.1	Total Liabilities RED INFLOWS OF RESOURCES Deferred Inflows of Resources - Pension Related Items Investment in General Fixed Assets Contributed Capital Project Notes (HUD) Long-term Debt - HUD Guaranteed Net HUD PHA Contributions Other HUD Contributions Other Contributions Total Contributed Capital Net Investment in Capital Assets Reserved Fund Balance: Fund Balance Reserved for Encumbrances/ Designated Fund Balance	- - - - - - - - -
143.1 144 145 146 150 161 168 162 163 164 165 166 167 160 171 172	Allowance for Obsolete Inventory Interprogram Due From Assets Held for Sale Amounts To Be Provided Total Other Current Assets Total Current Assets Non-current Assets: Fixed Assets Land Infrastructure Buildings Furniture, Equipment & Machinery- Dwellings Furniture, Equipment & Machinery - Administration Leasehold Improvements Accumulated Depreciation Construction in Progress Total Fixed Assets - Net of Accumulated Depreciation Notes, Loans, Mortgages Receivable - Non Current Notes, Loans, Mortgages Receivable - Non Current - Past Due	3,189	300 DEFERE 400 EQUITY 501 502 503 504 505 507 508 508.1	Total Liabilities RED INFLOWS OF RESOURCES Deferred Inflows of Resources - Pension Related Items Timestment in General Fixed Assets Contributed Capital Project Notes (HUD) Long-term Debt - HUD Guaranteed Net HUD PHA Contributions Other HUD Contributions Other Contributions Total Contributed Capital Net Investment in Capital Assets Reserved Fund Balance: Fund Balance Reserved for Encumbrances/ Designated Fund Balance Fund Balance Reserved for Capital Activities	- - - - - - - - -
143.1 144 145 146 150 161 168 162 163 164 165 166 167 160 171 172 173	Allowance for Obsolete Inventory Interprogram Due From Assets Held for Sale Amounts To Be Provided Total Other Current Assets Total Current Assets Non-current Assets: Fixed Assets Land Infrastructure Buildings Furniture, Equipment & Machinery- Dwellings Furniture, Equipment & Machinery - Administration Leasehold Improvements Accumulated Depreciation Construction in Progress Total Fixed Assets - Net of Accumulated Depreciation Notes, Loans, Mortgages Receivable - Non Current Notes, Loans, Mortgages Receivable - Non Current - Past Due Grants Receivable - Non Current	3,189	300 DEFERE 400 EQUITY 501 502 503 504 505 507 508 508.1	Total Liabilities RED INFLOWS OF RESOURCES Deferred Inflows of Resources - Pension Related Items Timestment in General Fixed Assets Contributed Capital Project Notes (HUD) Long-term Debt - HUD Guaranteed Net HUD PHA Contributions Other HUD Contributions Other Contributions Total Contributed Capital Net Investment in Capital Assets Reserved Fund Balance: Fund Balance Reserved for Encumbrances/ Designated Fund Balance Fund Balance Reserved for Capital Activities	- - - - - - - - -
143.1 144 145 146 150 161 168 162 163 164 165 166 167 160 171 172 173 174	Allowance for Obsolete Inventory Interprogram Due From Assets Held for Sale Amounts To Be Provided Total Other Current Assets Total Current Assets Non-current Assets: Fixed Assets Land Infrastructure Buildings Furniture, Equipment & Machinery- Dwellings Furniture, Equipment & Machinery - Administration Leasehold Improvements Accumulated Depreciation Construction in Progress Total Fixed Assets - Net of Accumulated Depreciation Notes, Loans, Mortgages Receivable - Non Current Notes, Loans, Mortgages Receivable - Non Current Notes, Loans, Mortgages Receivable - Non Current - Past Due Grants Receivable - Non Current Other Assets	3,189 7,665 - 186,138 500,000 - 2,758 - 43,659 - 176,236 - (95,200) - 627,453	300 DEFERE 400 EQUITY 501 502 503 504 505 507 508 508.1 509 510 511	Total Liabilities RED INFLOWS OF RESOURCES Deferred Inflows of Resources - Pension Related Items Investment in General Fixed Assets Contributed Capital Project Notes (HUD) Long-term Debt - HUD Guaranteed Net HUD PHA Contributions Other HUD Contributions Other Contributions Total Contributed Capital Net Investment in Capital Assets Reserved Fund Balance: Fund Balance Reserved for Encumbrances/ Designated Fund Balance Fund Balance Reserved for Capital Activities Total Reserved Fund Balance	- - - - - - - - -
143.1 144 145 146 150 161 168 162 163 164 165 166 167 160 171 172 173 174	Allowance for Obsolete Inventory Interprogram Due From Assets Held for Sale Amounts To Be Provided Total Other Current Assets Total Current Assets Non-current Assets: Fixed Assets Land Infrastructure Buildings Furniture, Equipment & Machinery- Dwellings Furniture, Equipment & Machinery - Administration Leasehold Improvements Accumulated Depreciation Construction in Progress Total Fixed Assets - Net of Accumulated Depreciation Notes, Loans, Mortgages Receivable - Non Current Notes, Loans, Mortgages Receivable - Non Current - Past Due Grants Receivable - Non Current Other Assets Investments in Joint Ventures	3,189	300 DEFERE 400 EQUITY 501 502 503 504 505 507 508 508.1 509 510 511.1	Total Liabilities RED INFLOWS OF RESOURCES Deferred Inflows of Resources - Pension Related Items Important in General Fixed Assets Contributed Capital Project Notes (HUD) Long-term Debt - HUD Guaranteed Net HUD PHA Contributions Other HUD Contributions Other Contributions Total Contributed Capital Net Investment in Capital Assets Reserved Fund Balance: Fund Balance Reserved for Encumbrances/ Designated Fund Balance Fund Balance Reserved for Capital Activities Total Reserved Fund Balance Restricted Net Position	- - - - - - - - -
143.1 144 145 146 150 161 168 162 163 164 165 166 167 160 171 172 173 174	Allowance for Obsolete Inventory Interprogram Due From Assets Held for Sale Amounts To Be Provided Total Other Current Assets Total Current Assets Non-current Assets: Fixed Assets Land Infrastructure Buildings Furniture, Equipment & Machinery- Dwellings Furniture, Equipment & Machinery - Administration Leasehold Improvements Accumulated Depreciation Construction in Progress Total Fixed Assets - Net of Accumulated Depreciation Notes, Loans, Mortgages Receivable - Non Current Notes, Loans, Mortgages Receivable - Non Current - Past Due Grants Receivable - Non Current Other Assets Investments in Joint Ventures Total Non-Current Assets	3,189	300 DEFERE 400 EQUITY 501 502 503 504 505 507 508 508.1 509 510 511.1 512	Total Liabilities RED INFLOWS OF RESOURCES Deferred Inflows of Resources - Pension Related Items Timestment in General Fixed Assets Contributed Capital Project Notes (HUD) Long-term Debt - HUD Guaranteed Net HUD PHA Contributions Other HUD Contributions Other Contributions Total Contributed Capital Net Investment in Capital Assets Reserved Fund Balance: Fund Balance Reserved for Encumbrances/ Designated Fund Balance Fund Balance Reserved Fund Balance Fund Balance Reserved Fund Balance Restricted Net Position Undesignated Fund Balance/Retained Earnings	627,453
143.1 144 145 146 150 161 168 162 163 164 165 166 167 160 171 172 173 174 176	Allowance for Obsolete Inventory Interprogram Due From Assets Held for Sale Amounts To Be Provided Total Other Current Assets Total Current Assets Non-current Assets: Fixed Assets Land Infrastructure Buildings Furniture, Equipment & Machinery- Dwellings Furniture, Equipment & Machinery - Administration Leasehold Improvements Accumulated Depreciation Construction in Progress Total Fixed Assets - Net of Accumulated Depreciation Notes, Loans, Mortgages Receivable - Non Current Notes, Loans, Mortgages Receivable - Non Current - Past Due Grants Receivable - Non Current Other Assets Investments in Joint Ventures Total Non-Current Assets Total Assets	3,189 7,665 - 186,138 500,000 - 2,758 43,659 - 176,236 - (95,200) 627,453	300 DEFERE 400 EQUITY 501 502 503 504 505 507 508 508.1 509 510 511.1 512 512.1	Total Liabilities RED INFLOWS OF RESOURCES Deferred Inflows of Resources - Pension Related Items Timestment in General Fixed Assets Contributed Capital Project Notes (HUD) Long-term Debt - HUD Guaranteed Net HUD PHA Contributions Other HUD Contributions Other Contributions Total Contributed Capital Net Investment in Capital Assets Reserved Fund Balance: Fund Balance Reserved for Encumbrances/ Designated Fund Balance Fund Balance Reserved Fund Balance Fund Balance Reserved Fund Balance Restricted Net Position Undesignated Fund Balance/Retained Earnings Unrestricted Net Position	627,453

12/4/2019 10:07 AM

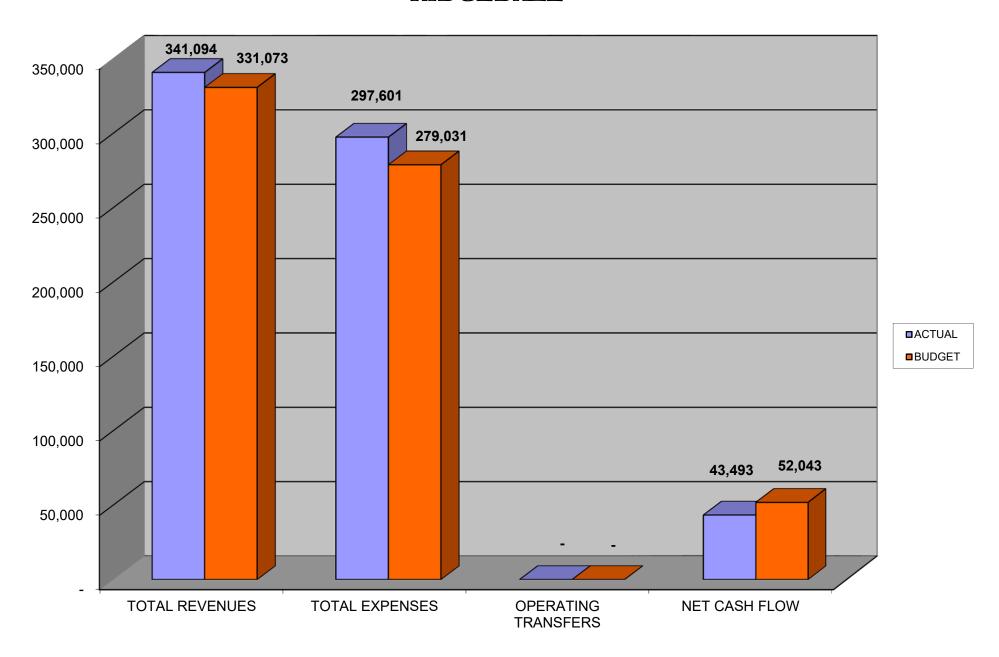
ITEM	ACCT <u>#</u>	DESCRIPTION	CURRENT MONTH Oct-19	CURRENT MONTH BUDGET	<u>DIFF</u>	% OF MTD <u>BUDGET</u>	YEAR TO DATE <u>ACTUAL</u>	YEAR TO DATE BUDGET	<u>DIFF</u>	% OF YTD <u>BUDGET</u>	ANNUAL BUDGET	BUDGET BALANCE REMAINING
REVE	_	TING 1100115										
		ITING INCOME GROSS POTENTIAL RENT										
703		LESS: VACANCY LOSS	-	-	-	-	-	-	-	-	-	-
704	3422											
	0440	NET TENANT REVENUE				<u>0%</u>				<u>0%</u>		
		TENANT REVENUE - OTHER	-	-	-	-	-	-	-	-	-	-
	3120 3690	TENANT REVENUE - EXCESS UTILITY TENANT REVENUE - MAINTENANCE	-	-	-	-	-	-	-	-	-	-
700						<u>-</u>		 -	-			
703	3431	NET OPERATING REVENUE						 -	-			
706		HUD PHA OPERATING GRANT CFP / S8	-	-	-	-	-	-	-	-	-	-
708		OTHER GOVERNMENT GRANTS	-	-	-	-	-	-	-	-	-	-
711		INVESTMENT INCOME - UNRESTRICTED MANAGEMENT FEE INCOME	10.015	10.022	793	108%	107 100	100 219	6.070	- 107%	120.261	12.072
		BOOKKEEPING FEE INCOME	10,815	10,022	193	100%	107,188	100,218	6,970	10770	120,261	13,073
		ASSET MANAGEMENT FEE INCOME	_	-	-	_	_	_	-	-	-	_
714		FRAUD RECOVERY	_	_	_	_	_	_	_	_	_	_
715		OTHER REVENUE	12,275	13,475	(1,200)	91%	223,700	134,750	88,950	166%	161,700	(62,000)
720		INVESTMENT INCOME - RESTRICTED		-	(1,200)	-	-	-	-	-	-	(02,000)
700	ΤΩΤΔΙ	REVENUES	23,090	23,497	(407)	98%	330,888	234,968	95,921	141%	281,961	(48,927)
		S EXPENDITURES		20,101	\-10.7	<u>55 75</u>		20 1,000	00,021	11170	201,001	(10,021)
		ISTRATIVE										
		ADMINISTRATIVE SALARIES	6,960	9,237	(2,277)	75%	72,995	92,373	(19,378)	79%	110,848	37,853
		EBC - ADMIN	1,926	2,442	(516)	79%	19,393	24,419	(5,026)	79%	29,303	9,910
0.12		AUDITING FEES	1,020	167	(167)	0%	-	1,667	(1,667)	0%	2,000	2,000
		MANAGEMENT FEES	_	-	()	-	_	-,00.	(.,00.)	-	_,000	_,000
		BOOKKEEPING FEES	_	_	_	_	_	_	_	_	_	_
		ADVERTISING & MARKETING	-	-	-	-	_	-	-	-	-	_
		OFFICE EXPENSE	-	-	-	-	-	-	-	-	-	-
		LEGAL EXPENSE	-	-	-	-	-	-	-	-	-	-
		TRAVEL	-	-	-	-	-	-	-	-	-	-
916	4190	OTHER	6,816	5,967	849	<u>114</u> %	48,206	59,667	(11,461)	<u>81</u> %	71,600	23,394
	TOTAL	ADMINISTRATIVE	15,702	17,813	(2,111)	88%	140,594	178,126	(37,532)	<u>79%</u>	213,751	73,157
	TENAN	T SERVICES			-							
921	4210	SALARIES	-	-	-	-	-	-	-	-	-	-
923	4222	EBC - TNT SVCS	-	-	-	-	-	-	-	-	-	-
924	4230	OTHER								_		
	TOTAL	TENANT SERVICES				<u>-</u>				<u>-</u>		
	UTILITI	ES	<u></u>			_		<u></u>		_	<u></u>	
931	4310	WATER	-	8	(8)	0%	184	76	108	243%	91	(93)
932	4320	ELECTRICITY	1,008	343	665	294%	4,833	3,425	1,408	141%	4,110	(723)
933	4330	NATURAL GAS	-	14	(14)	0%	55	140	(85)	39%	168	113
938	4390	SEWER AND OTHER		14	(14)	<u>0</u> %	332	141	191	<u>235</u> %	169	(163)
	TOTAL	UTILITIES	1,008	<u>378</u>	630	<u>267%</u>	5,404	3,782	1,622	<u>143%</u>	4,538	(866)

LINE	ACCT		CURRENT MONTH	CURRENT MONTH		% OF MTD	YEAR TO DATE	YEAR TO DATE		% OF YTD	ANNUAL	BUDGET BALANCE
<u>ITEM</u>	# OPDIN	DESCRIPTION ARY MAINT & OPERATIONS	Oct-19	BUDGET	DIFF	BUDGET	ACTUAL	BUDGET	DIFF	BUDGET	BUDGET	REMAINING
941		LABOR	_	_	_	_	_	_	_	_	_	_
945		EMPLOYEE BENEFITS - MAINTENANCE	_	_	_	_	_	_	_	_	_	_
943		MATERIALS	1,237	_	1,237	_	9,960	_	9,960	_	_	(9,960)
010	1120	CONTRACT COSTS	1,201		1,201		0,000		0,000			(0,000)
943		GARBAGE & TRASH	_	_	_	_	411	_	411	_	_	(411)
0.0		COOLING / AIR CONDITIONING	_	_	_	_	-	_	-	_	_	-
		ELEVATOR MAINTENANCE	_	_	_	_	_	_	_	_	_	_
		LANDSCAPE & GROUNDS	_	_	_	_	_	_	_	_	_	_
		UNIT TURNAROUNDS	_	_	_	_	_	-	_	_	_	_
		ELECTRICAL	-	-	-	_	_	-	_	-	_	-
		PLUMBING	-	-	-	_	_	-	_	-	_	-
		EXTERMINATION	-	-	-	_	_	-	_	-	_	-
		JANITORIAL	-	-	-	-	-	-	-	-	-	-
		ROUTINE MAINTENANCE	-	-	-	-	1,700	-	1,700	-	-	(1,700)
943	4430	OTHER MISCELLANEOUS CONTRACT COSTS		<u>-</u>		<u>-</u>	<u>-</u>					
	TOTAL	ORDINARY MAINT & OPER	1,237		1,237	<u>-</u>	12,071		12,071	<u>-</u>		(12,071)
	PROTE	ECTIVE SERVICES										
	4480	PROTECTIVE SERVICES CONTRACT COSTS	-	-	-	-	-	-	-	-	-	-
		PROTECTIVE SERVICES OTHER		<u>-</u>		_						
		PROTECTIVE SERVICES				=				<u>-</u>		
	INSUR											
961	4510	INSURANCE	898	524	374	<u>171</u> %	5,040	5,241	(201)	<u>96</u> %	6,289	1,249
969	TOTAL	INSURANCE EXPENSES	<u>898</u>	524	374	<u>171%</u>	5,040	5,241	(201)	<u>96%</u>	6,289	1,249
	GENER	RAL EXPENSES										
962	4590	OTHER GENERAL EXPENSES	419	1,250	(831)	33%	13,372	12,500	872	107%	15,000	1,628
		COMPENSATED ABSENCES	-	-	-	-	-	-	-	-	-	-
		PAYMENTS IN LIEU OF TAXES	-	-	-	-	-	-	-	-	-	-
		BAD DEBTS	-	-	-	-	-	-	-	-	-	-
		INTEREST EXPENSE		<u>-</u>		-						
	TOTAL	GENERAL EXPENSES	419	1,250	(831)	<u>33</u> %	13,372	12,500	872	<u>107</u> %	15,000	1,628
969	TOTAL	OPERATING EXPENDITURES	19,263	19,965	(702)	<u>96%</u>	<u>176,481</u>	<u>199,648</u>	(23,168)	<u>88%</u>	239,578	63,097
970	CASH	FLOW FROM OPERATIONS	3,826	3,532	294	<u>108%</u>	<u>154,407</u>	35,319	119,088	<u>437%</u>	42,383	(112,024)
	OTHER	R FINANCIAL ITEMS-SOURCES & (USES)										
		OPERATING TRANSFERS IN	-	-	-	-	-	-	-	-	-	-
		OPERATING TRANSFERS OUT	-	-	-	-	-	-	-	-	-	-
		INTER-AMP EXCESS TRANSFER IN	-	-	-	-	-	-	-	-	-	-
		INTER AMP EXCESS TRANSFER OUT	-	-	-	-	-	-	-	-	-	-
		TRANSFERS FROM PROGRAM TO AMP	-	-	-	-	-	-	-	-	-	-
		GROUND LEASE	-	-	-	-	-	-	-	-	-	-
		HUD GRANTS - CAPITAL CONTRIBUTIONS	-	-	-	-	-	-	-	-	-	-
971	4610	EXTRAORDINARY MAINTENANCE	-	-	-	-	-	-	-	-	-	-
	4745	DEPRECIATION	-	-	-	-	-	-	-	-	-	-
973	4/15	HOUSING ASSISTANCE PAYMENTS	-	-	-	-	-	-	-	-	-	-
		OTHER ITEMS - TRANS TO RESERVES		<u> </u>		<u>-</u>	<u>-</u>					
	TOTAL	OTHER EXPENSES				<u>-</u>				=		
900	TOTAL	. EXPENDITURES	<u>19,263</u>	<u>19,965</u>	(702)	<u>96%</u>	<u>176,481</u>	<u>199,648</u>	(23,168)	<u>88%</u>	239,578	63,097
	DEPRE	CIATION ADD BACK	:	-		-				<u>-</u>		
	NET CA	ASH FLOW	3,826	3,532	294	<u>108%</u>	154,407	35,319	119,088	<u>437%</u>	42,383	(112,024)

12

LINE ACCT ITEM # DESCRIPTION INCOME	CURRENT MONTH Oct-19	CURRENT MONTH BUDGET	<u>DIFF</u>	% OF MTD <u>BUDGET</u>	YEAR TO DATE ACTUAL	YEAR TO DATE BUDGET	<u>DIFF</u>	% OF YTD BUDGET	ANNUAL BUDGET	BUDGET BALANCE REMAINING
HUD PHA GRANTS										
3401 CAPITAL FUND REVENUE - SOFT COSTS	-	-	-	-	-	-	-	-	-	-
3401.1 CFP CAPITAL EXPENDITURES	-	-	-	-	-	-	-	-	-	-
3410 SECTION 8 HAP INCOME	-	-	-	-	-	-	-	-	-	-
3410.1 ADMINISTRATIVE FEES EARNED	-	-	-	-	-	-	-	-	-	-
3410.2 PORT IN ADMINISTRATIVE FEES EARNED										
TOTAL HUD PHA GRANTS				<u>-</u>				<u>-</u>		
EXPENSES										
ADMINISTRATIVE OFFICE EXPENSES										
4130 LEGAL	-	417	417	0%	2,336	4,167	1,831	56%	5,000	2,664
4140 STAFF TRAINING	-	208	208	0%	1,840	2,083	243	88%	2,500	660
4150 TRAVEL	-	375	375	0%	1,922	3,750	1,828	51%	4,500	2,578
4170 ACCOUNTING	200	292	92	69%	2,074	2,917	843	71%	3,500	1,426
4190 SUNDRY	5,585	2,083	(3,502)	268%	26,821	20,833	(5,988)	129%	25,000	(1,821)
4190.2 TELEPHONE/COMMUNICATIONS	859	1,125	266	76%	8,412	11,250	2,838	75%	13,500	5,088
4190.3 POSTAGE	-	208	208	0%	2,067	2,083	16	99%	2,500	433
4190 OFFICE SUPPLIES	-	500	500	0%	-	5,000	5,000	0%	6,000	6,000
4190 CONTRACT COST-COPIER/SECURITY	71	133	62	53%	1,074	1,333	259	81%	1,600	526
4190 EVICTION COST	-	-	-	-	-	-	-	-	-	-
4190.9 CONTRACT COST - ADMIN	100	625	525	<u>16</u> %	1,660	6,250	4,590	<u>27</u> %	7,500	5,840
TOTAL ADMINISTRATIVE	<u>6,816</u>	<u>5,967</u>	(849)	<u>114%</u>	<u>48,206</u>	<u>59,667</u>	<u>11,461</u>	<u>81%</u>	<u>71,600</u>	23,394
TOTAL GENERAL EXPENSES										
4590 OTHER GENERAL EXPENSE	419	1,250	831	33%	13,372	12,500	(872)	107%	15,000	1,628
4590 FSS CONTRIBUTIONS	-	-	-	-	- ,	-	(- · _)	-	-	-
4590.5 ASSET MANAGEMENT FEE	_	-	_	_	-	-	_	_	_	_
4590.6 OTHER FEES	-	-	-	-	-	-	-	-	-	-
TOTAL OTHER GENERAL EXPENSES	419	1,250	831	33%	13,372	12,500	(872)	<u>107%</u>	15,000	1,628

RIDGEDALE



RIDGEDALE - STATEMENT OF NET POSITION

ASSE1	<u>'S</u>		LIABIL	LITIES_	
	Current Assets:			Current Liabilities:	
	Cash		311	Bank Overdraft	-
111	Unrestricted	15,362	312	Accounts Payable <= 90 Days	-
115	Cash - Restricted for Payment of Current Liabilities		313	Accounts payable >90 Days Past Due	-
112	Cash - Restricted Mod and Development	-	321	Accrued Wage/Payroll Taxes Payable	1,698
113	Cash - Other restricted	96,421	322	Accrued Compensated Absences - Current Portion	7.415
114	Cash - Tenant Security Deposits	6,391	324	Accrued Contingency Liability	-,
100	Total Cash	118,174	325	Accrued Interest Payable	_
100	Receivables	110,114	331	Accounts Payable - HUD PHA Programs	_
121	Accounts Receivable - PHA Projects		332	Accounts Payable - PHA Projects	-
122	Accounts Receivable - FTIA Projects Accounts Receivable - HUD Other Projects	-	333	Accounts Payable - Prid Projects Accounts Payable - Other Government	-
124	Accounts Receivable - Not Other Projects Accounts Receivable - Other Government	-	341	· · · · · · · · · · · · · · · · · · ·	6 201
		-		Tenant Security Deposits	6,391
125	Accounts Receivable - Miscellaneous		342	Unearned Revenue	447
126	Accounts Receivable - Tenants Dwelling Rents	7,644	343	Current Portion of Long-term Debt - Capital Projects	5,343
126.1	Allowance for Doubtful Accounts - Dwelling Rents	(1,483)	344	Current Portion of Long-term Debt - Operating Borrowings	-
126.2	Allowance for Doubtful Accounts - Other	-	348	Loan Liability - Current	-
127	Notes and Mortgages Receivable - Current	-	345	Other Current Liabilities	-
128	Fraud Recovery	-	346	Accrued Liabilities - Other	-
	Allowance for Doubtful Accounts - Fraud	-	347	Interprogram Due To	3,189
129	Accrued Interest Receivable		310	Total Current Liabilities	24,482
120	Total Receivables - Net of Allowances for doubtful accts	6,161		Non-current Liabilities:	<u> </u>
			351	Long-term Debt, Net of Current - Capital Projects	1,364,946
131	Investments - Unrestricted	-	352	Net Pension Liability & OPEB	-
135	Investments - Restricted for Payments of Current Liabilities	-	354	Accrued Compensated Absences - Non Current	1,618
132	Investments - Restricted	_	355	Loan Liability - Non Current	-
142	Prepaid Expenses and Other Assets	7,836	353	Noncurrent Liabilities - Other	-
143	Inventories	•	350	Total Noncurrent Liabilities	1,366,564
143					
		-			
143.1	Allowance for Obsolete Inventory	-	300	Total Liabilities	1,391,046
143.1 144	Allowance for Obsolete Inventory Interprogram Due From	-	300 DEFER	Total Liabilities RED INFLOWS OF RESOURCES	
143.1 144 145	Allowance for Obsolete Inventory Interprogram Due From Assets Held for Sale	- - -	300 <u>DEFER</u> 400	Total Liabilities RED INFLOWS OF RESOURCES Deferred Inflows of Resources - Pension Related Items	
143.1 144	Allowance for Obsolete Inventory Interprogram Due From Assets Held for Sale Amounts To Be Provided		300 <u>DEFER</u> 400 <u>EQUIT</u>	Total Liabilities RED INFLOWS OF RESOURCES Deferred Inflows of Resources - Pension Related Items Y:	
143.1 144 145 146	Allowance for Obsolete Inventory Interprogram Due From Assets Held for Sale Amounts To Be Provided Total Other Current Assets	7,836	300 <u>DEFER</u> 400	Total Liabilities RED INFLOWS OF RESOURCES Deferred Inflows of Resources - Pension Related Items Y: Investment in General Fixed Assets	
143.1 144 145	Allowance for Obsolete Inventory Interprogram Due From Assets Held for Sale Amounts To Be Provided Total Other Current Assets Total Current Assets		300 <u>DEFER</u> 400 <u>EQUIT</u> 501	Total Liabilities RED INFLOWS OF RESOURCES Deferred Inflows of Resources - Pension Related Items Y: Investment in General Fixed Assets Contributed Capital	
143.1 144 145 146	Allowance for Obsolete Inventory Interprogram Due From Assets Held for Sale Amounts To Be Provided Total Other Current Assets Total Current Assets Non-current Assets:	7,836	300 <u>DEFER</u> 400 <u>EQUIT</u> 501	Total Liabilities RED INFLOWS OF RESOURCES Deferred Inflows of Resources - Pension Related Items Y: Investment in General Fixed Assets Contributed Capital Project Notes (HUD)	
143.1 144 145 146 150	Allowance for Obsolete Inventory Interprogram Due From Assets Held for Sale Amounts To Be Provided Total Other Current Assets Total Current Assets Non-current Assets: Fixed Assets	7,836 132,171	300 DEFER 400 EQUIT 501 502 503	Total Liabilities RED INFLOWS OF RESOURCES Deferred Inflows of Resources - Pension Related Items Y: Investment in General Fixed Assets Contributed Capital Project Notes (HUD) Long-term Debt - HUD Guaranteed	
143.1 144 145 146 150	Allowance for Obsolete Inventory Interprogram Due From Assets Held for Sale Amounts To Be Provided Total Other Current Assets Total Current Assets Non-current Assets: Fixed Assets Land	7,836	300 DEFER 400 EQUIT 501 502 503 504	Total Liabilities RED INFLOWS OF RESOURCES Deferred Inflows of Resources - Pension Related Items Y: Investment in General Fixed Assets Contributed Capital Project Notes (HUD) Long-term Debt - HUD Guaranteed Net HUD PHA Contributions	
143.1 144 145 146 150	Allowance for Obsolete Inventory Interprogram Due From Assets Held for Sale Amounts To Be Provided Total Other Current Assets Total Current Assets Non-current Assets: Fixed Assets Land Infrastructure	7,836 132,171	300 DEFER 400 EQUIT 501 502 503 504 505	Total Liabilities RED INFLOWS OF RESOURCES Deferred Inflows of Resources - Pension Related Items Y: Investment in General Fixed Assets Contributed Capital Project Notes (HUD) Long-term Debt - HUD Guaranteed Net HUD PHA Contributions Other HUD Contributions	
143.1 144 145 146 150 161 168 162	Allowance for Obsolete Inventory Interprogram Due From Assets Held for Sale Amounts To Be Provided Total Other Current Assets Total Current Assets Non-current Assets: Fixed Assets Land Infrastructure Buildings	7,836 132,171	300 DEFER 400 EQUIT 501 502 503 504 505 507	Total Liabilities RED INFLOWS OF RESOURCES Deferred Inflows of Resources - Pension Related Items Y: Investment in General Fixed Assets Contributed Capital Project Notes (HUD) Long-term Debt - HUD Guaranteed Net HUD PHA Contributions Other HUD Contributions Other Contributions	
143.1 144 145 146 150 161 168 162 163	Allowance for Obsolete Inventory Interprogram Due From Assets Held for Sale Amounts To Be Provided Total Other Current Assets Total Current Assets Non-current Assets: Fixed Assets Land Infrastructure Buildings Furniture, Equipment & Machinery- Dwellings	7,836 132,171 100,000 1,246,864	300 DEFER 400 EQUIT 501 502 503 504 505	Total Liabilities RED INFLOWS OF RESOURCES Deferred Inflows of Resources - Pension Related Items Y: Investment in General Fixed Assets Contributed Capital Project Notes (HUD) Long-term Debt - HUD Guaranteed Net HUD PHA Contributions Other HUD Contributions	
143.1 144 145 146 150 161 168 162 163 164	Allowance for Obsolete Inventory Interprogram Due From Assets Held for Sale Amounts To Be Provided Total Other Current Assets Total Current Assets Non-current Assets: Fixed Assets Land Infrastructure Buildings Furniture, Equipment & Machinery - Dwellings Furniture, Equipment & Machinery - Administration	7,836 132,171	300 DEFER 400 EQUIT 501 502 503 504 505 507 508	Total Liabilities RED INFLOWS OF RESOURCES Deferred Inflows of Resources - Pension Related Items Y: Investment in General Fixed Assets Contributed Capital Project Notes (HUD) Long-term Debt - HUD Guaranteed Net HUD PHA Contributions Other HUD Contributions Other Contributions Total Contributed Capital	1,391,046
143.1 144 145 146 150 161 168 162 163 164 165	Allowance for Obsolete Inventory Interprogram Due From Assets Held for Sale Amounts To Be Provided Total Other Current Assets Total Current Assets Non-current Assets: Fixed Assets Land Infrastructure Buildings Furniture, Equipment & Machinery- Dwellings Furniture, Equipment & Machinery - Administration Leasehold Improvements	7,836 132,171 100,000 1,246,864 48,213	300 DEFER 400 EQUIT 501 502 503 504 505 507	Total Liabilities RED INFLOWS OF RESOURCES Deferred Inflows of Resources - Pension Related Items Y: Investment in General Fixed Assets Contributed Capital Project Notes (HUD) Long-term Debt - HUD Guaranteed Net HUD PHA Contributions Other HUD Contributions Other Contributions	
143.1 144 145 146 150 161 168 162 163 164 165 166	Allowance for Obsolete Inventory Interprogram Due From Assets Held for Sale Amounts To Be Provided Total Other Current Assets Total Current Assets Non-current Assets: Fixed Assets Land Infrastructure Buildings Furniture, Equipment & Machinery- Dwellings Furniture, Equipment & Machinery - Administration Leasehold Improvements Accumulated Depreciation	7,836 132,171 100,000 1,246,864	300 DEFER 400 EQUIT 501 502 503 504 505 507 508	Total Liabilities RED INFLOWS OF RESOURCES Deferred Inflows of Resources - Pension Related Items Y: Investment in General Fixed Assets Contributed Capital Project Notes (HUD) Long-term Debt - HUD Guaranteed Net HUD PHA Contributions Other HUD Contributions Other Contributions Total Contributed Capital Net Investment in Capital Assets	1,391,046
143.1 144 145 146 150 161 168 162 163 164 165 166 167	Allowance for Obsolete Inventory Interprogram Due From Assets Held for Sale Amounts To Be Provided Total Other Current Assets Total Current Assets Non-current Assets: Fixed Assets Land Infrastructure Buildings Furniture, Equipment & Machinery- Dwellings Furniture, Equipment & Machinery - Administration Leasehold Improvements	7,836 132,171 100,000 - 1,246,864 - 48,213 - (356,236)	300 DEFER 400 EQUIT 501 502 503 504 505 507 508 508.1	Total Liabilities RED INFLOWS OF RESOURCES Deferred Inflows of Resources - Pension Related Items Y: Investment in General Fixed Assets Contributed Capital Project Notes (HUD) Long-term Debt - HUD Guaranteed Net HUD PHA Contributions Other HUD Contributions Other Contributions Total Contributed Capital Net Investment in Capital Assets Reserved Fund Balance:	1,391,046
143.1 144 145 146 150 161 168 162 163 164 165 166	Allowance for Obsolete Inventory Interprogram Due From Assets Held for Sale Amounts To Be Provided Total Other Current Assets Total Current Assets Non-current Assets: Fixed Assets Land Infrastructure Buildings Furniture, Equipment & Machinery- Dwellings Furniture, Equipment & Machinery - Administration Leasehold Improvements Accumulated Depreciation	7,836 132,171 100,000 1,246,864 48,213	300 DEFER 400 EQUIT 501 502 503 504 505 507 508	Total Liabilities RED INFLOWS OF RESOURCES Deferred Inflows of Resources - Pension Related Items Y: Investment in General Fixed Assets Contributed Capital Project Notes (HUD) Long-term Debt - HUD Guaranteed Net HUD PHA Contributions Other HUD Contributions Other Contributions Total Contributed Capital Net Investment in Capital Assets	1,391,046
143.1 144 145 146 150 161 168 162 163 164 165 166 167	Allowance for Obsolete Inventory Interprogram Due From Assets Held for Sale Amounts To Be Provided Total Other Current Assets Total Current Assets Non-current Assets: Fixed Assets Land Infrastructure Buildings Furniture, Equipment & Machinery- Dwellings Furniture, Equipment & Machinery - Administration Leasehold Improvements Accumulated Depreciation Construction in Progress	7,836 132,171 100,000 - 1,246,864 - 48,213 - (356,236)	300 DEFER 400 EQUIT 501 502 503 504 505 507 508 508.1	Total Liabilities RED INFLOWS OF RESOURCES Deferred Inflows of Resources - Pension Related Items Y: Investment in General Fixed Assets Contributed Capital Project Notes (HUD) Long-term Debt - HUD Guaranteed Net HUD PHA Contributions Other HUD Contributions Other Contributions Total Contributed Capital Net Investment in Capital Assets Reserved Fund Balance:	1,391,046
143.1 144 145 146 150 161 168 162 163 164 165 166 167 160	Allowance for Obsolete Inventory Interprogram Due From Assets Held for Sale Amounts To Be Provided Total Other Current Assets Total Current Assets Non-current Assets: Fixed Assets Land Infrastructure Buildings Furniture, Equipment & Machinery- Dwellings Furniture, Equipment & Machinery - Administration Leasehold Improvements Accumulated Depreciation Construction in Progress Total Fixed Assets - Net of Accumulated Depreciation	7,836 132,171 100,000 - 1,246,864 - 48,213 - (356,236)	300 DEFER 400 EQUIT 501 502 503 504 505 507 508 508.1	Total Liabilities RED INFLOWS OF RESOURCES Deferred Inflows of Resources - Pension Related Items Y: Investment in General Fixed Assets Contributed Capital Project Notes (HUD) Long-term Debt - HUD Guaranteed Net HUD PHA Contributions Other HUD Contributions Other Contributions Total Contributed Capital Net Investment in Capital Assets Reserved Fund Balance: Fund Balance Reserved for Encumbrances/	1,391,046
143.1 144 145 146 150 161 168 162 163 164 165 166 167 160 171	Allowance for Obsolete Inventory Interprogram Due From Assets Held for Sale Amounts To Be Provided Total Other Current Assets Total Current Assets Non-current Assets: Fixed Assets Land Infrastructure Buildings Furniture, Equipment & Machinery- Dwellings Furniture, Equipment & Machinery - Administration Leasehold Improvements Accumulated Depreciation Construction in Progress Total Fixed Assets - Net of Accumulated Depreciation Notes, Loans, Mortgages Receivable - Non Current	7,836 132,171 100,000 - 1,246,864 - 48,213 - (356,236)	300 DEFER 400 EQUIT 501 502 503 504 505 507 508 508.1	Total Liabilities RED INFLOWS OF RESOURCES Deferred Inflows of Resources - Pension Related Items Y: Investment in General Fixed Assets Contributed Capital Project Notes (HUD) Long-term Debt - HUD Guaranteed Net HUD PHA Contributions Other HUD Contributions Other Contributions Total Contributed Capital Net Investment in Capital Assets Reserved Fund Balance: Fund Balance Reserved for Encumbrances/ Designated Fund Balance	1,391,046
143.1 144 145 146 150 161 168 162 163 164 165 166 167 160 171 172	Allowance for Obsolete Inventory Interprogram Due From Assets Held for Sale Amounts To Be Provided Total Other Current Assets Total Current Assets Non-current Assets: Fixed Assets Land Infrastructure Buildings Furniture, Equipment & Machinery- Dwellings Furniture, Equipment & Machinery - Administration Leasehold Improvements Accumulated Depreciation Construction in Progress Total Fixed Assets - Net of Accumulated Depreciation Notes, Loans, Mortgages Receivable - Non Current Notes, Loans, Mortgages Receivable - Non Current - Past Due	7,836 132,171 100,000 - 1,246,864 - 48,213 - (356,236)	300 DEFER 400 EQUIT: 501 502 503 504 505 507 508 508.1 509 510	Total Liabilities RED INFLOWS OF RESOURCES Deferred Inflows of Resources - Pension Related Items Y: Investment in General Fixed Assets Contributed Capital Project Notes (HUD) Long-term Debt - HUD Guaranteed Net HUD PHA Contributions Other HUD Contributions Other Contributions Total Contributed Capital Net Investment in Capital Assets Reserved Fund Balance: Fund Balance Reserved for Encumbrances/ Designated Fund Balance Fund Balance Reserved for Capital Activities	1,391,046
143.1 144 145 146 150 161 168 162 163 164 165 166 167 160 171 172 173	Allowance for Obsolete Inventory Interprogram Due From Assets Held for Sale Amounts To Be Provided Total Other Current Assets Total Current Assets Non-current Assets: Fixed Assets Land Infrastructure Buildings Furniture, Equipment & Machinery- Dwellings Furniture, Equipment & Machinery - Administration Leasehold Improvements Accumulated Depreciation Construction in Progress Total Fixed Assets - Net of Accumulated Depreciation Notes, Loans, Mortgages Receivable - Non Current Notes, Loans, Mortgages Receivable - Non Current - Past Due Grants Receivable - Non Current	7,836 132,171 100,000 - 1,246,864 - 48,213 - (356,236)	300 DEFER 400 EQUIT: 501 502 503 504 505 507 508 508.1 509 510	Total Liabilities RED INFLOWS OF RESOURCES Deferred Inflows of Resources - Pension Related Items Y: Investment in General Fixed Assets Contributed Capital Project Notes (HUD) Long-term Debt - HUD Guaranteed Net HUD PHA Contributions Other HUD Contributions Other Contributions Total Contributed Capital Net Investment in Capital Assets Reserved Fund Balance: Fund Balance Reserved for Encumbrances/ Designated Fund Balance Fund Balance Reserved for Capital Activities	1,391,046
143.1 144 145 146 150 161 168 162 163 164 165 166 167 160 171 172 173 174	Allowance for Obsolete Inventory Interprogram Due From Assets Held for Sale Amounts To Be Provided Total Other Current Assets Total Current Assets Non-current Assets: Fixed Assets Land Infrastructure Buildings Furniture, Equipment & Machinery- Dwellings Furniture, Equipment & Machinery - Administration Leasehold Improvements Accumulated Depreciation Construction in Progress Total Fixed Assets - Net of Accumulated Depreciation Notes, Loans, Mortgages Receivable - Non Current Notes, Loans, Mortgages Receivable - Non Current - Past Due Grants Receivable - Non Current Other Assets	7,836 132,171 100,000 - 1,246,864 - 48,213 - (356,236)	300 DEFER 400 EQUIT: 501 502 503 504 505 507 508 508.1 509 510 511	Total Liabilities RED INFLOWS OF RESOURCES Deferred Inflows of Resources - Pension Related Items Y: Investment in General Fixed Assets Contributed Capital Project Notes (HUD) Long-term Debt - HUD Guaranteed Net HUD PHA Contributions Other HUD Contributions Other Contributions Total Contributed Capital Net Investment in Capital Assets Reserved Fund Balance: Fund Balance Reserved for Encumbrances/ Designated Fund Balance Fund Balance Reserved for Capital Activities Total Reserved Fund Balance Restricted Net Position	1,391,046
143.1 144 145 146 150 161 168 162 163 164 165 166 167 160 171 172 173 174	Allowance for Obsolete Inventory Interprogram Due From Assets Held for Sale Amounts To Be Provided Total Other Current Assets Total Current Assets Non-current Assets: Fixed Assets Land Infrastructure Buildings Furniture, Equipment & Machinery- Dwellings Furniture, Equipment & Machinery - Administration Leasehold Improvements Accumulated Depreciation Construction in Progress Total Fixed Assets - Net of Accumulated Depreciation Notes, Loans, Mortgages Receivable - Non Current Notes, Loans, Mortgages Receivable - Non Current Other Assets Investments in Joint Ventures	7,836 132,171 100,000 - 1,246,864 - 48,213 - (356,236)	300 DEFER 400 EQUIT 501 502 503 504 505 507 508 508.1 509 510 511.1	Total Liabilities RED INFLOWS OF RESOURCES Deferred Inflows of Resources - Pension Related Items Y: Investment in General Fixed Assets Contributed Capital Project Notes (HUD) Long-term Debt - HUD Guaranteed Net HUD PHA Contributions Other HUD Contributions Other Contributions Total Contributed Capital Net Investment in Capital Assets Reserved Fund Balance: Fund Balance Reserved for Encumbrances/ Designated Fund Balance Fund Balance Reserved for Capital Activities Total Reserved Fund Balance	1,391,046
143.1 144 145 146 150 161 168 162 163 164 165 166 167 160 171 172 173 174	Allowance for Obsolete Inventory Interprogram Due From Assets Held for Sale Amounts To Be Provided Total Other Current Assets Total Current Assets Non-current Assets: Fixed Assets Land Infrastructure Buildings Furniture, Equipment & Machinery- Dwellings Furniture, Equipment & Machinery - Administration Leasehold Improvements Accumulated Depreciation Construction in Progress Total Fixed Assets - Net of Accumulated Depreciation Notes, Loans, Mortgages Receivable - Non Current Notes, Loans, Mortgages Receivable - Non Current - Past Due Grants Receivable - Non Current Other Assets Investments in Joint Ventures Total Non-Current Assets Total Assets	7,836 132,171 100,000 1,246,864 - 48,213 (356,236) - 1,038,841	300 DEFER 400 EQUIT 501 502 503 504 505 507 508 508.1 509 510 511 511.1 512 512.1	Total Liabilities RED INFLOWS OF RESOURCES Deferred Inflows of Resources - Pension Related Items Y: Investment in General Fixed Assets Contributed Capital Project Notes (HUD) Long-term Debt - HUD Guaranteed Net HUD PHA Contributions Other HUD Contributions Other Contributions Total Contributed Capital Net Investment in Capital Assets Reserved Fund Balance: Fund Balance Reserved for Encumbrances/ Designated Fund Balance Fund Balance Reserved Fund Balance Fund Balance Reserved Fund Balance Restricted Net Position Undesignated Fund Balance/Retained Earnings Unrestricted Net Position	1,391,046 (331,448)
143.1 144 145 146 150 161 168 162 163 164 165 166 167 160 171 172 173 174	Allowance for Obsolete Inventory Interprogram Due From Assets Held for Sale Amounts To Be Provided Total Other Current Assets Total Current Assets Non-current Assets: Fixed Assets Land Infrastructure Buildings Furniture, Equipment & Machinery- Dwellings Furniture, Equipment & Machinery - Administration Leasehold Improvements Accumulated Depreciation Construction in Progress Total Fixed Assets - Net of Accumulated Depreciation Notes, Loans, Mortgages Receivable - Non Current Notes, Loans, Mortgages Receivable - Non Current Other Assets Investments in Joint Ventures Total Non-Current Assets	7,836 132,171 100,000 1,246,864 - 48,213 (356,236) - 1,038,841	300 DEFER 400 EQUIT 501 502 503 504 505 507 508 508.1 509 510 511 511.1 512	Total Liabilities RED INFLOWS OF RESOURCES Deferred Inflows of Resources - Pension Related Items Y: Investment in General Fixed Assets Contributed Capital Project Notes (HUD) Long-term Debt - HUD Guaranteed Net HUD PHA Contributions Other HUD Contributions Other Contributions Total Contributed Capital Net Investment in Capital Assets Reserved Fund Balance: Fund Balance Reserved for Encumbrances/ Designated Fund Balance Fund Balance Reserved Fund Balance Fund Balance Reserved Fund Balance Restricted Net Position Undesignated Fund Balance/Retained Earnings	1,391,046 (331,448)

12/4/2019 10:07 AM

RIDGEDALE

LINE ITEM REVE	ACCT	<u>DESCRIPTION</u>	CURRENT MONTH Oct-19	CURRENT MONTH BUDGET	<u>DIFF</u>	% OF MTD BUDGET	YEAR TO DATE ACTUAL	YEAR TO DATE BUDGET	<u>DIFF</u>	% OF YTD BUDGET	ANNUAL BUDGET	BUDGET BALANCE REMAINING
	_	ATING INCOME										
	3110		2,311	497	1,814	465%	28,259	4,970	23,289	569%	5,964	(22,295)
		NET TENANT REVENUE	2,311	497	1,814	465%	28,259	4,970	23,289	569%	5,964	(22,295)
	3401	TENANT REVENUE - OTHER	98	574	(476)	17%	7,762	5,742	2,021	135%	6,890	(872)
	3404		-	-	(170)	-		-	-	-	-	(0/2)
	3430	TENANT REVENUE - MAINTENANCE	-	-	_	-	-	_	-	_	-	-
	3450	TENANT REVENUE - LATE CHARGES					<u>-</u>			_	<u>-</u>	
	3431	NET OPERATING REVENUE	2,409	1,071	1,338	225%	36,022	10,712	25,310	<u>336%</u>	12,854	(23,168)
706		HAP SUBSIDY	31,622	31,932	(310)	99%	304,317	319,320	(15,003)	95%	383,184	78,867
708		OTHER GOVERNMENT GRANTS	-	-	-	-	-	-	-	-	-	78,867
711		INVESTMENT INCOME - UNRESTRICTED	-	4	(4)	0%	8	42	(34)	18%	50	42
		MANAGEMENT FEE INCOME	-	-	-	-	-	-	-	-	-	-
		BOOKKEEPING FEE INCOME	-	-	-	-	-	-	-	-	-	-
74.4		ASSET MANAGEMENT FEE INCOME	-	-	-	-	-	-	-	-	-	-
714 715		FRAUD RECOVERY OTHER REVENUE	-	92	(92)	0%	647	917	(269)	- 71%	1,100	- 453
713		INVESTMENT INCOME - RESTRICTED	15	8	(92)	176%	101	83	(209)	121%	1,100	(1)
	TOTAL	REVENUES	34.046	33.107	938	103%	341.094	331.073	10.021	103%	397.288	135.061
		G EXPENDITURES	34,040	33,107	330	103/0	341,034	331,073	10,021	103/6	397,200	133,001
		ISTRATIVE										
	4110		2,377	2,392	(15)	99%	21,128	23,916	(2,788)	88%	28,699	7,571
	4182		857	1,264	(407)	68%	9,149	12,639	(3,491)	72%	15,167	6,018
0.2		AUDITING FEES	-	125	(125)	0%	2,665	1,250	1,415	213%	1,500	(1,165)
		MANAGEMENT FEES	3,189	2,594	594	123%	30,554	25,943	4,611	118%	31,132	578
		BOOKKEEPING FEES	-	-	-	-	-	-	-	-	-	-
		ADVERTISING & MARKETING	-	-	-	-	-	-	-	-	-	-
		OFFICE EXPENSE	-	-	-	-	-	-	-	-	-	-
		LEGAL EXPENSE	-	-	-	-	-	-	-	-	-	-
046	4400	TRAVEL	4 227	- 000	400	4000/	- 0.404	- 0.000	(0.404)	740/	0.050	2.040
	4190		1,327	829	498	<u>160</u> %	6,101	8,292	(2,191)	<u>74</u> %	9,950	3,849
		ADMINISTRATIVE	<u>7,750</u>	7,204	<u>546</u>	<u>108%</u>	69,596	72,040	(2,444)	<u>97%</u>	86,448	16,852
		NT SERVICES										
921 923		TENANT SERVICES 2 TENANT SERVICES AFTER SCHOOL PROGRAM	-	-	-	-	-	-	-	-	-	-
923		OTHER	-	500	(500)	0%	-	5,000	(5,000)	0%	6,000	6,000
										_		
	UTILIT	. TENANT SERVICES IES		<u>500</u>	(500)	<u>0%</u>		5,000	(5,000)	<u>0%</u>	6,000	6,000
931	4310	WATER	1,253	673	580	186%	5,701	6,734	(1,033)	85%	8,081	2,380
932	4320		477	295	182	162%	3,410	2,947	463	116%	3,536	126
933	4330		-	-	-	<u>-</u>	-	-	-	-	-	-
938	4390	SEWER AND OTHER	2,097	957	1,140	<u>219</u> %	9,561	9,566	(5)	<u>100</u> %	11,479	1,918
	TOTAL	UTILITIES	3,826	1,925	1,902	<u>199%</u>	18,672	<u>19,247</u>	(575)	<u>97%</u>	23,096	4,424

RIDGEDALE

LINE ITEM	<u>#</u>	DESCRIPTION ARY MAINT & OPERATIONS	CURRENT MONTH Oct-19	CURRENT MONTH BUDGET	DIFF	% OF MTD BUDGET	YEAR TO DATE ACTUAL	YEAR TO DATE BUDGET	<u>DIFF</u>	% OF YTD <u>BUDGET</u>	ANNUAL BUDGET	BUDGET BALANCE REMAINING
941		LABOR	7,223	6,185	1,038	117%	69,471	61,849	7,622	112%	74,219	4,748
945			2,328	2,295	33	101%	22,643	22.954	(312)	99%	27,545	4,902
943			1,373	1,597	(223)	86%	16,776	15,965	811	105%	19,158	2,382
0.0	0	CONTRACT COSTS	1,010	.,001	(220)	0070		10,000	0	.0070	.0,.00	2,002
943		GARBAGE & TRASH	1,284	607	677	211%	5,852	6,073	(221)	96%	7,287	1,435
		COOLING / AIR CONDITIONING	950	200	750	475%	2,710	2,000	710 [°]	136%	2,400	(310)
		CABINETS	_	-	_	-	-	· -	-	-	-	-
		LANDSCAPE & GROUNDS	495	458	37	108%	4,950	4,583	367	108%	5,500	550
		UNIT TURNAROUNDS	-	-	-	-	-	-	-	-	-	-
		ELECTRICAL	-	-	-	-	-	-	-	-	-	-
		PLUMBING	-	83	(83)	0%	700	833	(133)	84%	1,000	300
		EXTERMINATION	-	125	(125)	0%	2,941	1,250	1,691	235%	1,500	(1,441)
		CAMERA SECURITY	-	-	-	-	-	-	-	-	-	-
		ROUTINE MAINTENANCE	-	1,675	(1,675)	0%	-	16,750	(16,750)	0%	20,100	20,100
943	4430	OTHER MISCELLANEOUS CONTRACT COSTS	321		321		31,925		31,925			(31,925)
	TOTAL	ORDINARY MAINT & OPER	<u>13,975</u>	13,226	750	<u>106%</u>	157,967	132,258	25,709	<u>119%</u>	158,709	742
	PROTE	ECTIVE SERVICES										
	4480	PROTECTIVE SERVICES CONTRACT COSTS	-	-	-	-	-	-	-	-	-	-
		PROTECTIVE SERVICES OTHER		<u>-</u>								
	TOTAL	PROTECTIVE SERVICES				=	<u>-</u>			=		
961		INSURANCE	1,227	1,813	(586)	68%	11,517	18,131	(6,614)	64%	21,757	10,240
		INSURANCE EXPENSES	1,227	1,813	(586)	68%	11,517	18,131	(6,614)	<u>64%</u>	21,757	10,240
909			1,221	1,013	(300)	00 /0	11,317	10,131	(0,014)	<u>04 / </u>	21,737	10,240
		RAL EXPENSES	4 507	40	4 400	100050/	5 400	447	5.000	10170/	500	(4.000)
962	4590	OTHER GENERAL EXPENSES	4,527	42	4,486	10865%	5,486	417	5,069	1317%	500	(4,986)
		COMPENSATED ABSENCES	-	-	-	-	-	-	-	-	-	-
		PAYMENTS IN LIEU OF TAXES	(4.07)	-	(457)	- F70/	- - 240	2.002	- 220	4040/	2 402	(4.757)
		BAD DEBTS INTEREST EXPENSE	(167) 2,873	290	(457)	-57%	5,240	2,903 29,037	2,338	181% 100%	3,483 34,844	(1,757)
				2,904	(30)	99%	29,124		87			5,720
	TOTAL	GENERAL EXPENSES	7,234	3,236	3,998	<u>224</u> %	39,849	32,356	7,493	<u>123</u> %	38,827	(1,022)
969	TOTAL	OPERATING EXPENDITURES	34,013	27,903	6,110	<u>122%</u>	297,601	279,031	18,570	<u>107%</u>	334,837	37,236
970	CASH	FLOW FROM OPERATIONS	33	5,204	(5,171)	<u>1%</u>	43,493	52,043	(8,549)	84%	62,451	97,825
		R FINANCIAL ITEMS-SOURCES & (USES)										
		OPERATING TRANSFERS IN	_	-	_	-	-	-	-	-	-	-
		OPERATING TRANSFERS OUT	_	-	_	-	-	-	-	-	-	-
		INTER-AMP EXCESS TRANSFER IN	-	-	-	-	-	-	-	-	-	-
		INTER AMP EXCESS TRANSFER OUT	-	-	-	-	-	-	-	-	-	-
		TRANSFERS FROM PROGRAM TO AMP	-	-	-	-	-	-	-	-	-	-
		GROUND LEASE	-	-	-	-	-	-	-	-	-	-
		HUD GRANTS - CAPITAL CONTRIBUTIONS	-	-	-	-	-	-	-	-	-	-
		INTEREST NOTES AND BONDS	-	-	-	-	-	-	-	-	-	-
971	4610	EXTRAORDINARY MAINTENANCE	-	-	-	-	-	-	-	-	-	-
		DEPRECIATION	-	-	-	-	-	-	-	-	-	-
973	4715	HOUSING ASSISTANCE PAYMENTS	-	-	-	-	-	-	-	-	-	-
		OTHER ITEMS-TRANS FROM RESERVES		<u>-</u> .			<u>-</u>		<u>-</u>			
	TOTAL	OTHER EXPENSES				-				-		
900		. EXPENDITURES	34.013	27,903	6.110	122%	297.601	279,031	18.570	107 <u>%</u>	334,837	37.236
500		ECIATION ADD BACK	<u> </u>		<u> </u>	<u> /u</u>	<u> </u>	<u> </u>	10,0.0	<u>/u</u>	00 1,001	
					<u>-</u>		40.400					
	NET CA	ASH FLOW	33	5,204	(5,171)	<u>1%</u>	43,493	<u>52,043</u>	(8,549)	<u>84%</u>	<u>62,451</u>	97,825

RIDEGEDALE ACCOUNT DETAIL

LINE ACCT ITEM # DESCRIPTION	CURRENT MONTH Oct-19	CURRENT MONTH BUDGET	DIFF	% OF MTD BUDGET	YEAR TO DATE ACTUAL	YEAR TO DATE BUDGET	DIFF	% OF YTD BUDGET	ANNUAL BUDGET	BUDGET BALANCE REMAINING
INCOME										
HUD PHA GRANTS										
3401 CAPITAL FUND REVENUE - SOFT COSTS 3401.1 CFP CAPITAL EXPENDITURES		-	- (240)	-	-	-	- (45,000)	-	-	- - 70.007
3410 SECTION 8 HAP INCOME 3410.1 ADMINISTRATIVE FEES EARNED	31,622	31,932	(310)	99%	304,317	319,320	(15,003)	95%	383,184	78,867
3410.1 ADMINISTRATIVE FEES EARNED	-	-	-	-	_	-	-	-	-	-
TOTAL HUD PHA GRANTS	31,622	31,932	(310)	99%	304,317	319,320	(15,003)	95%	383,184	78,867
EXPENSES					·					
ADMINISTRATIVE OFFICE EXPENSES										
4130 LEGAL	-	42	42	0%	_	417	417	0%	500	500
4140 STAFF TRAINING	-	42	42	0%	-	417	417	0%	500	500
4150 TRAVEL	-	42	42	0%	-	417	417	0%	500	500
4170 ACCOUNTING	579	267	(312)	217%	3,590	2,667	(924)	135%	3,200	(390)
4190 SUNDRY	4	42	38	9%	201	417	216	48%	500	299
4190.2 TELEPHONE/COMMUNICATIONS	108	125	17	86%	1,091	1,250	159	87%	1,500	409
4190.3 POSTAGE	-	125	125	0%	-	1,250	1,250	0%	1,500	1,500
4190 OFFICE SUPPLIES	-	21	21	0%	-	208	208	0%	250	250
4190 CONTRACT COST-COPIER/SECURITY	-	-	-	-	-	-	-	-	-	-
4190 EVICTION COST	-	83	83	0%	90	833	743	11%	1,000	910
4190.9 CONTRACT COST - ADMIN	636	42	(594)	<u>1526</u> %	1,128	417	(711)	<u>271</u> %	500	(628)
TOTAL ADMINISTRATIVE	1,327	829	(498)	<u>160%</u>	6,101	8,292	2,191	<u>74%</u>	9,950	3,849
TOTAL GENERAL EXPENSES										
4590 OTHER GENERAL EXPENSE	4,527	42	(4,486)	10865%	5,486	417	(5,069)	1317%	500	(4,986)
4590 FSS CONTRIBUTIONS	-	-	-	-	-	-	-	-	-	-
4590.5 ASSET MANAGEMENT FEE	-	-	-	-	-	-	-	-	-	-
4590.6 OTHER FEES							<u>-</u> .	-		
TOTAL OTHER GENERAL EXPENSES	4,527	42	<u>(4,486)</u>	<u>10865%</u>	<u>5,486</u>	417	(5,069)	<u>1317%</u>	500	(4,986)

18