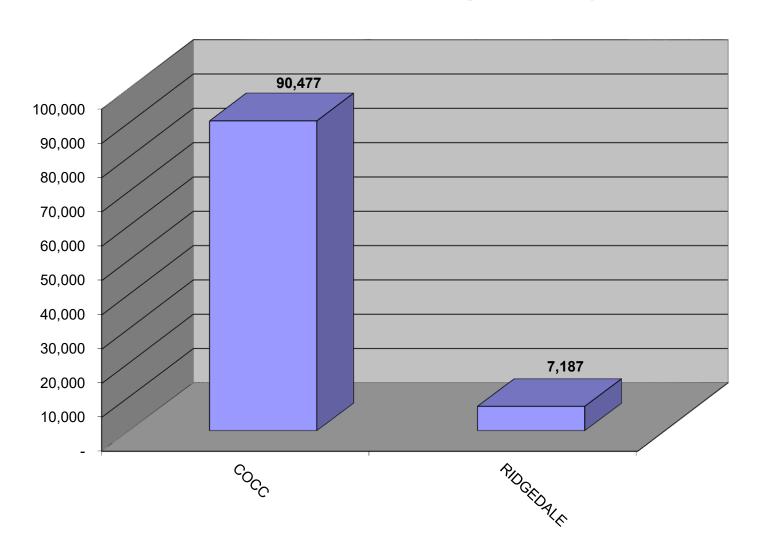
# AVON PARK HOUSING AUTHORITY

FISCAL YEAR ENDING DECEMBER 31, 2019

### Financial Statements

March 31, 2019

#### **Avon Park Housing Authority**



**Year to Date Net Income** 

## AVON PARK HOUSING AUTHORITY SCHEDULE OF CASH/INVESTMENT ACCOUNT BALANCES As of March 31, 2019

#### COCC

1111.00 GENERAL FUND-COCC 1111.40 FSS ESCROW

121,779	RIDGEDALE
1,124	1

TOTAL 122,903

 1111.01 GENERAL FUND CHECKING
 7,009

 1114.00 SECURITY DEPOSITS
 5,780

 1162.05 ESCROW MIP
 2,169

 1162.06 ESCROW RESERVE REPLACEMENT
 33,993

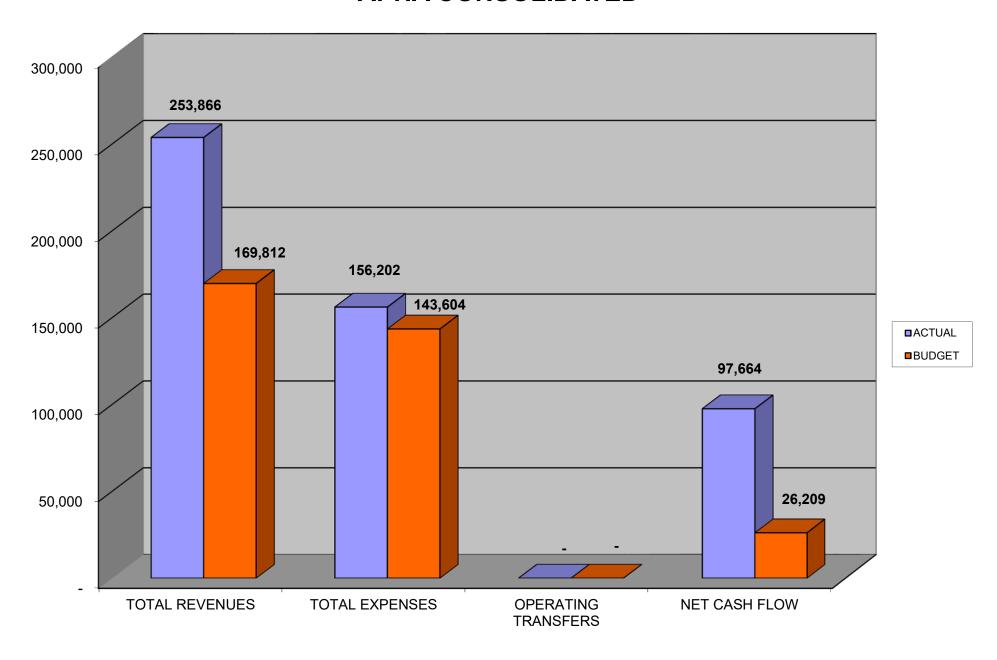
 1162.07 ESCROW INSURANCE
 11,961

 1162.08 RESIDUAL RECEIPTS RESERVES
 47,488

 TOTAL
 108,399

GRAND TOTAL CASH ACCOUNTS 231,302

#### **APHA CONSOLIDATED**



#### **APHA CONSOLIDATED- STATEMENT OF NET POSITION**

ASSET	rs ·		LIABIL	ITIES	
	Current Assets:			Current Liabilities:	
	<u>Cash</u>		311	Bank Overdraft	-
111	Unrestricted	128,787	312	Accounts Payable <= 90 Days	2,386
115	Cash - Restricted for Payment of Current Liabilities	-	313	Accounts payable >90 Days Past Due	-
112	Cash - Restricted Mod and Development	-	321	Accrued Wage/Payroll Taxes Payable	6,931
113	Cash - Other restricted	96,735	322	Accrued Compensated Absences - Current Portion	17,224
114	Cash - Tenant Security Deposits	5,780	324	Accrued Contingency Liability	-
100	Total Cash	231,302	325	Accrued Interest Payable	-
	Receivables		331	Accounts Payable - HUD PHA Programs	-
121	Accounts Receivable - PHA Projects	-	332	Accounts Payable - PHA Projects	-
122	Accounts Receivable - HUD Other Projects	-	333	Accounts Payable - Other Government	-
124	Accounts Receivable - Other Government	2,727	341	Tenant Security Deposits	5,780
125	Accounts Receivable - Miscellaneous	-	342	Unearned Revenue	181
126	Accounts Receivable - Tenants Dwelling Rents	1,983	343	Current Portion of Long-term Debt - Capital Projects	23,768
126.1	Allowance for Doubtful Accounts - Dwelling Rents	(592)	344	Current Portion of Long-term Debt - Operating Borrowings	-
126.2	Allowance for Doubtful Accounts - Other	· -	348	Loan Liability - Current	-
127	Notes and Mortgages Receivable - Current	-	345	Other Current Liabilities	-
128	Fraud Recovery	-	346	Accrued Liabilities - Other	-
128.1	Allowance for Doubtful Accounts - Fraud	-	347	Interprogram Due To	1.503
129	Accrued Interest Receivable	-	310	Total Current Liabilities	57,773
120	Total Receivables - Net of Allowances for doubtful accts	4,118		Non-current Liabilities:	, ,
0			351	Long-term Debt, Net of Current - Capital Projects	1,364,946
131	Investments - Unrestricted	_	352	Net Pension Liability & OPEB	-
135	Investments - Ornestricted Investments - Restricted for Payments of Current Liabilities	_	354	Accrued Compensated Absences - Non Current	1,618
132	Investments - Restricted	_	355	Loan Liability - Non Current	1,010
142	Prepaid Expenses and Other Assets	2,203	353	Noncurrent Liabilities - Other	1,124
143	Inventories	2,203	350	Total Noncurrent Liabilities	1,367,688
		-			
143.1	Allowance for Obsolete Inventory	- - 1 503	300	Total Liabilities	1,425,461
143.1 144	Allowance for Obsolete Inventory Interprogram Due From	1,503	300 <u>DEFER</u>	Total Liabilities RED INFLOWS OF RESOURCES	
143.1 144 145	Allowance for Obsolete Inventory Interprogram Due From Assets Held for Sale	1,503	300 <u>DEFER</u> 400	Total Liabilities  RED INFLOWS OF RESOURCES  Deferred Inflows of Resources - Pension Related Items	
143.1 144	Allowance for Obsolete Inventory Interprogram Due From Assets Held for Sale Amounts To Be Provided	<u></u>	300 <u>DEFER</u> 400 <u>EQUIT</u>	Total Liabilities  RED INFLOWS OF RESOURCES  Deferred Inflows of Resources - Pension Related Items  Y:	
143.1 144 145 146	Allowance for Obsolete Inventory Interprogram Due From Assets Held for Sale Amounts To Be Provided Total Other Current Assets	3,706	300 <u>DEFER</u> 400	Total Liabilities  RED INFLOWS OF RESOURCES  Deferred Inflows of Resources - Pension Related Items  Y: Investment in General Fixed Assets	
143.1 144 145	Allowance for Obsolete Inventory Interprogram Due From Assets Held for Sale Amounts To Be Provided  Total Other Current Assets Total Current Assets	<u></u>	300 <u>DEFER</u> 400 <u>EQUIT</u> 501	Total Liabilities  RED INFLOWS OF RESOURCES  Deferred Inflows of Resources - Pension Related Items  Y:  Investment in General Fixed Assets  Contributed Capital	
143.1 144 145 146	Allowance for Obsolete Inventory Interprogram Due From Assets Held for Sale Amounts To Be Provided  Total Other Current Assets Total Current Assets Non-current Assets:	3,706	300 <u>DEFER</u> 400 <u>EQUIT</u> 501	Total Liabilities  RED INFLOWS OF RESOURCES  Deferred Inflows of Resources - Pension Related Items  Y: Investment in General Fixed Assets  Contributed Capital  Project Notes (HUD)	
143.1 144 145 146 150	Allowance for Obsolete Inventory Interprogram Due From Assets Held for Sale Amounts To Be Provided  Total Other Current Assets Total Current Assets Non-current Assets: Fixed Assets	3,706 239,126	300 DEFER 400 EQUIT 501 502 503	Total Liabilities  RED INFLOWS OF RESOURCES  Deferred Inflows of Resources - Pension Related Items  Y: Investment in General Fixed Assets  Contributed Capital  Project Notes (HUD)  Long-term Debt - HUD Guaranteed	
143.1 144 145 146 150	Allowance for Obsolete Inventory Interprogram Due From Assets Held for Sale Amounts To Be Provided  Total Other Current Assets Total Current Assets Non-current Assets: Fixed Assets Land	3,706 239,126	300 <u>DEFER</u> 400 <u>EQUIT</u> 501 502 503 504	Total Liabilities  RED INFLOWS OF RESOURCES  Deferred Inflows of Resources - Pension Related Items  Y:  Investment in General Fixed Assets  Contributed Capital  Project Notes (HUD)  Long-term Debt - HUD Guaranteed  Net HUD PHA Contributions	
143.1 144 145 146 150	Allowance for Obsolete Inventory Interprogram Due From Assets Held for Sale Amounts To Be Provided  Total Other Current Assets Total Current Assets  Non-current Assets: Fixed Assets Land Infrastructure	3,706 239,126 600,000 2,758	300 DEFER 400 EQUIT 501 502 503 504 505	Total Liabilities  RED INFLOWS OF RESOURCES  Deferred Inflows of Resources - Pension Related Items  Y: Investment in General Fixed Assets  Contributed Capital  Project Notes (HUD)  Long-term Debt - HUD Guaranteed  Net HUD PHA Contributions  Other HUD Contributions	
143.1 144 145 146 150 161 168 162	Allowance for Obsolete Inventory Interprogram Due From Assets Held for Sale Amounts To Be Provided  Total Other Current Assets Total Current Assets  Non-current Assets:  Fixed Assets Land Infrastructure Buildings	3,706 239,126 600,000 2,758 1,290,523	300 DEFER 400 EQUIT 501 502 503 504 505 507	Total Liabilities  RED INFLOWS OF RESOURCES  Deferred Inflows of Resources - Pension Related Items  Y: Investment in General Fixed Assets  Contributed Capital  Project Notes (HUD)  Long-term Debt - HUD Guaranteed  Net HUD PHA Contributions  Other HUD Contributions  Other Contributions	
143.1 144 145 146 150 161 168 162 163	Allowance for Obsolete Inventory Interprogram Due From Assets Held for Sale Amounts To Be Provided  Total Other Current Assets Total Current Assets Non-current Assets: Fixed Assets Land Infrastructure Buildings Furniture, Equipment & Machinery- Dwellings	3,706 239,126 600,000 2,758 1,290,523	300 DEFER 400 EQUIT 501 502 503 504 505	Total Liabilities  RED INFLOWS OF RESOURCES  Deferred Inflows of Resources - Pension Related Items  Y: Investment in General Fixed Assets  Contributed Capital  Project Notes (HUD)  Long-term Debt - HUD Guaranteed  Net HUD PHA Contributions  Other HUD Contributions	
143.1 144 145 146 150 161 168 162 163 164	Allowance for Obsolete Inventory Interprogram Due From Assets Held for Sale Amounts To Be Provided  Total Other Current Assets Total Current Assets Non-current Assets: Fixed Assets Land Infrastructure Buildings Furniture, Equipment & Machinery- Dwellings Furniture, Equipment & Machinery - Administration	3,706 239,126 600,000 2,758 1,290,523	300 DEFER 400 EQUIT 501 502 503 504 505 507 508	Total Liabilities  RED INFLOWS OF RESOURCES  Deferred Inflows of Resources - Pension Related Items  Y: Investment in General Fixed Assets  Contributed Capital  Project Notes (HUD)  Long-term Debt - HUD Guaranteed  Net HUD PHA Contributions  Other HUD Contributions  Other Contributions  Total Contributed Capital	1,425,461
143.1 144 145 146 150 161 168 162 163 164 165	Allowance for Obsolete Inventory Interprogram Due From Assets Held for Sale Amounts To Be Provided  Total Other Current Assets Total Current Assets Non-current Assets: Fixed Assets Land Infrastructure Buildings Furniture, Equipment & Machinery- Dwellings Furniture, Equipment & Machinery - Administration Leasehold Improvements	3,706 239,126 600,000 2,758 1,290,523 - 224,450	300 DEFER 400 EQUIT 501 502 503 504 505 507	Total Liabilities  RED INFLOWS OF RESOURCES  Deferred Inflows of Resources - Pension Related Items  Y: Investment in General Fixed Assets  Contributed Capital  Project Notes (HUD)  Long-term Debt - HUD Guaranteed  Net HUD PHA Contributions  Other HUD Contributions  Other Contributions	
143.1 144 145 146 150 161 168 162 163 164 165 166	Allowance for Obsolete Inventory Interprogram Due From Assets Held for Sale Amounts To Be Provided  Total Other Current Assets Total Current Assets Non-current Assets: Fixed Assets Land Infrastructure Buildings Furniture, Equipment & Machinery- Dwellings Furniture, Equipment & Machinery - Administration Leasehold Improvements Accumulated Depreciation	3,706 239,126 600,000 2,758 1,290,523	300 DEFER 400 EQUIT 501 502 503 504 505 507 508	Total Liabilities  RED INFLOWS OF RESOURCES  Deferred Inflows of Resources - Pension Related Items  Y:  Investment in General Fixed Assets  Contributed Capital  Project Notes (HUD)  Long-term Debt - HUD Guaranteed  Net HUD PHA Contributions  Other HUD Contributions  Other Contributions  Total Contributed Capital  Net Investment in Capital Assets	1,425,461
143.1 144 145 146 150 161 168 162 163 164 165 166 167	Allowance for Obsolete Inventory Interprogram Due From Assets Held for Sale Amounts To Be Provided  Total Other Current Assets Total Current Assets Non-current Assets: Fixed Assets Land Infrastructure Buildings Furniture, Equipment & Machinery- Dwellings Furniture, Equipment & Machinery - Administration Leasehold Improvements Accumulated Depreciation Construction in Progress	3,706 239,126 600,000 2,758 1,290,523 - 224,450 - (451,436)	300 DEFER 400 EQUIT 501 502 503 504 505 507 508 508.1	Total Liabilities  RED INFLOWS OF RESOURCES  Deferred Inflows of Resources - Pension Related Items  Y:  Investment in General Fixed Assets  Contributed Capital  Project Notes (HUD)  Long-term Debt - HUD Guaranteed  Net HUD PHA Contributions  Other HUD Contributions  Other Contributions  Total Contributed Capital  Net Investment in Capital Assets  Reserved Fund Balance:	1,425,461 - - - - - - - -
143.1 144 145 146 150 161 168 162 163 164 165 166 167 160	Allowance for Obsolete Inventory Interprogram Due From Assets Held for Sale Amounts To Be Provided  Total Other Current Assets Total Current Assets  Non-current Assets: Fixed Assets Land Infrastructure Buildings Furniture, Equipment & Machinery- Dwellings Furniture, Equipment & Machinery - Administration Leasehold Improvements Accumulated Depreciation Construction in Progress Total Fixed Assets - Net of Accumulated Depreciation	3,706 239,126 600,000 2,758 1,290,523 - 224,450	300 DEFER 400 EQUIT 501 502 503 504 505 507 508	Total Liabilities  RED INFLOWS OF RESOURCES  Deferred Inflows of Resources - Pension Related Items  Y: Investment in General Fixed Assets  Contributed Capital  Project Notes (HUD)  Long-term Debt - HUD Guaranteed  Net HUD PHA Contributions  Other HUD Contributions  Other Contributions  Total Contributed Capital  Net Investment in Capital Assets  Reserved Fund Balance: Fund Balance Reserved for Encumbrances/	1,425,461
143.1 144 145 146 150 161 168 162 163 164 165 166 167 160 171	Allowance for Obsolete Inventory Interprogram Due From Assets Held for Sale Amounts To Be Provided  Total Other Current Assets Total Current Assets  Non-current Assets: Fixed Assets Land Infrastructure Buildings Furniture, Equipment & Machinery- Dwellings Furniture, Equipment & Machinery - Administration Leasehold Improvements Accumulated Depreciation Construction in Progress Total Fixed Assets - Net of Accumulated Depreciation Notes, Loans, Mortgages Receivable - Non Current	3,706 239,126 600,000 2,758 1,290,523 - 224,450 - (451,436)	300 DEFER 400 EQUIT 501 502 503 504 505 507 508 508.1	Total Liabilities  RED INFLOWS OF RESOURCES  Deferred Inflows of Resources - Pension Related Items  Y: Investment in General Fixed Assets  Contributed Capital  Project Notes (HUD)  Long-term Debt - HUD Guaranteed  Net HUD PHA Contributions Other HUD Contributions Other Contributions  Total Contributed Capital  Net Investment in Capital Assets  Reserved Fund Balance: Fund Balance Reserved for Encumbrances/ Designated Fund Balance	1,425,461
143.1 144 145 146 150 161 168 162 163 164 165 166 167 160 171 172	Allowance for Obsolete Inventory Interprogram Due From Assets Held for Sale Amounts To Be Provided  Total Other Current Assets Total Current Assets  Non-current Assets: Fixed Assets Land Infrastructure Buildings Furniture, Equipment & Machinery- Dwellings Furniture, Equipment & Machinery - Administration Leasehold Improvements Accumulated Depreciation Construction in Progress Total Fixed Assets - Net of Accumulated Depreciation Notes, Loans, Mortgages Receivable - Non Current Notes, Loans, Mortgages Receivable - Non Current - Past Due	3,706 239,126 600,000 2,758 1,290,523 - 224,450 - (451,436)	300 DEFER 400 EQUIT 501 502 503 504 505 507 508 508.1 509 510	Total Liabilities  RED INFLOWS OF RESOURCES  Deferred Inflows of Resources - Pension Related Items  Y: Investment in General Fixed Assets  Contributed Capital  Project Notes (HUD) Long-term Debt - HUD Guaranteed Net HUD PHA Contributions Other HUD Contributions Other Contributions  Total Contributed Capital  Net Investment in Capital Assets  Reserved Fund Balance: Fund Balance Reserved for Encumbrances/ Designated Fund Balance Fund Balance Reserved for Capital Activities	1,425,461
143.1 144 145 146 150 161 168 162 163 164 165 166 167 160 171 172 173	Allowance for Obsolete Inventory Interprogram Due From Assets Held for Sale Amounts To Be Provided  Total Other Current Assets Total Current Assets  Non-current Assets: Fixed Assets Land Infrastructure Buildings Furniture, Equipment & Machinery- Dwellings Furniture, Equipment & Machinery - Administration Leasehold Improvements Accumulated Depreciation Construction in Progress Total Fixed Assets - Net of Accumulated Depreciation Notes, Loans, Mortgages Receivable - Non Current Notes, Loans, Mortgages Receivable - Non Current - Past Due Grants Receivable - Non Current	3,706 239,126 600,000 2,758 1,290,523 - 224,450 - (451,436)	300 DEFER 400 EQUIT 501 502 503 504 505 507 508 508.1	Total Liabilities  RED INFLOWS OF RESOURCES  Deferred Inflows of Resources - Pension Related Items  Y: Investment in General Fixed Assets  Contributed Capital  Project Notes (HUD)  Long-term Debt - HUD Guaranteed  Net HUD PHA Contributions Other HUD Contributions Other Contributions  Total Contributed Capital  Net Investment in Capital Assets  Reserved Fund Balance: Fund Balance Reserved for Encumbrances/ Designated Fund Balance	1,425,461 - - - - - - - -
143.1 144 145 146 150 161 168 162 163 164 165 166 167 160 171 172 173 174	Allowance for Obsolete Inventory Interprogram Due From Assets Held for Sale Amounts To Be Provided  Total Other Current Assets Total Current Assets  Non-current Assets: Fixed Assets Land Infrastructure Buildings Furniture, Equipment & Machinery- Dwellings Furniture, Equipment & Machinery - Administration Leasehold Improvements Accumulated Depreciation Construction in Progress Total Fixed Assets - Net of Accumulated Depreciation Notes, Loans, Mortgages Receivable - Non Current Notes, Loans, Mortgages Receivable - Non Current Other Assets	3,706 239,126 600,000 2,758 1,290,523 - 224,450 - (451,436)	300 DEFER 400 EQUIT 501 502 503 504 505 507 508 508.1 509 510 511	Total Liabilities  RED INFLOWS OF RESOURCES  Deferred Inflows of Resources - Pension Related Items  Y: Investment in General Fixed Assets  Contributed Capital  Project Notes (HUD)  Long-term Debt - HUD Guaranteed  Net HUD PHA Contributions  Other HUD Contributions  Other Contributions  Total Contributed Capital  Net Investment in Capital Assets  Reserved Fund Balance: Fund Balance Reserved for Encumbrances/ Designated Fund Balance  Fund Balance Reserved for Capital Activities  Total Reserved Fund Balance	1,425,461
143.1 144 145 146 150 161 168 162 163 164 165 166 167 160 171 172 173	Allowance for Obsolete Inventory Interprogram Due From Assets Held for Sale Amounts To Be Provided  Total Other Current Assets Total Current Assets  Non-current Assets: Fixed Assets Land Infrastructure Buildings Furniture, Equipment & Machinery- Dwellings Furniture, Equipment & Machinery - Administration Leasehold Improvements Accumulated Depreciation Construction in Progress Total Fixed Assets - Net of Accumulated Depreciation Notes, Loans, Mortgages Receivable - Non Current Notes, Loans, Mortgages Receivable - Non Current Other Assets Investments in Joint Ventures	3,706 239,126 600,000 2,758 1,290,523 - 224,450 - (451,436) - 1,666,294	300 DEFER 400 EQUIT 501 502 503 504 505 507 508 508.1 509 510 511.1	Total Liabilities  RED INFLOWS OF RESOURCES  Deferred Inflows of Resources - Pension Related Items  Y: Investment in General Fixed Assets  Contributed Capital  Project Notes (HUD)  Long-term Debt - HUD Guaranteed  Net HUD PHA Contributions  Other HUD Contributions  Other Contributions  Total Contributed Capital  Net Investment in Capital Assets  Reserved Fund Balance: Fund Balance Reserved for Encumbrances/ Designated Fund Balance  Fund Balance Reserved for Capital Activities  Total Reserved Fund Balance  Restricted Net Position	1,425,461
143.1 144 145 146 150 161 168 162 163 164 165 166 167 160 171 172 173 174	Allowance for Obsolete Inventory Interprogram Due From Assets Held for Sale Amounts To Be Provided  Total Other Current Assets Total Current Assets Non-current Assets: Fixed Assets Land Infrastructure Buildings Furniture, Equipment & Machinery- Dwellings Furniture, Equipment & Machinery - Administration Leasehold Improvements Accumulated Depreciation Construction in Progress Total Fixed Assets - Net of Accumulated Depreciation Notes, Loans, Mortgages Receivable - Non Current Notes, Loans, Mortgages Receivable - Non Current Other Assets Investments in Joint Ventures  Total Non-Current Assets	3,706 239,126 600,000 2,758 1,290,523 - 224,450 (451,436) - 1,666,294	300 DEFER 400 EQUIT 501 502 503 504 505 507 508 508.1 509 510 511 511.1 512	Total Liabilities  RED INFLOWS OF RESOURCES  Deferred Inflows of Resources - Pension Related Items  Y: Investment in General Fixed Assets  Contributed Capital  Project Notes (HUD)  Long-term Debt - HUD Guaranteed  Net HUD PHA Contributions  Other HUD Contributions  Other Contributions  Total Contributed Capital  Net Investment in Capital Assets  Reserved Fund Balance: Fund Balance Reserved for Encumbrances/ Designated Fund Balance  Fund Balance Reserved Fund Balance  Fund Balance Reserved Fund Balance  Restricted Net Position  Undesignated Fund Balance/Retained Earnings	1,425,461
143.1 144 145 146 150 161 168 162 163 164 165 166 167 160 171 172 173 174	Allowance for Obsolete Inventory Interprogram Due From Assets Held for Sale Amounts To Be Provided  Total Other Current Assets Total Current Assets Non-current Assets: Fixed Assets Land Infrastructure Buildings Furniture, Equipment & Machinery- Dwellings Furniture, Equipment & Machinery - Administration Leasehold Improvements Accumulated Depreciation Construction in Progress Total Fixed Assets - Net of Accumulated Depreciation Notes, Loans, Mortgages Receivable - Non Current Notes, Loans, Mortgages Receivable - Non Current Other Assets Investments in Joint Ventures  Total Non-Current Assets Total Assets	3,706 239,126 600,000 2,758 1,290,523 - 224,450 - (451,436) - 1,666,294	300 DEFER 400 EQUIT 501 502 503 504 505 507 508 508.1 509 510 511.1 512 512.1	Total Liabilities  RED INFLOWS OF RESOURCES  Deferred Inflows of Resources - Pension Related Items  Y: Investment in General Fixed Assets  Contributed Capital  Project Notes (HUD)  Long-term Debt - HUD Guaranteed  Net HUD PHA Contributions  Other HUD Contributions  Other Contributions  Total Contributed Capital  Net Investment in Capital Assets  Reserved Fund Balance: Fund Balance Reserved for Encumbrances/ Designated Fund Balance  Fund Balance Reserved for Capital Activities  Total Reserved Fund Balance  Restricted Net Position  Undesignated Fund Balance/Retained Earnings  Unrestricted Net Position	1,425,461
143.1 144 145 146 150 161 168 162 163 164 165 166 167 160 171 172 173 174	Allowance for Obsolete Inventory Interprogram Due From Assets Held for Sale Amounts To Be Provided  Total Other Current Assets Total Current Assets  Non-current Assets: Fixed Assets Land Infrastructure Buildings Furniture, Equipment & Machinery- Dwellings Furniture, Equipment & Machinery - Administration Leasehold Improvements Accumulated Depreciation Construction in Progress Total Fixed Assets - Net of Accumulated Depreciation Notes, Loans, Mortgages Receivable - Non Current Notes, Loans, Mortgages Receivable - Non Current - Past Due Grants Receivable - Non Current Other Assets Investments in Joint Ventures  Total Non-Current Assets Total Assets Deferred Outflows of Resources - Pension Plan	3,706 239,126 600,000 2,758 1,290,523 - 224,450 - (451,436) - 1,666,294	300 DEFER 400 EQUIT 501 502 503 504 505 507 508 508.1 509 511 511.1 512 512.1 513	Total Liabilities  RED INFLOWS OF RESOURCES  Deferred Inflows of Resources - Pension Related Items  Y: Investment in General Fixed Assets  Contributed Capital Project Notes (HUD) Long-term Debt - HUD Guaranteed Net HUD PHA Contributions Other HUD Contributions Other Contributions  Total Contributed Capital  Net Investment in Capital Assets  Reserved Fund Balance: Fund Balance Reserved for Encumbrances/ Designated Fund Balance Fund Balance Reserved for Capital Activities  Total Reserved Fund Balance  Restricted Net Position Undesignated Fund Balance/Retained Earnings Unrestricted Net Position  Total Equity	1,425,461
143.1 144 145 146 150 161 168 162 163 164 165 166 167 160 171 172 173 174 176	Allowance for Obsolete Inventory Interprogram Due From Assets Held for Sale Amounts To Be Provided  Total Other Current Assets Total Current Assets Non-current Assets: Fixed Assets Land Infrastructure Buildings Furniture, Equipment & Machinery- Dwellings Furniture, Equipment & Machinery - Administration Leasehold Improvements Accumulated Depreciation Construction in Progress Total Fixed Assets - Net of Accumulated Depreciation Notes, Loans, Mortgages Receivable - Non Current Notes, Loans, Mortgages Receivable - Non Current Other Assets Investments in Joint Ventures  Total Non-Current Assets Total Assets	3,706 239,126 600,000 2,758 1,290,523 - 224,450 - (451,436) - 1,666,294	300 DEFER 400 EQUIT 501 502 503 504 505 507 508 508.1 509 510 511.1 512 512.1	Total Liabilities  RED INFLOWS OF RESOURCES  Deferred Inflows of Resources - Pension Related Items  Y: Investment in General Fixed Assets  Contributed Capital  Project Notes (HUD)  Long-term Debt - HUD Guaranteed  Net HUD PHA Contributions  Other HUD Contributions  Other Contributions  Total Contributed Capital  Net Investment in Capital Assets  Reserved Fund Balance: Fund Balance Reserved for Encumbrances/ Designated Fund Balance  Fund Balance Reserved for Capital Activities  Total Reserved Fund Balance  Restricted Net Position  Undesignated Fund Balance/Retained Earnings  Unrestricted Net Position	1,425,461

#### **APHA CONSOLIDATED**

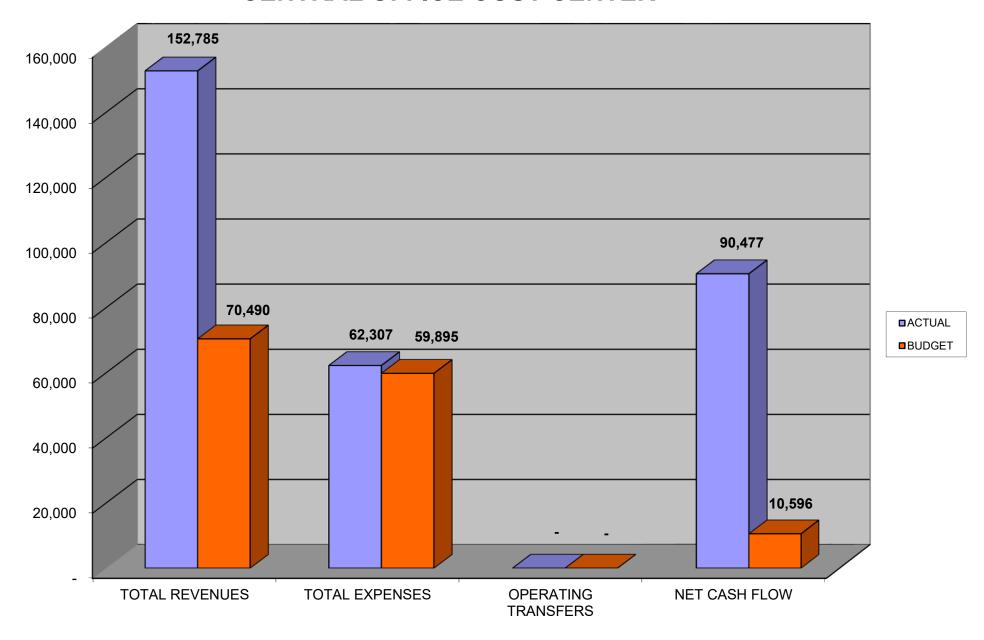
	ACCT	DESCRIPTION	CURRENT MONTH	CURRENT MONTH		% OF MTD	YEAR TO DATE	YEAR TO DATE		% OF YTD	ANNUAL	BUDGET BALANCE
ITEM	<u>#</u>	DESCRIPTION	<u>Mar-19</u>	BUDGET	DIFF	BUDGET	ACTUAL	BUDGET	<u>DIFF</u>	BUDGET	BUDGET	REMAINING
REVE	_	TING INCOME										
	3110	ATING INCOME GROSS POTENTIAL RENT	2,295	1,500	795	153%	7,442	4,500	2.942	165%	18,000	10,558
703	3422	LESS: VACANCY LOSS	2,295	(1,003)	1,003	0%	7,442	(3,009)	3,009	0%	(12,036)	(12,036)
704	0422	NET TENANT REVENUE	2,295	497	1,798	153%	7,442	1,491	5,951	165%	5,964	(1,478)
	0404											
	3401 3404	TENANT REVENUE - OTHER TENANT REVENUE - EXCESS UTILITY	341	574	(233)	59%	3,968	1,723	2,246	230%	6,890	2,922
	3430	TENANT REVENUE - MAINTENANCE	_	-	_	-	-	-	_	-	_	-
	3450	TENANT REVENUE - LATE CHARGES	_	_	_	_	_	-	_	-	_	_
	3431	NET OPERATING REVENUE	2,636	1,071	1,565	246%	11,410	3,214	8,197	355%	12,854	1,444
706	0.0.	HUD PHA OPERATING GRANT CFP	27,047	31,932	(4,885)	85%	89,653	95,796	(6,143)	94%	383,184	293,531
708		OTHER GOVERNMENT GRANTS	21,041	01,002	(4,000)	-	-	30,730	(0,140)	J + 70 -	-	230,001
711		INVESTMENT INCOME - UNRESTRICTED	1	4	(3)	22%	3	13	(9)	27%	50	47
		MANAGEMENT FEE INCOME	10,460	10,022	438	104%	31,693	30,065	1,628	105%	120,261	88,568
		BOOKKEEPING FEE INCOME	· -	-	-	-	· -	-	-	-	· -	· -
		ASSET MANAGEMENT FEE INCOME	-	-	-	-	-	-	-	-	-	-
714		FRAUD RECOVERY	-	-	-	-	-	-	-	-	-	-
715		OTHER REVENUE	11,875	13,567	(1,692)	88%	121,092	40,700	80,392	298%	162,800	41,708
720		INVESTMENT INCOME - RESTRICTED	6	8	(2)	<u>73</u> %	14	25	(11)	<u>57</u> %	100	86
700	TOTAL	REVENUES	52,025	<u>56,604</u>	(4,580)	<u>92%</u>	253,866	169,812	84,054	<u>149%</u>	679,249	425,383
OPER	RATING	G EXPENDITURES										
	ADMIN	ISTRATIVE										
911	4110	ADMINISTRATIVE SALARIES	14,476	11,629	2,847	124%	40,489	34,887	5,602	116%	139,547	99,058
	4182		3,340	3,706	(366)	90%	10,076	11,118	(1,042)	91%	44,470	34,394
	4171	AUDITING FEES	-	292	(292)	0%	-	875	(875)	0%	3,500	3,500
		MANAGEMENT FEES	2,742	2,594	148	106%	9,061	7,783	1,278	116%	31,132	22,071
		BOOKKEEPING FEES	-	-	-	-	-	-	-	-	-	-
		ADVERTISING & MARKETING	-	-	-	-	-	-	-	-	-	-
		OFFICE EXPENSE	-	-	-	-	-	-	-	-	-	-
		LEGAL EXPENSE	-	-	-	-	-	-	-	-	-	-
		TRAVEL			-			-	-	-	-	
916	4190	OTHER	5,249	6,796	(1,547)	<u>77</u> %	11,554	20,388	(8,833)	<u>57</u> %	81,550	69,996
		ADMINISTRATIVE	25,806	<u>25,017</u>	790	<u>103%</u>	71,180	75,050	(3,870)	<u>95%</u>	300,199	229,019
		IT SERVICES										
921	4210		-	-	-	-	-	-	-	-	-	-
923	4222		-	-	(500)	-	-	-	- (4.500)	-	-	-
924				500	(500)	<u>0</u> %		1,500	(1,500)	<u>0</u> %	6,000	6,000
		TENANT SERVICES		500	(500)	<u>0%</u>		1,500	(1,500)	<u>0%</u>	6,000	6,000
	UTILITI											
931		WATER	28	681	(653)	4%	798	2,043	(1,245)	39%	8,172	7,374
932	4320		738	637	101	116%	1,403	1,912	(509)	73%	7,646	6,243
933	4330	NATURAL GAS	16	14	(020)	118%	20	42	(22)	48%	168	148
938		SEWER AND OTHER	40	971	(930)	<u>4</u> %	1,168	2,912	(1,744)	<u>40</u> %	11,648	10,480
	TOTAL	UTILITIES	<u>823</u>	2,303	(1,480)	<u>36%</u>	3,388	6,909	(3,520)	<u>49%</u>	27,634	24,246

#### **APHA CONSOLIDATED**

LINE	ACCT		CURRENT MONTH	CURRENT MONTH		% OF MTD	YEAR TO DATE	YEAR TO DATE		% OF YTD	ANNUAL	BUDGET BALANCE
<u>ITEM</u>	#	DESCRIPTION ARY MAINT & OPERATIONS	<u>Mar-19</u>	BUDGET	DIFF	BUDGET	ACTUAL	BUDGET	DIFF	BUDGET	BUDGET	REMAINING
941			6,585	6,185	400	106%	20,887	18,555	2.332	113%	74,219	53.332
945	4433	EMPLOYEE BENEFITS - MAINTENANCE	2,167	2,295	(129)	94%	6,569	6,886	(317)	95%	27,545	20,976
943	4420	MATERIALS	5,639	1,597	4,043	353%	10,054	4,790	5,265	210%	19,158	9,104
		CONTRACT COSTS										
943		GARBAGE & TRASH	50	607	(557)	8%	746	1,822	(1,076)	41%	7,287	6,541
		COOLING / AIR CONDITIONING	-	200	(200)	0%	270	600	(330)	45%	2,400	2,130
		ELEVATOR MAINTENANCE	-	-	-	4000/	- 4 405	4 075	-	4000/		4.045
		LANDSCAPE & GROUNDS UNIT TURNAROUNDS	495	458	37	108%	1,485	1,375	110	108%	5,500	4,015
		ELECTRICAL	-	-	-		-	-	-	-	-	-
		PLUMBING	-	83	(83)	0%	-	250	(250)	0%	1,000	1,000
		EXTERMINATION	-	125	(125)	0%	925	375	550	247%	1,500	575
		JANITORIAL	-	-	` -	-	-	-	-	-	-	-
		ROUTINE MAINTENANCE	-	1,675	(1,675)	0%	-	5,025	(5,025)	0%	20,100	20,100
943	4430	OTHER MISCELLANEOUS CONTRACT COSTS	14,148		14,148		17,448		17,448	<u>-</u>	<u>-</u>	(17,448)
		ORDINARY MAINT & OPER	29,083	13,226	15,857	<u>220%</u>	58,384	39,677	<u> 18,707</u>	<u>147%</u>	158,709	100,325
		ECTIVE SERVICES										
	4480	PROTECTIVE SERVICES CONTRACT COSTS PROTECTIVE SERVICES OTHER	-	-	-	-	-	-	-	-	-	-
				<del></del>	<u>-</u>	<del></del>	<u>-</u>	<del></del>	<u>-</u>	<u> </u>	<u>-</u>	<u>-</u>
		PROTECTIVE SERVICES				=				= .	<u>-</u>	
961	INSURA 4510	INSURANCE	1,761	2,337	(576)	<u>75</u> %	5,429	7,012	(1,583)	77%	28,046	22,617
			1,761	2,337	(576)	75%	5,429	7,012		77%	28,046	
		INSURANCE EXPENSES	1,761	<u> </u>	(576)	1376	5,429	7,012	(1,583)	1170	20,046	22,617
		RAL EXPENSES	(4 422)	1 202	(2.424)	000/	7 504	2 075	2 700	1069/	15 500	7.016
962	4590	OTHER GENERAL EXPENSES COMPENSATED ABSENCES	(1,133)	1,292	(2,424)	-88%	7,584	3,875	3,709	196%	15,500	7,916
		PAYMENTS IN LIEU OF TAXES	-	-	-		-	-	-	-	-	-
		BAD DEBTS	26	290	(264)	9%	1,408	871	538	162%	3,483	2,075
		INTEREST EXPENSE	2,934	2,904	` 30 <sup>°</sup>	<u>101</u> %	8,827	8,711	116	<u>101</u> %	34,844	26,017
	TOTAL	GENERAL EXPENSES	1,828	4,486	(2,658)	<u>41%</u>	17,820	13,457	4,363	<u>132%</u>	53,827	36,007
969	TOTAL	OPERATING EXPENDITURES	59,301	47,868	11,433	<u>124%</u>	156,202	143,604	12,598	<u>109%</u>	<u>574,415</u>	418,213
970	CASH F	FLOW FROM OPERATIONS	(7,276)	8,736	(16,012)	<u>-83%</u>	97,664	26,209	71,456	<u>373%</u>	104,834	7,170
	OTHER	R FINANCIAL ITEMS-SOURCES & (USES)										
		OPERATING TRANSFERS IN	-	-	-	-	-	-	-	-	-	-
		OPERATING TRANSFERS OUT	-	-	-	-	-	-	-	-	-	-
		INTER-AMP EXCESS TRANSFER IN INTER AMP EXCESS TRANSFER OUT	-	-	-	-	-	-	-	-	-	-
		TRANSFERS FROM PROGRAM TO AMP	-	-	-		-	-	-	-	-	-
		GROUND LEASE	_	-	_	_	_	-	_	_	_	_
		HUD GRANTS - CAPITAL CONTRIBUTIONS	-	-	-	-	-	-	-	-	-	-
971	4610	EXTRAORDINARY MAINTENANCE	-	-	-	-	-	-	-	-	-	-
		DEPRECIATION	-	-	-	-	-	-	-	-	-	-
973	4715	HOUSING ASSISTANCE PAYMENTS	-	-	-	-	-	-	-	-	-	-
		OTHER ITEMS			<u>-</u>	<del></del>	<del>-</del>	<u> </u>		<del></del>		
		OTHER EXPENSES	<del></del>	<del></del>			<del></del>	<del></del>			<del></del>	<del></del>
		EXPENDITURES	<u>59,301</u>	47,868	11,433	<u>124%</u>	156,202	143,604	<u> 12,598</u>	<u>109%</u>	<u>574,415</u>	418,213
	DEPRE	CIATION ADD BACK				=				<u>.</u>	<u>-</u>	
	NET CA	ASH FLOW	(7,276)	<u>8,736</u>	(16,012)	<u>-83%</u>	97,664	26,209	71,456	<u>373%</u>	104,834	7,170

#### APHA CONSOLIDATED ACCOUNT DETAIL

LINE ACCT ITEM # DESCRIPTION INCOME	CURRENT MONTH <u>Mar-19</u>	CURRENT MONTH BUDGET	<u>DIFF</u>	% OF MTD BUDGET	YEAR TO DATE ACTUAL	YEAR TO DATE BUDGET	<u>DIFF</u>	% OF YTD BUDGET	ANNUAL BUDGET	BUDGET BALANCE REMAINING
HUD PHA GRANTS										
3401 CAPITAL FUND REVENUE - SOFT COSTS	-	_	-	-	-	-	-	-	-	_
3401.1 CFP CAPITAL EXPENDITURES	-	-	-	-	-	-	-	-	-	-
3410 SECTION 8 HAP INCOME	27,047	31,932	(4,885)	85%	89,653	95,796	(6,143)	94%	383,184	293,531
3410.1 ADMINISTRATIVE FEES EARNED	-	-	-	-	-	-	-	-	-	-
3410.2 PORT IN ADMINISTRATIVE FEES EARNED										
TOTAL HUD PHA GRANTS	27,047	<u>31,932</u>	<u>(4,885)</u>	<u>85%</u>	<u>89,653</u>	<u>95,796</u>	<u>(6,143)</u>	<u>94%</u>	<u>383,184</u>	<u>293,531</u>
EXPENSES										
ADMINISTRATIVE OFFICE EXPENSES										
4130 LEGAL	1,771	458	1,312	386%	1,817	1,375	442	132%	5,500	3,683
4140 STAFF TRAINING	155	250	(95)	62%	155	750	(595)	21%	3,000	2,845
4150 TRAVEL	-	417	(417)	0%	_	1,250	(1,250)	0%	5,000	5,000
4170 ACCOUNTING	400	558	(158)	72%	400	1,675	(1,275)	24%	6,700	6,300
4190 SUNDRY	1,422	2,125	(703)	67%	3,881	6,375	(2,494)	61%	25,500	21,619
4190.2 TELEPHONE/COMMUNICATIONS	980	1,250	(270)	78%	2,711	3,750	(1,039)	72%	15,000	12,289
4190.3 POSTAGE	-	333	(333)	0%	1,021	1,000	21	102%	4,000	2,979
4190 OFFICE SUPPLIES	-	521	(521)	0%	-	1,563	(1,563)	0%	6,250	6,250
4190 CONTRACT COST-COPIER/SECURITY	129	133	(4)	97%	267	400	(133)	67%	1,600	1,333
4190 EVICTION COST	-	83	(83)	0%	90	250	(160)	36%	1,000	910
4190.9 CONTRACT COST - ADMIN	392	667	(275)	<u>59</u> %	1,212	2,000	(788)	<u>61</u> %	8,000	6,788
TOTAL ADMINISTRATIVE	<u>5,249</u>	<u>6,796</u>	<u>(1,547)</u>	<u>77%</u>	<u>11,554</u>	<u> 20,388</u>	(8,833)	<u>57%</u>	<u>81,550</u>	<u>69,996</u>
TOTAL GENERAL EXPENSES										
4590 OTHER GENERAL EXPENSE	(1,133)	1,292	(2,424)	-88%	7,584	3,875	3,709	196%	15,500	7,916
4590 FSS CONTRIBUTIONS	-	-	-	-	-	-	-	-	-	-
4590.5 ASSET MANAGEMENT FEE	-	-	-	-	-	-	-	-	-	-
4590.6 OTHER FEES										
TOTAL OTHER GENERAL EXPENSES	<u>(1,133)</u>	<u>1,292</u>	(2,424)	<u>-88%</u>	<u>7,584</u>	<u>3,875</u>	<u>3,709</u>	<u>196%</u>	<u>15,500</u>	<u>7,916</u>



#### **COCC - STATEMENT OF NET POSITION**

ASSET	<u>'S</u>		LIABIL	ITIES_	
<u>-</u>	Current Assets:			Current Liabilities:	
	<u>Cash</u>		311	Bank Overdraft	-
111	Unrestricted	121,779	312	Accounts Payable <= 90 Days	2,386
115	Cash - Restricted for Payment of Current Liabilities	-	313	Accounts payable >90 Days Past Due	-
112	Cash - Restricted Mod and Development	-	321	Accrued Wage/Payroll Taxes Payable	2,686
113	Cash - Other restricted	1,124	322	Accrued Compensated Absences - Current Portion	9,809
114	Cash - Tenant Security Deposits	· -	324	Accrued Contingency Liability	-
100	Total Cash	122,903	325	Accrued Interest Payable	-
	Receivables		331	Accounts Payable - HUD PHA Programs	-
121	Accounts Receivable - PHA Projects	-	332	Accounts Payable - PHA Projects	-
122	Accounts Receivable - HUD Other Projects	-	333	Accounts Payable - Other Government	-
124	Accounts Receivable - Other Government	2,727	341	Tenant Security Deposits	-
125	Accounts Receivable - Miscellaneous	, <u>-</u>	342	Unearned Revenue	-
126	Accounts Receivable - Tenants Dwelling Rents	_	343	Current Portion of Long-term Debt - Capital Projects	-
126.1	Allowance for Doubtful Accounts - Dwelling Rents	_	344	Current Portion of Long-term Debt - Operating Borrowings	-
126.2	Allowance for Doubtful Accounts - Other	_	348	Loan Liability - Current	-
127	Notes and Mortgages Receivable - Current	_	345	Other Current Liabilities	-
128	Fraud Recovery	_	346	Accrued Liabilities - Other	-
128.1	Allowance for Doubtful Accounts - Fraud	_	347	Interprogram Due To	1,503
129	Accrued Interest Receivable	_	310	Total Current Liabilities	16,384
120	Total Receivables - Net of Allowances for doubtful accts	2,727	0.0	Non-current Liabilities:	
120	Total Receivables - Net of Allowances for doubtful doors	<u></u>	351	Long-term Debt, Net of Current - Capital Projects	_
131	Investments - Unrestricted		352	Net Pension Liability & OPEB	_
135	Investments - Office Included Investments - Restricted for Payments of Current Liabilities	-	354	Accrued Compensated Absences - Non Current	-
132	Investments - Restricted	-	355	Loan Liability - Non Current	-
142		- 724	353	Noncurrent Liabilities - Other	- 1,124
	Prepaid Expenses and Other Assets	724			1,124
143	Inventories	-	350	Total Noncurrent Liabilities	
143.1	Allowance for Obsolete Inventory	-	300	Total Liabilities	17,508
143.1 144	Allowance for Obsolete Inventory Interprogram Due From	-	300 DEFER	Total Liabilities RED INFLOWS OF RESOURCES	
143.1 144 145	Allowance for Obsolete Inventory Interprogram Due From Assets Held for Sale	- - -	300 <b>DEFER</b> 400	Total Liabilities  RED INFLOWS OF RESOURCES  Deferred Inflows of Resources - Pension Related Items	
143.1 144	Allowance for Obsolete Inventory Interprogram Due From Assets Held for Sale Amounts To Be Provided		300 <u>DEFER</u> 400 <u>EQUIT</u>	Total Liabilities  RED INFLOWS OF RESOURCES  Deferred Inflows of Resources - Pension Related Items  Y:	
143.1 144 145 146	Allowance for Obsolete Inventory Interprogram Due From Assets Held for Sale Amounts To Be Provided Total Other Current Assets	724	300 <b>DEFER</b> 400	Total Liabilities  RED INFLOWS OF RESOURCES  Deferred Inflows of Resources - Pension Related Items  Y: Investment in General Fixed Assets	
143.1 144 145	Allowance for Obsolete Inventory Interprogram Due From Assets Held for Sale Amounts To Be Provided  Total Other Current Assets Total Current Assets		300 <u>DEFER</u> 400 <u>EQUIT</u> 501	Total Liabilities  RED INFLOWS OF RESOURCES  Deferred Inflows of Resources - Pension Related Items  Y:  Investment in General Fixed Assets  Contributed Capital	
143.1 144 145 146	Allowance for Obsolete Inventory Interprogram Due From Assets Held for Sale Amounts To Be Provided  Total Other Current Assets Total Current Assets Non-current Assets:	724	300 <u>DEFER</u> 400 <u>EQUIT</u> 501 502	Total Liabilities  RED INFLOWS OF RESOURCES  Deferred Inflows of Resources - Pension Related Items  Y: Investment in General Fixed Assets  Contributed Capital  Project Notes (HUD)	
143.1 144 145 146 150	Allowance for Obsolete Inventory Interprogram Due From Assets Held for Sale Amounts To Be Provided  Total Other Current Assets Total Current Assets Non-current Assets: Fixed Assets	724 126,354	300 DEFERI 400 EQUIT 501 502 503	Total Liabilities  RED INFLOWS OF RESOURCES  Deferred Inflows of Resources - Pension Related Items  Y:  Investment in General Fixed Assets  Contributed Capital  Project Notes (HUD)  Long-term Debt - HUD Guaranteed	
143.1 144 145 146 150	Allowance for Obsolete Inventory Interprogram Due From Assets Held for Sale Amounts To Be Provided  Total Other Current Assets Total Current Assets  Non-current Assets: Fixed Assets Land	724 126,354 500,000	300 DEFERI 400 EQUIT 501 502 503 504	Total Liabilities  RED INFLOWS OF RESOURCES  Deferred Inflows of Resources - Pension Related Items Y: Investment in General Fixed Assets  Contributed Capital  Project Notes (HUD)  Long-term Debt - HUD Guaranteed  Net HUD PHA Contributions	
143.1 144 145 146 150 161 168	Allowance for Obsolete Inventory Interprogram Due From Assets Held for Sale Amounts To Be Provided  Total Other Current Assets Total Current Assets  Non-current Assets:  Fixed Assets Land Infrastructure	724 126,354 500,000 2,758	300 DEFERI 400 EQUIT 501 502 503 504 505	Total Liabilities  RED INFLOWS OF RESOURCES  Deferred Inflows of Resources - Pension Related Items  Y: Investment in General Fixed Assets  Contributed Capital  Project Notes (HUD)  Long-term Debt - HUD Guaranteed  Net HUD PHA Contributions  Other HUD Contributions	
143.1 144 145 146 150 161 168 162	Allowance for Obsolete Inventory Interprogram Due From Assets Held for Sale Amounts To Be Provided  Total Other Current Assets Total Current Assets  Non-current Assets:  Fixed Assets Land Infrastructure Buildings	724 126,354 500,000	300  DEFERI 400  EQUIT 501  502 503 504 505 507	Total Liabilities  RED INFLOWS OF RESOURCES  Deferred Inflows of Resources - Pension Related Items  Y: Investment in General Fixed Assets  Contributed Capital  Project Notes (HUD)  Long-term Debt - HUD Guaranteed  Net HUD PHA Contributions  Other HUD Contributions  Other Contributions	
143.1 144 145 146 150 161 168 162 163	Allowance for Obsolete Inventory Interprogram Due From Assets Held for Sale Amounts To Be Provided  Total Other Current Assets Total Current Assets Non-current Assets: Fixed Assets Land Infrastructure Buildings Furniture, Equipment & Machinery- Dwellings	724 126,354 500,000 2,758 43,659	300 DEFERI 400 EQUIT 501 502 503 504 505	Total Liabilities  RED INFLOWS OF RESOURCES  Deferred Inflows of Resources - Pension Related Items  Y: Investment in General Fixed Assets  Contributed Capital  Project Notes (HUD)  Long-term Debt - HUD Guaranteed  Net HUD PHA Contributions  Other HUD Contributions	
143.1 144 145 146 150 161 168 162 163 164	Allowance for Obsolete Inventory Interprogram Due From Assets Held for Sale Amounts To Be Provided  Total Other Current Assets Total Current Assets Non-current Assets: Fixed Assets Land Infrastructure Buildings Furniture, Equipment & Machinery- Dwellings Furniture, Equipment & Machinery - Administration	724 126,354 500,000 2,758	300 DEFERI 400 EQUIT 501 502 503 504 505 507 508	Total Liabilities  RED INFLOWS OF RESOURCES  Deferred Inflows of Resources - Pension Related Items  Y: Investment in General Fixed Assets  Contributed Capital  Project Notes (HUD)  Long-term Debt - HUD Guaranteed  Net HUD PHA Contributions  Other HUD Contributions  Other Contributions  Total Contributed Capital	17,508
143.1 144 145 146 150 161 168 162 163 164 165	Allowance for Obsolete Inventory Interprogram Due From Assets Held for Sale Amounts To Be Provided  Total Other Current Assets Total Current Assets Non-current Assets: Fixed Assets Land Infrastructure Buildings Furniture, Equipment & Machinery- Dwellings Furniture, Equipment & Machinery - Administration Leasehold Improvements	724 126,354 500,000 2,758 43,659 - 176,236	300  DEFERI 400  EQUIT 501  502 503 504 505 507	Total Liabilities  RED INFLOWS OF RESOURCES  Deferred Inflows of Resources - Pension Related Items  Y: Investment in General Fixed Assets  Contributed Capital  Project Notes (HUD)  Long-term Debt - HUD Guaranteed  Net HUD PHA Contributions  Other HUD Contributions  Other Contributions	
143.1 144 145 146 150 161 168 162 163 164 165 166	Allowance for Obsolete Inventory Interprogram Due From Assets Held for Sale Amounts To Be Provided  Total Other Current Assets Total Current Assets Non-current Assets: Fixed Assets Land Infrastructure Buildings Furniture, Equipment & Machinery- Dwellings Furniture, Equipment & Machinery - Administration Leasehold Improvements Accumulated Depreciation	724 126,354 500,000 2,758 43,659	300 DEFERI 400 EQUIT 501 502 503 504 505 507 508	Total Liabilities  RED INFLOWS OF RESOURCES  Deferred Inflows of Resources - Pension Related Items  Y:  Investment in General Fixed Assets  Contributed Capital  Project Notes (HUD)  Long-term Debt - HUD Guaranteed  Net HUD PHA Contributions  Other HUD Contributions  Other Contributions  Total Contributed Capital  Net Investment in Capital Assets	17,508
143.1 144 145 146 150 161 168 162 163 164 165	Allowance for Obsolete Inventory Interprogram Due From Assets Held for Sale Amounts To Be Provided  Total Other Current Assets Total Current Assets Non-current Assets: Fixed Assets Land Infrastructure Buildings Furniture, Equipment & Machinery- Dwellings Furniture, Equipment & Machinery - Administration Leasehold Improvements	724 126,354 500,000 2,758 43,659 - 176,236 - (95,200)	300 DEFER! 400 EQUIT: 501 502 503 504 505 507 508 508.1	Total Liabilities  RED INFLOWS OF RESOURCES  Deferred Inflows of Resources - Pension Related Items  Y:  Investment in General Fixed Assets  Contributed Capital  Project Notes (HUD)  Long-term Debt - HUD Guaranteed  Net HUD PHA Contributions  Other HUD Contributions  Other Contributions  Total Contributed Capital  Net Investment in Capital Assets  Reserved Fund Balance:	17,508
143.1 144 145 146 150 161 168 162 163 164 165 166 167 160	Allowance for Obsolete Inventory Interprogram Due From Assets Held for Sale Amounts To Be Provided  Total Other Current Assets Total Current Assets Non-current Assets: Fixed Assets Land Infrastructure Buildings Furniture, Equipment & Machinery- Dwellings Furniture, Equipment & Machinery - Administration Leasehold Improvements Accumulated Depreciation	724 126,354 500,000 2,758 43,659 - 176,236	300 DEFERI 400 EQUIT 501 502 503 504 505 507 508	Total Liabilities  RED INFLOWS OF RESOURCES  Deferred Inflows of Resources - Pension Related Items  Y:  Investment in General Fixed Assets  Contributed Capital  Project Notes (HUD)  Long-term Debt - HUD Guaranteed  Net HUD PHA Contributions  Other HUD Contributions  Other Contributions  Total Contributed Capital  Net Investment in Capital Assets	17,508
143.1 144 145 146 150 161 168 162 163 164 165 166 167	Allowance for Obsolete Inventory Interprogram Due From Assets Held for Sale Amounts To Be Provided  Total Other Current Assets Total Current Assets Non-current Assets: Fixed Assets Land Infrastructure Buildings Furniture, Equipment & Machinery- Dwellings Furniture, Equipment & Machinery - Administration Leasehold Improvements Accumulated Depreciation Construction in Progress	724 126,354 500,000 2,758 43,659 - 176,236 - (95,200)	300 DEFER! 400 EQUIT: 501 502 503 504 505 507 508 508.1	Total Liabilities  RED INFLOWS OF RESOURCES  Deferred Inflows of Resources - Pension Related Items  Y:  Investment in General Fixed Assets  Contributed Capital  Project Notes (HUD)  Long-term Debt - HUD Guaranteed  Net HUD PHA Contributions  Other HUD Contributions  Other Contributions  Total Contributed Capital  Net Investment in Capital Assets  Reserved Fund Balance:	17,508
143.1 144 145 146 150 161 168 162 163 164 165 166 167 160 171 172	Allowance for Obsolete Inventory Interprogram Due From Assets Held for Sale Amounts To Be Provided  Total Other Current Assets Total Current Assets  Non-current Assets: Fixed Assets Land Infrastructure Buildings Furniture, Equipment & Machinery- Dwellings Furniture, Equipment & Machinery - Administration Leasehold Improvements Accumulated Depreciation Construction in Progress Total Fixed Assets - Net of Accumulated Depreciation	724 126,354 500,000 2,758 43,659 - 176,236 - (95,200)	300 DEFERI 400 EQUIT' 501 502 503 504 505 507 508 508.1 509 510	Total Liabilities  RED INFLOWS OF RESOURCES  Deferred Inflows of Resources - Pension Related Items  Y: Investment in General Fixed Assets  Contributed Capital  Project Notes (HUD)  Long-term Debt - HUD Guaranteed  Net HUD PHA Contributions  Other HUD Contributions  Other Contributions  Total Contributed Capital  Net Investment in Capital Assets  Reserved Fund Balance: Fund Balance Reserved for Encumbrances/	17,508
143.1 144 145 146 150 161 168 162 163 164 165 166 167 160 171	Allowance for Obsolete Inventory Interprogram Due From Assets Held for Sale Amounts To Be Provided  Total Other Current Assets Total Current Assets  Non-current Assets: Fixed Assets Land Infrastructure Buildings Furniture, Equipment & Machinery- Dwellings Furniture, Equipment & Machinery - Administration Leasehold Improvements Accumulated Depreciation Construction in Progress Total Fixed Assets - Net of Accumulated Depreciation Notes, Loans, Mortgages Receivable - Non Current	724 126,354 500,000 2,758 43,659 - 176,236 - (95,200)	300 DEFERI 400 EQUIT 501 502 503 504 505 507 508 508.1	Total Liabilities  RED INFLOWS OF RESOURCES  Deferred Inflows of Resources - Pension Related Items  Y: Investment in General Fixed Assets  Contributed Capital  Project Notes (HUD)  Long-term Debt - HUD Guaranteed  Net HUD PHA Contributions  Other HUD Contributions  Other Contributions  Total Contributed Capital  Net Investment in Capital Assets  Reserved Fund Balance: Fund Balance Reserved for Encumbrances/ Designated Fund Balance	17,508
143.1 144 145 146 150 161 168 162 163 164 165 166 167 160 171 172	Allowance for Obsolete Inventory Interprogram Due From Assets Held for Sale Amounts To Be Provided  Total Other Current Assets Total Current Assets  Non-current Assets:  Fixed Assets Land Infrastructure Buildings Furniture, Equipment & Machinery- Dwellings Furniture, Equipment & Machinery - Administration Leasehold Improvements Accumulated Depreciation Construction in Progress Total Fixed Assets - Net of Accumulated Depreciation Notes, Loans, Mortgages Receivable - Non Current Notes, Loans, Mortgages Receivable - Non Current - Past Due	724 126,354 500,000 2,758 43,659 - 176,236 - (95,200) - 627,453	300 DEFERI 400 EQUIT' 501 502 503 504 505 507 508 508.1 509 510	Total Liabilities  RED INFLOWS OF RESOURCES  Deferred Inflows of Resources - Pension Related Items  Y: Investment in General Fixed Assets  Contributed Capital  Project Notes (HUD)  Long-term Debt - HUD Guaranteed  Net HUD PHA Contributions  Other HUD Contributions  Other Contributions  Total Contributed Capital  Net Investment in Capital Assets  Reserved Fund Balance: Fund Balance Reserved for Encumbrances/ Designated Fund Balance Fund Balance Reserved for Capital Activities	17,508
143.1 144 145 146 150 161 168 162 163 164 165 166 167 160 171 172 173	Allowance for Obsolete Inventory Interprogram Due From Assets Held for Sale Amounts To Be Provided  Total Other Current Assets Total Current Assets  Non-current Assets:  Fixed Assets Land Infrastructure Buildings Furniture, Equipment & Machinery- Dwellings Furniture, Equipment & Machinery - Administration Leasehold Improvements Accumulated Depreciation Construction in Progress Total Fixed Assets - Net of Accumulated Depreciation Notes, Loans, Mortgages Receivable - Non Current Notes, Loans, Mortgages Receivable - Non Current - Past Due Grants Receivable - Non Current	724 126,354 500,000 2,758 43,659 - 176,236 - (95,200) - 627,453	300 DEFERI 400 EQUIT' 501 502 503 504 505 507 508 508.1 509 510	Total Liabilities  RED INFLOWS OF RESOURCES  Deferred Inflows of Resources - Pension Related Items  Y: Investment in General Fixed Assets  Contributed Capital  Project Notes (HUD)  Long-term Debt - HUD Guaranteed  Net HUD PHA Contributions  Other HUD Contributions  Other Contributions  Total Contributed Capital  Net Investment in Capital Assets  Reserved Fund Balance: Fund Balance Reserved for Encumbrances/ Designated Fund Balance Fund Balance Reserved for Capital Activities	17,508
143.1 144 145 146 150 161 168 162 163 164 165 166 167 160 171 172 173 174	Allowance for Obsolete Inventory Interprogram Due From Assets Held for Sale Amounts To Be Provided  Total Other Current Assets Total Current Assets  Non-current Assets:  Fixed Assets Land Infrastructure Buildings Furniture, Equipment & Machinery- Dwellings Furniture, Equipment & Machinery - Administration Leasehold Improvements Accumulated Depreciation Construction in Progress Total Fixed Assets - Net of Accumulated Depreciation Notes, Loans, Mortgages Receivable - Non Current Notes, Loans, Mortgages Receivable - Non Current - Past Due Grants Receivable - Non Current Other Assets	724 126,354 500,000 2,758 43,659 - 176,236 - (95,200) - 627,453	300 DEFER! 400 EQUIT' 501  502 503 504 505 507 508  508.1  509 510 511	Total Liabilities  RED INFLOWS OF RESOURCES  Deferred Inflows of Resources - Pension Related Items  Y: Investment in General Fixed Assets  Contributed Capital  Project Notes (HUD)  Long-term Debt - HUD Guaranteed  Net HUD PHA Contributions  Other HUD Contributions  Other Contributions  Total Contributed Capital  Net Investment in Capital Assets  Reserved Fund Balance: Fund Balance Reserved for Encumbrances/ Designated Fund Balance  Fund Balance Reserved for Capital Activities  Total Reserved Fund Balance	17,508
143.1 144 145 146 150 161 168 162 163 164 165 166 167 160 171 172 173 174	Allowance for Obsolete Inventory Interprogram Due From Assets Held for Sale Amounts To Be Provided  Total Other Current Assets Total Current Assets  Non-current Assets:  Fixed Assets Land Infrastructure Buildings Furniture, Equipment & Machinery- Dwellings Furniture, Equipment & Machinery - Administration Leasehold Improvements Accumulated Depreciation Construction in Progress Total Fixed Assets - Net of Accumulated Depreciation Notes, Loans, Mortgages Receivable - Non Current Notes, Loans, Mortgages Receivable - Non Current Other Assets Investments in Joint Ventures	724 126,354 500,000 2,758 43,659 - 176,236 - (95,200) - 627,453	300 DEFERI 400 EQUIT' 501 502 503 504 505 507 508 508.1 509 510 511.1	Total Liabilities  RED INFLOWS OF RESOURCES  Deferred Inflows of Resources - Pension Related Items  Y: Investment in General Fixed Assets  Contributed Capital  Project Notes (HUD)  Long-term Debt - HUD Guaranteed  Net HUD PHA Contributions  Other HUD Contributions  Other Contributions  Total Contributed Capital  Net Investment in Capital Assets  Reserved Fund Balance: Fund Balance Reserved for Encumbrances/ Designated Fund Balance Fund Balance Reserved for Capital Activities  Total Reserved Fund Balance  Restricted Net Position	17,508
143.1 144 145 146 150 161 168 162 163 164 165 166 167 160 171 172 173 174	Allowance for Obsolete Inventory Interprogram Due From Assets Held for Sale Amounts To Be Provided  Total Other Current Assets Total Current Assets  Non-current Assets: Fixed Assets Land Infrastructure Buildings Furniture, Equipment & Machinery- Dwellings Furniture, Equipment & Machinery - Administration Leasehold Improvements Accumulated Depreciation Construction in Progress Total Fixed Assets - Net of Accumulated Depreciation Notes, Loans, Mortgages Receivable - Non Current Notes, Loans, Mortgages Receivable - Non Current Other Assets Investments in Joint Ventures  Total Non-Current Assets	724 126,354 500,000 2,758 43,659 - 176,236 - (95,200) - 627,453	300 DEFER! 400 EQUIT' 501 502 503 504 505 507 508 508.1 509 510 511 511.1 512	Total Liabilities  RED INFLOWS OF RESOURCES  Deferred Inflows of Resources - Pension Related Items  Y: Investment in General Fixed Assets  Contributed Capital  Project Notes (HUD)  Long-term Debt - HUD Guaranteed  Net HUD PHA Contributions  Other HUD Contributions  Other Contributions  Total Contributed Capital  Net Investment in Capital Assets  Reserved Fund Balance: Fund Balance Reserved for Encumbrances/ Designated Fund Balance Fund Balance Reserved For Capital Activities  Total Reserved Fund Balance  Restricted Net Position  Undesignated Fund Balance/Retained Earnings  Unrestricted Net Position	17,508
143.1 144 145 146 150 161 168 162 163 164 165 166 167 160 171 172 173 174 176	Allowance for Obsolete Inventory Interprogram Due From Assets Held for Sale Amounts To Be Provided  Total Other Current Assets Total Current Assets Non-current Assets: Fixed Assets Land Infrastructure Buildings Furniture, Equipment & Machinery- Dwellings Furniture, Equipment & Machinery - Administration Leasehold Improvements Accumulated Depreciation Construction in Progress Total Fixed Assets - Net of Accumulated Depreciation Notes, Loans, Mortgages Receivable - Non Current Notes, Loans, Mortgages Receivable - Non Current Other Assets Investments in Joint Ventures  Total Non-Current Assets Total Assets	724 126,354 500,000 2,758 43,659 - 176,236 - (95,200) - 627,453	300 DEFER! 400 EQUIT: 501 502 503 504 505 507 508 508.1 509 510 511 511.1 512 512.1	Total Liabilities  RED INFLOWS OF RESOURCES  Deferred Inflows of Resources - Pension Related Items  Y: Investment in General Fixed Assets  Contributed Capital  Project Notes (HUD)  Long-term Debt - HUD Guaranteed  Net HUD PHA Contributions  Other HUD Contributions  Other Contributions  Total Contributed Capital  Net Investment in Capital Assets  Reserved Fund Balance: Fund Balance Reserved for Encumbrances/ Designated Fund Balance  Fund Balance Reserved for Capital Activities  Total Reserved Fund Balance  Restricted Net Position  Undesignated Fund Balance/Retained Earnings	17,508

ITEM	ACCT #_	DESCRIPTION	CURRENT MONTH <u>Mar-19</u>	CURRENT MONTH BUDGET	<u>DIFF</u>	% OF MTD <u>BUDGET</u>	YEAR TO DATE <u>ACTUAL</u>	YEAR TO DATE BUDGET	<u>DIFF</u>	% OF YTD <u>BUDGET</u>	ANNUAL BUDGET	BUDGET BALANCE REMAINING
REVE	_	TING INCOME										
		GROSS POTENTIAL RENT										
703		LESS: VACANCY LOSS	-	-	-	-	-	-	_	-	-	_
	0.22	NET TENANT REVENUE				<u>0%</u>				0%		
	3110	TENANT REVENUE - OTHER				<u>U 78</u>				<u>U 78</u>		
		TENANT REVENUE - EXCESS UTILITY	-	-		-	-	_	_	_	_	_
	3690	TENANT REVENUE - MAINTENANCE	_	_	_	-	-	_	_	_	_	_
703		NET OPERATING REVENUE			_				_			
706		HUD PHA OPERATING GRANT CFP / S8										
708		OTHER GOVERNMENT GRANTS	_	_	_	_	-	_	_	_	_	_
711		INVESTMENT INCOME - UNRESTRICTED	-	-	_	-	-	-	_	-	-	-
		MANAGEMENT FEE INCOME	10,460	10,022	438	104%	31,693	30,065	1,628	105%	120,261	88,568
		BOOKKEEPING FEE INCOME	-	-	-	-	-	-	-	-	-	-
		ASSET MANAGEMENT FEE INCOME	-	-	-	-	-	-	-	-	-	-
714		FRAUD RECOVERY	-	-	-	-	-	-	-	-	-	-
715		OTHER REVENUE	11,875	13,475	(1,600)	88%	121,092	40,425	80,667	300%	161,700	40,608
720		INVESTMENT INCOME - RESTRICTED										
		REVENUES	22,335	23,497	(1,162)	<u>95%</u>	<u>152,785</u>	70,490	82,295	<u>217%</u>	281,961	<u>129,176</u>
		G EXPENDITURES										
		ISTRATIVE										
		ADMINISTRATIVE SALARIES	12,310	9,237	3,072	133%	33,436	27,712	5,724	121%	110,848	77,412
912		EBC - ADMIN	2,237	2,442	(205)	92%	6,736	7,326	(590)	92%	29,303	22,568
	41/1	AUDITING FEES	-	167	(167)	0%	-	500	(500)	0%	2,000	2,000
		MANAGEMENT FEES BOOKKEEPING FEES	-	-	-	-	-	-	-	-	-	-
		ADVERTISING & MARKETING	_	-	-	-	-	-	_	-	-	_
		OFFICE EXPENSE	_	-	-	_	_	_	_	_	_	_
		LEGAL EXPENSE	_	_	_	_	-	_	_	_	_	_
		TRAVEL	-	-	_	-	-	-	_	-	-	-
916	4190	OTHER	4,598	5,967	(1,368)	<u>77</u> %	10,445	17,900	(7,455)	<u>58</u> %	71,600	61,155
	TOTAL	ADMINISTRATIVE	19,145	17,813	1,332	<u>107%</u>	50,616	53,438	(2,821)	<u>95%</u>	213,751	163,135
	TENAN	T SERVICES				<u> </u>			-		·	
921	4210	SALARIES	-	-	-	-	-	-	-	-	-	-
923	4222	EBC - TNT SVCS	-	-	-	-	-	-	-	-	-	-
924	4230	OTHER							<u> </u>			
	TOTAL	TENANT SERVICES				<u>-</u>				<u>-</u>		
	UTILITI	ES										
931		WATER	28	8	20	366%	33	23	11	146%	91	58
932		ELECTRICITY	397	343	55	116%	788	1,028	(239)	77%	4,110	3,322
933	4330	NATURAL GAS	16	14	2	118%	20	42	(22)	48%	168	148
		SEWER AND OTHER	40	14	26	<u>286</u> %	49	42	7	<u>117</u> %	169	120
	TOTAL	UTILITIES	482	<u>378</u>	103	<u>127%</u>	<u>891</u>	<u>1,135</u>	(243)	<u>79%</u>	4,538	3,647

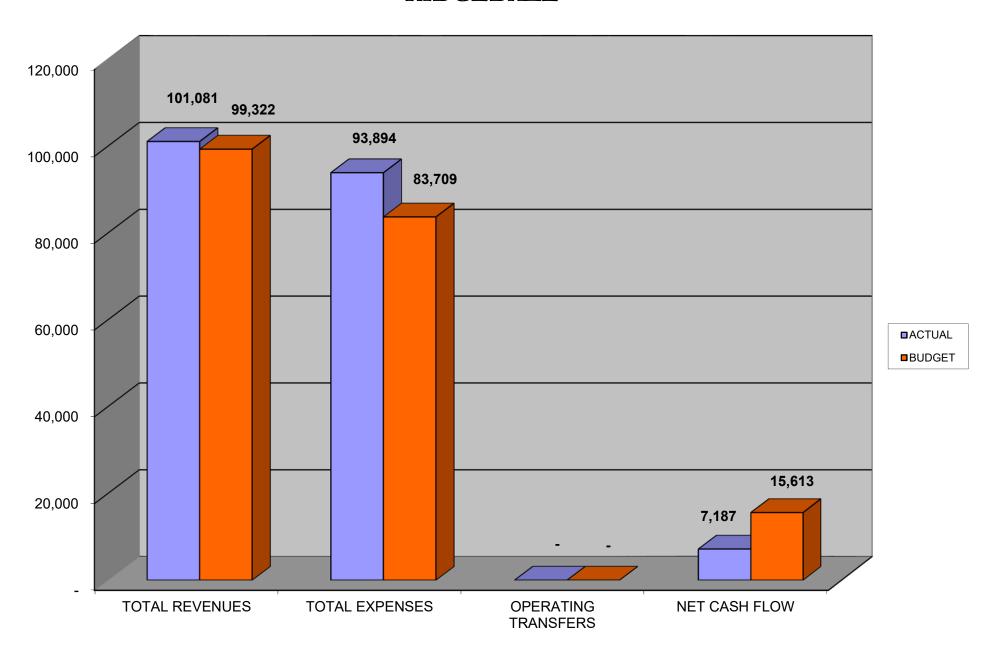
LINE			CURRENT MONTH	CURRENT		% OF MTD	YEAR TO DATE	YEAR TO DATE		% OF YTD	ANNUAL	BUDGET BALANCE
ITEM	# ORDINA	DESCRIPTION ARY MAINT & OPERATIONS	<u>Mar-19</u>	BUDGET	DIFF	BUDGET	ACTUAL	BUDGET	<u>DIFF</u>	BUDGET	BUDGET	REMAINING
941		LABOR	-	-	-	-	-	-	-	-	-	-
945		EMPLOYEE BENEFITS - MAINTENANCE	-	-	-	-	-	-	-	-	-	-
943	4420	MATERIALS	561	-	561	-	1,673	-	1,673	-	-	(1,673)
943		CONTRACT COSTS GARBAGE & TRASH	50	_	50	_	61	_	61	_	_	(61)
540		COOLING / AIR CONDITIONING	-	_	-	_	-	_	-	_	_	(01)
		ELEVATOR MAINTENANCE	-	-	-	-	_	-	-	-	-	_
		LANDSCAPE & GROUNDS	-	-	-	-	-	-	-	-	-	-
		UNIT TURNAROUNDS	-	-	-	-	-	-	-	-	-	-
		ELECTRICAL	-	-	-	-	-	-	-	-	-	-
		PLUMBING EXTERMINATION	-	-	-	-	-	-	-	-	-	-
		JANITORIAL	-	-	_		-	-		_	-	-
		ROUTINE MAINTENANCE	-	-	-	-	_	-	-	-	-	_
943	4430	OTHER MISCELLANEOUS CONTRACT COSTS	<u>-</u>									
		ORDINARY MAINT & OPER	611		611	=	1,734		1,734	=		(1,734)
		PROTECTIVE SERVICES CONTRACT COSTS	_	_	-	_	_	_	_	_	_	_
		PROTECTIVE SERVICES OTHER		<u>-</u>							<u> </u>	<u>-</u>
		PROTECTIVE SERVICES				=				=	<del></del>	<del></del>
061	INSURA	INSURANCE	724	524	200	138%	2,282	1,572	709	145%	6,289	4,007
		INSURANCE EXPENSES	724	524	200	138%	2,282	1,572	709	145%	6,289	4,007
909		RAL EXPENSES		324	200	130 /0	2,202	1,572	103	143/0	0,209	4,007
962		OTHER GENERAL EXPENSES	(1,133)	1,250	(2,383)	-91%	6,784	3,750	3,034	181%	15,000	8,216
		COMPENSATED ABSENCES PAYMENTS IN LIEU OF TAXES	-	-	-	-	-	-	-	-	-	-
		BAD DEBTS	-	-	-	-	-	-	-	-	-	-
		INTEREST EXPENSE	-	-	-	-	_	-	-	-	-	_
	TOTAL	GENERAL EXPENSES	(1,133)	1,250	(2,383)	- <u>91</u> %	6,784	3,750	3,034	<u>181</u> %	15,000	8,216
969	TOTAL	OPERATING EXPENDITURES	19,830	19,965	(135)	<u>99%</u>	62,307	59,895	2,413	<u>104%</u>	239,578	177,271
970	CASH F	FLOW FROM OPERATIONS	2,505	3,532	(1,027)	<u>71%</u>	90,477	10,596	79,882	<u>854%</u>	42,383	(48,094)
	OTHER	FINANCIAL ITEMS-SOURCES & (USES)										
		OPERATING TRANSFERS IN	-	-	-	-	-	-	-	-	-	-
		OPERATING TRANSFERS OUT INTER-AMP EXCESS TRANSFER IN	-	-	-	-	-	-	-	-	-	-
		INTER AMP EXCESS TRANSFER OUT	-	-	-		-	-		-	-	-
		TRANSFERS FROM PROGRAM TO AMP	-	-	-	-	_	-	-	_	_	_
		GROUND LEASE	-	-	-	-	-	-	-	-	-	-
		HUD GRANTS - CAPITAL CONTRIBUTIONS	-	-	-	-	-	-	-	-	-	-
971	4610	EXTRAORDINARY MAINTENANCE	-	-	-	-	-	-	-	-	-	-
073	1715	DEPRECIATION HOUSING ASSISTANCE PAYMENTS	-	-	-	-	-	-	-	-	-	-
313	4713	OTHER ITEMS - TRANS TO RESERVES	-	-	-		-	-		-	-	-
	TOTAL	OTHER EXPENSES										
900		EXPENDITURES	19,830	19,965	(135)	99%	62,307	59,895	2,413	104 <u>%</u>	239,578	177,271
550		CIATION ADD BACK				<del>55/0</del>				<u>/0</u>		
		ASH FLOW	2,505	3,532	(1,027)	<u>71%</u>	90,477	10,596	79,882	<u>854%</u>	42,383	(48,094)

12

LINE ACCT ITEM # DESCRIPTION INCOME	CURRENT MONTH <u>Mar-19</u>	CURRENT MONTH BUDGET	<u>DIFF</u>	% OF MTD BUDGET	YEAR TO DATE ACTUAL	YEAR TO DATE BUDGET	<u>DIFF</u>	% OF YTD BUDGET	ANNUAL BUDGET	BUDGET BALANCE REMAINING
HUD PHA GRANTS										
3401 CAPITAL FUND REVENUE - SOFT COSTS	_	_	_	_	_	_	_	_	_	_
3401.1 CFP CAPITAL EXPENDITURES	_	-	-	_	-	-	_	_	-	_
3410 SECTION 8 HAP INCOME	-	-	-	-	-	-	-	-	-	-
3410.1 ADMINISTRATIVE FEES EARNED	-	-	-	-	-	-	-	-	-	-
3410.2 PORT IN ADMINISTRATIVE FEES EARNED										
TOTAL HUD PHA GRANTS				<u>-</u>				<u>-</u>		
EXPENSES										
ADMINISTRATIVE OFFICE EXPENSES										
4130 LEGAL	1,771	417	(1,354)	425%	1,817	1,250	(567)	145%	5,000	3,183
4140 STAFF TRAINING	155	208	53	74%	155	625	470	25%	2,500	2,345
4150 TRAVEL	-	375	375	0%	-	1,125	1,125	0%	4,500	4,500
4170 ACCOUNTING	150	292	142	51%	150	875	725	17%	3,500	3,350
4190 SUNDRY	1,422	2,083	661	68%	3,838	6,250	2,412	61%	25,000	21,162
4190.2 TELEPHONE/COMMUNICATIONS	872	1,125	253	77%	2,377	3,375	998	70%	13,500	11,123
4190.3 POSTAGE	-	208	208	0%	1,021	625	(396)	163%	2,500	1,479
4190 OFFICE SUPPLIES	-	500	500	0%	-	1,500	1,500	0%	6,000	6,000
4190 CONTRACT COST-COPIER/SECURITY	129	133	4	97%	267	400	133	67%	1,600	1,333
4190 EVICTION COST	-	-	-	-	-	-	-	-	-	-
4190.9 CONTRACT COST - ADMIN	100	625	525	<u>16</u> %	820	1,875	1,055	<u>44</u> %	7,500	6,680
TOTAL ADMINISTRATIVE	4,598	<u>5,967</u>	1,368	<u>77%</u>	<u>10,445</u>	<u>17,900</u>	<u>7,455</u>	<u>58%</u>	<u>71,600</u>	<u>61,155</u>
TOTAL GENERAL EXPENSES										
4590 OTHER GENERAL EXPENSE	(1,133)	1,250	2,383	-91%	6,784	3,750	(3,034)	181%	15,000	8,216
4590 FSS CONTRIBUTIONS	-	-	-	-	-	-	-	-	-	-
4590.5 ASSET MANAGEMENT FEE	-	-	-	-	-	-	-	-	-	-
4590.6 OTHER FEES										
TOTAL OTHER GENERAL EXPENSES	(1,133)	1,250	2,383	<u>-91%</u>	6,784	3,750	(3,034)	<u>181%</u>	<u>15,000</u>	8,216

13

#### **RIDGEDALE**



#### **RIDGEDALE - STATEMENT OF NET POSITION**

ASSET	<u>rs</u>		LIABIL	<u>LITIES</u>	
	Current Assets:			Current Liabilities:	
	<u>Cash</u>		311	Bank Overdraft	-
111	Unrestricted	7,009	312	Accounts Payable <= 90 Days	-
115	Cash - Restricted for Payment of Current Liabilities	-	313	Accounts payable >90 Days Past Due	-
112	Cash - Restricted Mod and Development	-	321	Accrued Wage/Payroll Taxes Payable	4,245
113	Cash - Other restricted	95,611	322	Accrued Compensated Absences - Current Portion	7,415
114	Cash - Tenant Security Deposits	5,780	324	Accrued Contingency Liability	-
100	Total Cash	108,399	325	Accrued Interest Payable	-
	Receivables		331	Accounts Payable - HUD PHA Programs	-
121	Accounts Receivable - PHA Projects	-	332	Accounts Payable - PHA Projects	-
122	Accounts Receivable - HUD Other Projects	-	333	Accounts Payable - Other Government	-
124	Accounts Receivable - Other Government	-	341	Tenant Security Deposits	5,780
125	Accounts Receivable - Miscellaneous	-	342	Unearned Revenue	181
126	Accounts Receivable - Tenants Dwelling Rents	1,983	343	Current Portion of Long-term Debt - Capital Projects	23,768
126.1	Allowance for Doubtful Accounts - Dwelling Rents	(592)	344	Current Portion of Long-term Debt - Operating Borrowings	
126.2	Allowance for Doubtful Accounts - Other	-	348	Loan Liability - Current	_
127	Notes and Mortgages Receivable - Current	_	345	Other Current Liabilities	_
128	Fraud Recovery	_	346	Accrued Liabilities - Other	_
120	Allowance for Doubtful Accounts - Fraud	_	347	Interprogram Due To	_
129	Accrued Interest Receivable	_	310	Total Current Liabilities	41,389
120	Total Receivables - Net of Allowances for doubtful accts	1,391	010	Non-current Liabilities:	41,000
120	Total Necelvables - Net of Allowalices for doubtful accts	1,001	351	Long-term Debt, Net of Current - Capital Projects	1,364,946
131	Investments - Unrestricted		352	Net Pension Liability & OPEB	1,304,940
135	Investments - Restricted for Payments of Current Liabilities	-	354	· · · · · · · · · · · · · · · · · · ·	1 610
	•	-	354 355	Accrued Compensated Absences - Non Current	1,618
132	Investments - Restricted			Loan Liability - Non Current	-
142	Prepaid Expenses and Other Assets	1,478	353	Noncurrent Liabilities - Other	<del></del>
143	Inventories	-	350	Total Noncurrent Liabilities	1,366,564
143.1	Allowance for Obsolete Inventory		300	Total Liabilities	1,366,564 1,407,954
143.1 144	Allowance for Obsolete Inventory Interprogram Due From	1,503	300 <u>DEFER</u>	Total Liabilities  RED INFLOWS OF RESOURCES	
143.1 144 145	Allowance for Obsolete Inventory Interprogram Due From Assets Held for Sale		300 <u>DEFER</u> 400	Total Liabilities  RED INFLOWS OF RESOURCES  Deferred Inflows of Resources - Pension Related Items	
143.1 144	Allowance for Obsolete Inventory Interprogram Due From Assets Held for Sale Amounts To Be Provided	1,503 - 	300 <u>DEFER</u> 400 <u>EQUIT</u>	Total Liabilities  RED INFLOWS OF RESOURCES  Deferred Inflows of Resources - Pension Related Items  Y:	
143.1 144 145 146	Allowance for Obsolete Inventory Interprogram Due From Assets Held for Sale Amounts To Be Provided Total Other Current Assets	1,503 - - - <b>2,982</b>	300 <u>DEFER</u> 400	Total Liabilities  RED INFLOWS OF RESOURCES  Deferred Inflows of Resources - Pension Related Items  Y: Investment in General Fixed Assets	
143.1 144 145	Allowance for Obsolete Inventory Interprogram Due From Assets Held for Sale Amounts To Be Provided  Total Other Current Assets Total Current Assets	1,503 - 	300 <u>DEFER</u> 400 <u>EQUIT</u> 501	Total Liabilities  RED INFLOWS OF RESOURCES  Deferred Inflows of Resources - Pension Related Items  Y: Investment in General Fixed Assets  Contributed Capital	
143.1 144 145 146	Allowance for Obsolete Inventory Interprogram Due From Assets Held for Sale Amounts To Be Provided  Total Other Current Assets Total Current Assets Non-current Assets:	1,503 - - - <b>2,982</b>	300 <u>DEFER</u> 400 <u>EQUIT</u> 501	Total Liabilities  RED INFLOWS OF RESOURCES  Deferred Inflows of Resources - Pension Related Items  Y:  Investment in General Fixed Assets  Contributed Capital  Project Notes (HUD)	
143.1 144 145 146	Allowance for Obsolete Inventory Interprogram Due From Assets Held for Sale Amounts To Be Provided  Total Other Current Assets Total Current Assets	1,503 - - - - - - - - - - - - - - - - - - -	300 DEFER 400 EQUIT 501 502 503	Total Liabilities  RED INFLOWS OF RESOURCES  Deferred Inflows of Resources - Pension Related Items  Y:  Investment in General Fixed Assets  Contributed Capital  Project Notes (HUD)  Long-term Debt - HUD Guaranteed	
143.1 144 145 146 150	Allowance for Obsolete Inventory Interprogram Due From Assets Held for Sale Amounts To Be Provided  Total Other Current Assets Total Current Assets  Non-current Assets:  Fixed Assets Land	1,503 - - - <b>2,982</b>	300 <u>DEFER</u> 400 <u>EQUIT</u> 501 502 503 504	Total Liabilities  RED INFLOWS OF RESOURCES  Deferred Inflows of Resources - Pension Related Items  Y:  Investment in General Fixed Assets  Contributed Capital  Project Notes (HUD)  Long-term Debt - HUD Guaranteed  Net HUD PHA Contributions	
143.1 144 145 146 150	Allowance for Obsolete Inventory Interprogram Due From Assets Held for Sale Amounts To Be Provided  Total Other Current Assets Total Current Assets Non-current Assets: Fixed Assets	1,503 - - - - - - - - - - - - - - - - - - -	300 DEFER 400 EQUIT 501 502 503 504 505	Total Liabilities  RED INFLOWS OF RESOURCES  Deferred Inflows of Resources - Pension Related Items  Y: Investment in General Fixed Assets  Contributed Capital  Project Notes (HUD)  Long-term Debt - HUD Guaranteed  Net HUD PHA Contributions  Other HUD Contributions	
143.1 144 145 146 150 161 168 162	Allowance for Obsolete Inventory Interprogram Due From Assets Held for Sale Amounts To Be Provided  Total Other Current Assets Total Current Assets  Non-current Assets:  Fixed Assets Land Infrastructure Buildings	1,503 - - - - - - - - - - - - - - - - - - -	300 DEFER 400 EQUIT 501 502 503 504 505 507	Total Liabilities  RED INFLOWS OF RESOURCES  Deferred Inflows of Resources - Pension Related Items  Y: Investment in General Fixed Assets  Contributed Capital  Project Notes (HUD)  Long-term Debt - HUD Guaranteed  Net HUD PHA Contributions  Other HUD Contributions  Other Contributions	
143.1 144 145 146 150	Allowance for Obsolete Inventory Interprogram Due From Assets Held for Sale Amounts To Be Provided  Total Other Current Assets Total Current Assets  Non-current Assets: Fixed Assets Land Infrastructure	1,503 - - 2,982 112,772	300 DEFER 400 EQUIT 501 502 503 504 505	Total Liabilities  RED INFLOWS OF RESOURCES  Deferred Inflows of Resources - Pension Related Items  Y: Investment in General Fixed Assets  Contributed Capital  Project Notes (HUD)  Long-term Debt - HUD Guaranteed  Net HUD PHA Contributions  Other HUD Contributions	
143.1 144 145 146 150 161 168 162	Allowance for Obsolete Inventory Interprogram Due From Assets Held for Sale Amounts To Be Provided  Total Other Current Assets Total Current Assets  Non-current Assets:  Fixed Assets Land Infrastructure Buildings	1,503 - - 2,982 112,772	300 DEFER 400 EQUIT 501 502 503 504 505 507	Total Liabilities  RED INFLOWS OF RESOURCES  Deferred Inflows of Resources - Pension Related Items  Y: Investment in General Fixed Assets  Contributed Capital  Project Notes (HUD)  Long-term Debt - HUD Guaranteed  Net HUD PHA Contributions  Other HUD Contributions  Other Contributions	
143.1 144 145 146 150 161 168 162 163	Allowance for Obsolete Inventory Interprogram Due From Assets Held for Sale Amounts To Be Provided  Total Other Current Assets Total Current Assets  Non-current Assets:  Fixed Assets Land Infrastructure Buildings Furniture, Equipment & Machinery- Dwellings	1,503 - - 2,982 112,772 100,000 - 1,246,864	300 DEFER 400 EQUIT 501 502 503 504 505 507	Total Liabilities  RED INFLOWS OF RESOURCES  Deferred Inflows of Resources - Pension Related Items  Y: Investment in General Fixed Assets  Contributed Capital  Project Notes (HUD)  Long-term Debt - HUD Guaranteed  Net HUD PHA Contributions  Other HUD Contributions  Other Contributions	
143.1 144 145 146 150 161 168 162 163 164	Allowance for Obsolete Inventory Interprogram Due From Assets Held for Sale Amounts To Be Provided  Total Other Current Assets Total Current Assets  Non-current Assets: Fixed Assets Land Infrastructure Buildings Furniture, Equipment & Machinery- Dwellings Furniture, Equipment & Machinery - Administration	1,503 - - 2,982 112,772 100,000 - 1,246,864	300 DEFER 400 EQUIT 501 502 503 504 505 507 508	Total Liabilities  RED INFLOWS OF RESOURCES  Deferred Inflows of Resources - Pension Related Items  Y: Investment in General Fixed Assets  Contributed Capital  Project Notes (HUD)  Long-term Debt - HUD Guaranteed  Net HUD PHA Contributions  Other HUD Contributions  Other Contributions  Total Contributed Capital	1,407,954
143.1 144 145 146 150 161 168 162 163 164 165	Allowance for Obsolete Inventory Interprogram Due From Assets Held for Sale Amounts To Be Provided  Total Other Current Assets Total Current Assets  Non-current Assets:  Fixed Assets Land Infrastructure Buildings Furniture, Equipment & Machinery- Dwellings Furniture, Equipment & Machinery - Administration Leasehold Improvements	1,503 - 2,982 112,772 100,000 - 1,246,864 - 48,213	300 DEFER 400 EQUIT 501 502 503 504 505 507 508	Total Liabilities  RED INFLOWS OF RESOURCES  Deferred Inflows of Resources - Pension Related Items  Y: Investment in General Fixed Assets  Contributed Capital  Project Notes (HUD)  Long-term Debt - HUD Guaranteed  Net HUD PHA Contributions  Other HUD Contributions  Other Contributions  Total Contributed Capital	1,407,954
143.1 144 145 146 150 161 168 162 163 164 165 166	Allowance for Obsolete Inventory Interprogram Due From Assets Held for Sale Amounts To Be Provided  Total Other Current Assets Total Current Assets  Non-current Assets: Fixed Assets Land Infrastructure Buildings Furniture, Equipment & Machinery- Dwellings Furniture, Equipment & Machinery - Administration Leasehold Improvements Accumulated Depreciation	1,503 - 2,982 112,772 100,000 - 1,246,864 - 48,213	300 DEFER 400 EQUIT 501 502 503 504 505 507 508	Total Liabilities  RED INFLOWS OF RESOURCES  Deferred Inflows of Resources - Pension Related Items  Y: Investment in General Fixed Assets  Contributed Capital  Project Notes (HUD)  Long-term Debt - HUD Guaranteed  Net HUD PHA Contributions  Other HUD Contributions  Other Contributions  Total Contributed Capital  Net Investment in Capital Assets	1,407,954
143.1 144 145 146 150 161 168 162 163 164 165 166 167	Allowance for Obsolete Inventory Interprogram Due From Assets Held for Sale Amounts To Be Provided  Total Other Current Assets Total Current Assets  Non-current Assets: Fixed Assets Land Infrastructure Buildings Furniture, Equipment & Machinery- Dwellings Furniture, Equipment & Machinery - Administration Leasehold Improvements Accumulated Depreciation Construction in Progress	1,503 - 2,982 112,772 100,000 - 1,246,864 - 48,213 - (356,236)	300 DEFER 400 EQUIT 501 502 503 504 505 507 508 508.1	Total Liabilities  RED INFLOWS OF RESOURCES  Deferred Inflows of Resources - Pension Related Items  Y: Investment in General Fixed Assets  Contributed Capital  Project Notes (HUD)  Long-term Debt - HUD Guaranteed  Net HUD PHA Contributions  Other HUD Contributions  Other Contributions  Total Contributed Capital  Net Investment in Capital Assets  Reserved Fund Balance:	1,407,954
143.1 144 145 146 150 161 168 162 163 164 165 166 167 160	Allowance for Obsolete Inventory Interprogram Due From Assets Held for Sale Amounts To Be Provided  Total Other Current Assets Total Current Assets  Fixed Assets Land Infrastructure Buildings Furniture, Equipment & Machinery - Dwellings Furniture, Equipment & Machinery - Administration Leasehold Improvements Accumulated Depreciation Construction in Progress Total Fixed Assets - Net of Accumulated Depreciation	1,503 - 2,982 112,772 100,000 - 1,246,864 - 48,213 - (356,236)	300 DEFER 400 EQUIT 501 502 503 504 505 507 508 508.1	Total Liabilities  RED INFLOWS OF RESOURCES  Deferred Inflows of Resources - Pension Related Items  Y: Investment in General Fixed Assets  Contributed Capital  Project Notes (HUD)  Long-term Debt - HUD Guaranteed  Net HUD PHA Contributions  Other HUD Contributions  Other Contributions  Total Contributed Capital  Net Investment in Capital Assets  Reserved Fund Balance: Fund Balance Reserved for Encumbrances/	1,407,954
143.1 144 145 146 150 161 168 162 163 164 165 166 167 160 171	Allowance for Obsolete Inventory Interprogram Due From Assets Held for Sale Amounts To Be Provided  Total Other Current Assets Total Current Assets  Non-current Assets: Fixed Assets Land Infrastructure Buildings Furniture, Equipment & Machinery- Dwellings Furniture, Equipment & Machinery - Administration Leasehold Improvements Accumulated Depreciation Construction in Progress Total Fixed Assets - Net of Accumulated Depreciation Notes, Loans, Mortgages Receivable - Non Current	1,503 - 2,982 112,772 100,000 - 1,246,864 - 48,213 - (356,236)	300 DEFER 400 EQUIT 501 502 503 504 505 507 508 508.1	Total Liabilities  RED INFLOWS OF RESOURCES  Deferred Inflows of Resources - Pension Related Items  Y: Investment in General Fixed Assets  Contributed Capital  Project Notes (HUD)  Long-term Debt - HUD Guaranteed  Net HUD PHA Contributions  Other HUD Contributions  Other Contributions  Total Contributed Capital  Net Investment in Capital Assets  Reserved Fund Balance:  Fund Balance Reserved for Encumbrances/  Designated Fund Balance	1,407,954
143.1 144 145 146 150 161 168 162 163 164 165 166 167 160 171 172 173	Allowance for Obsolete Inventory Interprogram Due From Assets Held for Sale Amounts To Be Provided  Total Other Current Assets Total Current Assets  Non-current Assets:  Fixed Assets Land Infrastructure Buildings Furniture, Equipment & Machinery- Dwellings Furniture, Equipment & Machinery - Administration Leasehold Improvements Accumulated Depreciation Construction in Progress Total Fixed Assets - Net of Accumulated Depreciation Notes, Loans, Mortgages Receivable - Non Current Notes, Loans, Mortgages Receivable - Non Current - Past Due	1,503 - 2,982 112,772 100,000 - 1,246,864 - 48,213 - (356,236)	300 DEFER 400 EQUIT 501 502 503 504 505 507 508 508.1 509 510	Total Liabilities  RED INFLOWS OF RESOURCES  Deferred Inflows of Resources - Pension Related Items  Y: Investment in General Fixed Assets  Contributed Capital  Project Notes (HUD)  Long-term Debt - HUD Guaranteed  Net HUD PHA Contributions  Other HUD Contributions  Other Contributions  Total Contributed Capital  Net Investment in Capital Assets  Reserved Fund Balance: Fund Balance Reserved for Encumbrances/  Designated Fund Balance  Fund Balance Reserved for Capital Activities	1,407,954
143.1 144 145 146 150 161 168 162 163 164 165 166 167 160 171 172	Allowance for Obsolete Inventory Interprogram Due From Assets Held for Sale Amounts To Be Provided  Total Other Current Assets Total Current Assets  Non-current Assets: Fixed Assets Land Infrastructure Buildings Furniture, Equipment & Machinery- Dwellings Furniture, Equipment & Machinery - Administration Leasehold Improvements Accumulated Depreciation Construction in Progress Total Fixed Assets - Net of Accumulated Depreciation Notes, Loans, Mortgages Receivable - Non Current Notes, Loans, Mortgages Receivable - Non Current - Past Due Grants Receivable - Non Current Other Assets	1,503 - 2,982 112,772 100,000 - 1,246,864 - 48,213 - (356,236)	300 DEFER 400 EQUIT 501 502 503 504 505 507 508 508.1 509 510	Total Liabilities  RED INFLOWS OF RESOURCES  Deferred Inflows of Resources - Pension Related Items  Y: Investment in General Fixed Assets  Contributed Capital  Project Notes (HUD)  Long-term Debt - HUD Guaranteed  Net HUD PHA Contributions  Other HUD Contributions  Other Contributions  Total Contributed Capital  Net Investment in Capital Assets  Reserved Fund Balance: Fund Balance Reserved for Encumbrances/ Designated Fund Balance  Fund Balance Reserved for Capital Activities  Total Reserved Fund Balance	1,407,954
143.1 144 145 146 150 161 168 162 163 164 165 166 167 160 171 172 173 174	Allowance for Obsolete Inventory Interprogram Due From Assets Held for Sale Amounts To Be Provided  Total Other Current Assets Total Current Assets  Non-current Assets:  Fixed Assets Land Infrastructure Buildings Furniture, Equipment & Machinery- Dwellings Furniture, Equipment & Machinery - Administration Leasehold Improvements Accumulated Depreciation Construction in Progress Total Fixed Assets - Net of Accumulated Depreciation Notes, Loans, Mortgages Receivable - Non Current Notes, Loans, Mortgages Receivable - Non Current - Past Due Grants Receivable - Non Current Other Assets Investments in Joint Ventures	1,503 - 2,982 112,772 100,000 - 1,246,864 - 48,213 - (356,236)	300 DEFER 400 EQUIT 501 502 503 504 505 507 508 508.1 509 510 511.1	Total Liabilities  RED INFLOWS OF RESOURCES  Deferred Inflows of Resources - Pension Related Items  Y: Investment in General Fixed Assets  Contributed Capital  Project Notes (HUD)  Long-term Debt - HUD Guaranteed  Net HUD PHA Contributions  Other HUD Contributions  Other Contributions  Total Contributed Capital  Net Investment in Capital Assets  Reserved Fund Balance: Fund Balance Reserved for Encumbrances/ Designated Fund Balance  Fund Balance Reserved for Capital Activities  Total Reserved Fund Balance  Restricted Net Position	1,407,954
143.1 144 145 146 150 161 168 162 163 164 165 166 167 160 171 172 173 174	Allowance for Obsolete Inventory Interprogram Due From Assets Held for Sale Amounts To Be Provided  Total Other Current Assets Total Current Assets  Non-current Assets: Fixed Assets Land Infrastructure Buildings Furniture, Equipment & Machinery- Dwellings Furniture, Equipment & Machinery - Administration Leasehold Improvements Accumulated Depreciation Construction in Progress Total Fixed Assets - Net of Accumulated Depreciation Notes, Loans, Mortgages Receivable - Non Current Notes, Loans, Mortgages Receivable - Non Current - Past Due Grants Receivable - Non Current Other Assets Investments in Joint Ventures	1,503	300 DEFER 400 EQUIT 501 502 503 504 505 507 508 508.1 509 510 511.1 512	Total Liabilities  RED INFLOWS OF RESOURCES  Deferred Inflows of Resources - Pension Related Items  Y: Investment in General Fixed Assets  Contributed Capital Project Notes (HUD) Long-term Debt - HUD Guaranteed Net HUD PHA Contributions Other HUD Contributions Other Contributions  Total Contributed Capital  Net Investment in Capital Assets  Reserved Fund Balance: Fund Balance Reserved for Encumbrances/ Designated Fund Balance  Fund Balance Reserved Fund Balance  Fund Balance Reserved Fund Balance  Restricted Net Position Undesignated Fund Balance/Retained Earnings	1,407,954  (349,873)
143.1 144 145 146 150 161 168 162 163 164 165 166 167 160 171 172 173 174 176	Allowance for Obsolete Inventory Interprogram Due From Assets Held for Sale Amounts To Be Provided  Total Other Current Assets Total Current Assets  Non-current Assets: Fixed Assets Land Infrastructure Buildings Furniture, Equipment & Machinery- Dwellings Furniture, Equipment & Machinery - Administration Leasehold Improvements Accumulated Depreciation Construction in Progress Total Fixed Assets - Net of Accumulated Depreciation Notes, Loans, Mortgages Receivable - Non Current Notes, Loans, Mortgages Receivable - Non Current - Past Due Grants Receivable - Non Current Other Assets Investments in Joint Ventures  Total Non-Current Assets Total Assets	1,503 2,982 - 112,772  100,000 - 1,246,864 - 48,213 - (356,236) 1,038,841	300 DEFER 400 EQUIT 501 502 503 504 505 507 508 508.1 509 510 511.1 512 512.1	Total Liabilities  RED INFLOWS OF RESOURCES  Deferred Inflows of Resources - Pension Related Items  Y: Investment in General Fixed Assets  Contributed Capital  Project Notes (HUD)  Long-term Debt - HUD Guaranteed  Net HUD PHA Contributions  Other HUD Contributions  Other Contributions  Total Contributed Capital  Net Investment in Capital Assets  Reserved Fund Balance: Fund Balance Reserved for Encumbrances/ Designated Fund Balance  Fund Balance Reserved for Capital Activities  Total Reserved Fund Balance  Restricted Net Position  Undesignated Fund Balance/Retained Earnings  Unrestricted Net Position	1,407,954
143.1 144 145 146 150 161 168 162 163 164 165 166 167 160 171 172 173 174	Allowance for Obsolete Inventory Interprogram Due From Assets Held for Sale Amounts To Be Provided  Total Other Current Assets Total Current Assets  Non-current Assets: Fixed Assets Land Infrastructure Buildings Furniture, Equipment & Machinery- Dwellings Furniture, Equipment & Machinery - Administration Leasehold Improvements Accumulated Depreciation Construction in Progress Total Fixed Assets - Net of Accumulated Depreciation Notes, Loans, Mortgages Receivable - Non Current Notes, Loans, Mortgages Receivable - Non Current - Past Due Grants Receivable - Non Current Other Assets Investments in Joint Ventures	1,503	300 DEFER 400 EQUIT 501 502 503 504 505 507 508 508.1 509 510 511.1 512	Total Liabilities  RED INFLOWS OF RESOURCES  Deferred Inflows of Resources - Pension Related Items  Y: Investment in General Fixed Assets  Contributed Capital Project Notes (HUD) Long-term Debt - HUD Guaranteed Net HUD PHA Contributions Other HUD Contributions Other Contributions  Total Contributed Capital  Net Investment in Capital Assets  Reserved Fund Balance: Fund Balance Reserved for Encumbrances/ Designated Fund Balance  Fund Balance Reserved Fund Balance  Fund Balance Reserved Fund Balance  Restricted Net Position Undesignated Fund Balance/Retained Earnings	1,407,954  (349,873)

#### **RIDGEDALE**

LINE ACCT ITEM # REVENUE	DESCRIPTION	CURRENT MONTH <u>Mar-19</u>	CURRENT MONTH BUDGET	<u>DIFF</u>	% OF MTD <u>BUDGET</u>	YEAR TO DATE <u>ACTUAL</u>	YEAR TO DATE BUDGET	<u>DIFF</u>	% OF YTD <u>BUDGET</u>	ANNUAL BUDGET	BUDGET BALANCE REMAINING
_	ATING INCOME										
703 3110	GROSS POTENTIAL RENT	2,295	1,500	795	153%	7,442	4,500	2,942	165%	18,000	10,558
704 3422	LESS: VACANCY LOSS		(1,003)	1,003	<u>0</u> %		(3,009)	3,009	<u>0</u> %	(12,036)	(12,036)
	NET TENANT REVENUE	2,295	497	1,798	<u>153%</u>	7,442	1,491	5,951	<u>165%</u>	5,964	(1,478)
3401	TENANT REVENUE - OTHER	341	574	(233)	59%	3,968	1,723	2,246	230%	6,890	2,922
3404	TENANT REVENUE - EXCESS UTILITY	-	-	-	-	-	-	-	-	-	-
3430	TENANT REVENUE - MAINTENANCE	-	-	-	-	-	-	-	-	-	-
3450						<u>-</u>		<u> </u>	_		
3431	NET OPERATING REVENUE	2,636	1,071	1,565	<u>246%</u>	11,410	3,214	8,197	<u>355%</u>	12,854	1,444
706	HAP SUBSIDY	27,047	31,932	(4,885)	85%	89,653	95,796	(6,143)	94%	383,184	293,531
708	OTHER GOVERNMENT GRANTS	-	-	-	-	-	-	-	-	-	293,531
711	INVESTMENT INCOME - UNRESTRICTED	1	4	(3)	22%	3	13	(9)	27%	50	47
	MANAGEMENT FEE INCOME	-	-	-	-	-	-	-	-	-	-
	BOOKKEEPING FEE INCOME ASSET MANAGEMENT FEE INCOME	-	-	-	-	-	-	-	-	-	-
714	FRAUD RECOVERY	-	-	_	-	-	-	-	-	-	-
715	OTHER REVENUE	_	92	(92)	0%	_	275	(275)	0%	1,100	1,100
720	INVESTMENT INCOME - RESTRICTED	6	8	(2)	73%	14	25	(11)	57%	100	86
	L REVENUES	29.690	33.107	(3,417)	90%	101.081	99,322	1,759	102%	397.288	589,738
	G EXPENDITURES			(9,111)	<u> </u>			111.00	<u>19270</u>		
	IISTRATIVE										
911 4110		2,166	2,392	(225)	91%	7,053	7,175	(122)	98%	28,699	21,646
	EBC - ADMIN	1,103	1,264	(161)	87%	3,340	3.792	(452)	88%	15.167	11,827
4171	AUDITING FEES	_	125	(125)	0%	-	375	(375)	0%	1,500	1,500
	MANAGEMENT FEES	2,742	2,594	148	106%	9,061	7,783	1,278	116%	31,132	22,071
	BOOKKEEPING FEES	-	-	-	-	-	-	-	-	-	-
	ADVERTISING & MARKETING	-	-	-	-	-	-	-	-	-	-
	OFFICE EXPENSE	-	-	-	-	-	-	-	-	-	-
	LEGAL EXPENSE	-	-	-	-	-	-	-	-	-	-
	TRAVEL	-	-	-	-		-	-	-	-	
916 4190	OTHER	650	829	(179)	<u>78</u> %	1,109	2,488	(1,378)	<u>45</u> %	9,950	8,841
	L ADMINISTRATIVE	<u>6,661</u>	7,204	(543)	<u>92%</u>	20,564	21,612	(1,048)	<u>95%</u>	86,448	65,884
	NT SERVICES										
	TENANT SERVICES	-	-	-	-	-	-	-	-	-	-
	2 TENANT SERVICES AFTER SCHOOL PROGRAM	-	-	(500)	-	-	4.500	(4.500)	-		-
	OTHER		500	(500)	<u>0</u> %	<del></del>	1,500	(1,500)	<u>0</u> %	6,000	6,000
	L TENANT SERVICES		<u>500</u>	(500)	<u>0%</u>	<u>-</u>	1,500	(1,500)	<u>0%</u>	6,000	6,000
<b>UTILIT</b> 931 4310	WATER		673	(672)	0%	764	2,020	(1,256)	38%	8,081	7,317
	ELECTRICITY	341	295	(673) 46	116%	615	2,020 884	(269)	70%	3,536	2,921
932 4320		J4 I	295	40	11070	015	-	(209)	1070	3,556	2,321
	SEWER AND OTHER	-	957	(957)	<u>0</u> %	1,118	2,870	(1,751)	39%	11,479	10,361
	L UTILITIES	341	1,925	(1,584)	18%	2,497	5,774	(3,277)	43%	23,096	20,599
IOIAL	LOTILITIES	<u> </u>	1,323	(1,504)	10 /0	<u></u>	<u> </u>	(3,211)	<del>40</del> /0	20,000	20,333

#### **RIDGEDALE**

LINE ITEM	<u>#</u>	DESCRIPTION ARY MAINT & OPERATIONS	CURRENT MONTH <u>Mar-19</u>	CURRENT MONTH BUDGET	DIFF	% OF MTD BUDGET	YEAR TO DATE ACTUAL	YEAR TO DATE BUDGET	<u>DIFF</u>	% OF YTD <u>BUDGET</u>	ANNUAL BUDGET	BUDGET BALANCE REMAINING
941		LABOR	6,585	6,185	400	106%	20,887	18,555	2,332	113%	74,219	53,332
945			2,167	2,295	(129)	94%	6,569	6,886	(317)	95%	27,545	20,976
943			5,078	1,597	3,481	318%	8,382	4,790	3,592	175%	19,158	10,776
0.0	0	CONTRACT COSTS	0,0.0	.,007	0, .0 .	0.070	0,002	.,. 00	0,002		.0,.00	,
943		GARBAGE & TRASH	_	607	(607)	0%	685	1,822	(1,137)	38%	7,287	6,602
		COOLING / AIR CONDITIONING	-	200	(200)	0%	270	600	(330)	45%	2,400	2,130
		CABINETS	-	-		-	-	-	` -	-	-	· -
		LANDSCAPE & GROUNDS	495	458	37	108%	1,485	1,375	110	108%	5,500	4,015
		UNIT TURNAROUNDS	-	-	-	-	-	-	-	-	-	-
		ELECTRICAL	-	-	-	-	-	-	-	-	-	-
		PLUMBING	-	83	(83)	0%	-	250	(250)	0%	1,000	1,000
		EXTERMINATION	-	125	(125)	0%	925	375	550	247%	1,500	575
		CAMERA SECURITY	-	-	-	-	-	-	-	-	-	-
		ROUTINE MAINTENANCE	-	1,675	(1,675)	0%	-	5,025	(5,025)	0%	20,100	20,100
943	4430	OTHER MISCELLANEOUS CONTRACT COSTS	14,148		14,148		17,448		17,448			(17,448)
	TOTAL	ORDINARY MAINT & OPER	28,472	13,226	15,246	<u>215%</u>	56,650	39,677	16,973	<u>143%</u>	158,709	102,059
	PROTE	ECTIVE SERVICES										
	4480	PROTECTIVE SERVICES CONTRACT COSTS	-	-	-	-	-	-	-	-	-	-
		PROTECTIVE SERVICES OTHER										
	TOTAL	PROTECTIVE SERVICES				=				=		
961		INSURANCE	1,037	1,813	(776)	57%	3,147	5,439	(2,292)	58%	21,757	18,610
		INSURANCE EXPENSES	1,037	1,813	(776)	<u>57%</u>	3,147	5,439	(2,292)	<u>58%</u>	21,757	18,610
909			1,037	1,013	(116)	<u>31 /6</u>	3,147	5,435	(2,232)	<u>30 /6</u>	21,737	10,010
		RAL EXPENSES		40	(40)	201	000	105	075	0.400/	500	(000)
962	4590	OTHER GENERAL EXPENSES	-	42	(42)	0%	800	125	675	640%	500	(300)
		COMPENSATED ABSENCES	-	-	-	-	-	-	-	-	-	-
		PAYMENTS IN LIEU OF TAXES	-	-	(004)	- 00/	4 400	- 074	-	4600/	2 402	- 0.75
		BAD DEBTS INTEREST EXPENSE	26 2,934	290	(264)	9%	1,408	871 8,711	538	162%	3,483 34,844	2,075 26,017
				2,904	30	101%	8,827		116	<u>101</u> %		
	TOTAL	. GENERAL EXPENSES	2,960	3,236	(275)	<u>91</u> %	11,036	9,707	1,329	<u>114</u> %	38,827	27,791
969	TOTAL	OPERATING EXPENDITURES	39,471	27,903	11,568	<u>141%</u>	93,894	83,709	10,185	<u>112%</u>	334,837	240,943
970	CASH	FLOW FROM OPERATIONS	(9,781)	5,204	(14,985)	<u>-188%</u>	7,187	15,613	(8,426)	<u>46%</u>	62,451	348,795
		R FINANCIAL ITEMS-SOURCES & (USES)										
		OPERATING TRANSFERS IN	-	-	_	-	-	-	-	-	-	-
		OPERATING TRANSFERS OUT	-	-	-	-	-	-	-	-	-	-
		INTER-AMP EXCESS TRANSFER IN	-	-	-	-	-	-	-	-	-	-
		INTER AMP EXCESS TRANSFER OUT	-	-	-	-	-	-	-	-	-	-
		TRANSFERS FROM PROGRAM TO AMP	-	-	-	-	-	-	-	-	-	-
		GROUND LEASE	-	-	-	-	-	-	-	-	-	-
		HUD GRANTS - CAPITAL CONTRIBUTIONS	-	-	-	-	-	-	-	-	-	-
		INTEREST NOTES AND BONDS	-	-	-	-	-	-	-	-	-	-
971	4610	EXTRAORDINARY MAINTENANCE	-	-	-	-	-	-	-	-	-	-
		DEPRECIATION	-	-	-	-	-	-	-	-	-	-
973	4715	HOUSING ASSISTANCE PAYMENTS	-	-	-	-	-	-	-	-	-	-
		OTHER ITEMS-TRANS FROM RESERVES		<u>-</u>		<u>-</u>						
	TOTAL	OTHER EXPENSES				_				_		<u>-</u> _
900	TOTAL	EXPENDITURES	39.471	27,903	11.568	141%	93.894	83,709	10.185	112%	334,837	240.943
200		ECIATION ADD BACK										
		ASH FLOW	(9,781)	5,204	(14,985)	<u>-188%</u>	7,187	15,613	(8,426)	46%	62,451	348,795
	0,	· · · · · · · · · · · · · · · · · · ·			<u>,,ooo</u>	0078			(2) (2)	10/0		<u> </u>

#### RIDEGEDALE ACCOUNT DETAIL

LINE ACCT ITEM # DESCRIPTION INCOME	CURRENT MONTH <u>Mar-19</u>	CURRENT MONTH BUDGET	<u>DIFF</u>	% OF MTD BUDGET	YEAR TO DATE ACTUAL	YEAR TO DATE BUDGET	<u>DIFF</u>	% OF YTD <u>BUDGET</u>	ANNUAL BUDGET	BUDGET BALANCE REMAINING
HUD PHA GRANTS										
3401 CAPITAL FUND REVENUE - SOFT COSTS 3401.1 CFP CAPITAL EXPENDITURES 3410 SECTION 8 HAP INCOME 3410.1 ADMINISTRATIVE FEES EARNED	- - 27,047 -	- - 31,932 -	- - (4,885) -	- - 85% -	- - 89,653 -	- - 95,796 -	- - (6,143) -	- - 94% -	- - 383,184 -	- 293,531 -
3410.2 PORT IN ADMINISTRATIVE FEES EARNED	<u>-</u>		-	<u>-</u>		<u>-</u>	<del></del>	-	<del>-</del>	<u>-</u>
TOTAL HUD PHA GRANTS	27,047	<u>31,932</u>	<u>(4,885)</u>	<u>85%</u>	<u>89,653</u>	<u>95,796</u>	<u>(6,143)</u>	<u>94%</u>	<u>383,184</u>	<u>293,531</u>
EXPENSES										
ADMINISTRATIVE OFFICE EXPENSES										
4130 LEGAL	-	42	42	0%	-	125	125	0%	500	500
4140 STAFF TRAINING	-	42	42	0%	-	125	125	0%	500	500
4150 TRAVEL	-	42	42	0%	-	125	125	0%	500	500
4170 ACCOUNTING	250	267	17	94%	250	800	550	31%	3,200	2,950
4190 SUNDRY	-	42	42	0%	43	125	82	34%	500	457
4190.2 TELEPHONE/COMMUNICATIONS	108	125	17	86%	334	375	41	89%	1,500	1,166
4190.3 POSTAGE	-	125	125	0%	-	375	375	0%	1,500	1,500
4190 OFFICE SUPPLIES	-	21	21	0%	-	63	63	0%	250	250
4190 CONTRACT COST-COPIER/SECURITY	-	-	-	-	-	-	-	-	-	-
4190 EVICTION COST	-	83	83	0% 704%	90	250	160	36%	1,000	910
4190.9 CONTRACT COST - ADMIN	292	42	(250)	<u>701</u> %	392	125	(267)	<u>314</u> %	500	108
TOTAL ADMINISTRATIVE	<u>650</u>	829	<u>179</u>	<u>78%</u>	<u>1,109</u>	2,488	<u> 1,378</u>	<u>45%</u>	9,950	<u>8,841</u>
TOTAL GENERAL EXPENSES										
4590 OTHER GENERAL EXPENSE	-	42	42	0%	800	125	(675)	640%	500	(300)
4590 FSS CONTRIBUTIONS	-	-	-	-	-	-	-	-	-	-
4590.5 ASSET MANAGEMENT FEE	-	-	-	-	-	-	-	-	-	-
4590.6 OTHER FEES				_						
TOTAL OTHER GENERAL EXPENSES		42	<u>42</u>	<u>0%</u>	800	<u>125</u>	(675)	<u>640%</u>	<u>500</u>	(300)