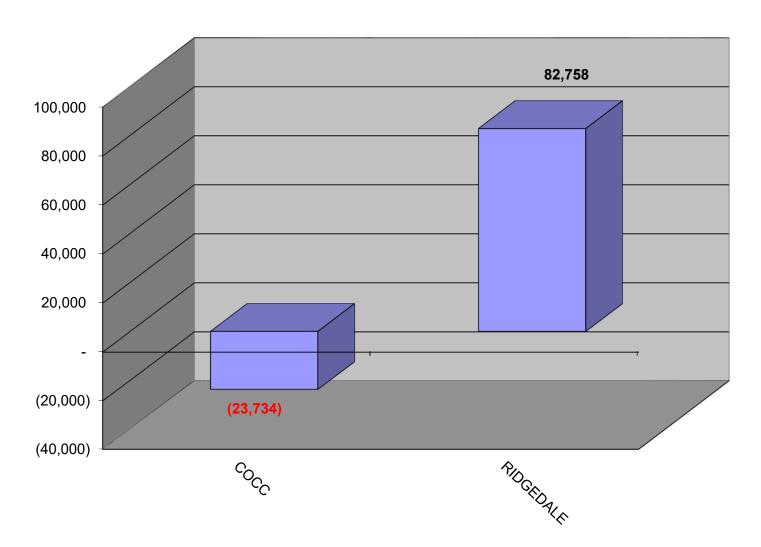
# AVON PARK HOUSING AUTHORITY

FISCAL YEAR ENDING DECEMBER 31, 2018

### Financial Statements

<u>July 31, 2018</u>

#### **Avon Park Housing Authority**



**Year to Date Net Income** 

## AVON PARK HOUSING AUTHORITY SCHEDULE OF CASH/INVESTMENT ACCOUNT BALANCES As of July 31, 2018

#### COCC

1111.00 GENERAL FUND-COCC	147,721	RIDGEDALE	
1111.40 FSS ESCROW	2,497	1111.01 GENERAL FUND CHECKING	78,023
	TOTAL 150,219	1114.00 SECURITY DEPOSITS	6,284
		1162.05 ESCROW MIP	4,080
		1162.06 ESCROW RESERVE REPLACEMENT	24,081
		1162.07 ESCROW INSURANCE	5,200

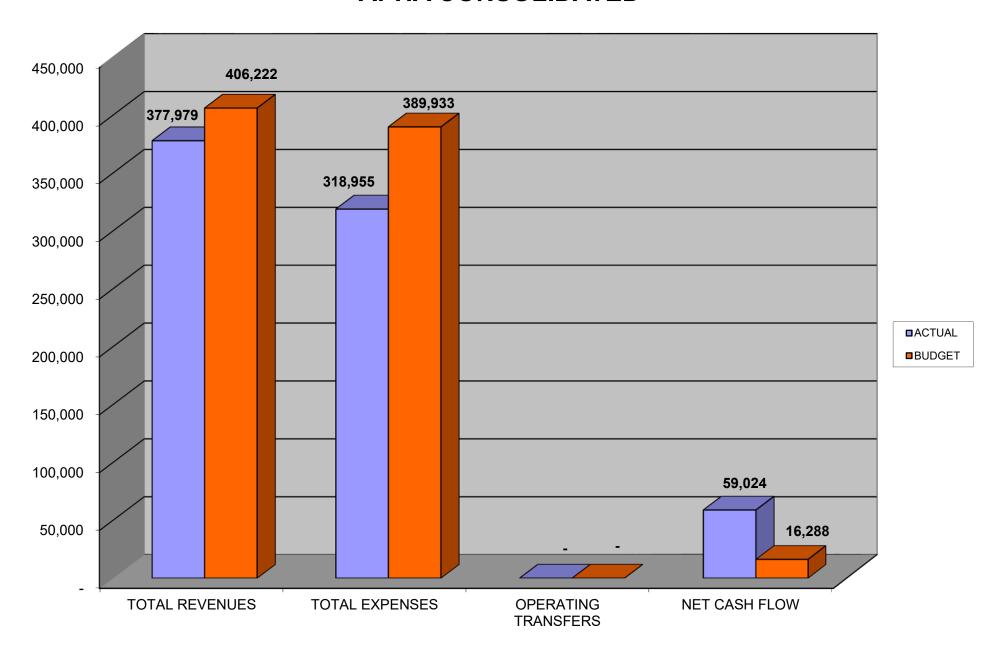
TOTAL 165,129

1162.08 RESIDUAL RECEIPTS RESERVES

47,461

GRAND TOTAL CASH ACCOUNTS 315,347

#### **APHA CONSOLIDATED**



#### **APHA CONSOLIDATED- STATEMENT OF NET POSITION**

ASSET	rs .		LIABIL	ITIES	
	Current Assets:			Current Liabilities:	
	Cash		311	Bank Overdraft	-
111	Unrestricted	225,744	312	Accounts Payable <= 90 Days	423
115	Cash - Restricted for Payment of Current Liabilities	· -	313	Accounts payable >90 Days Past Due	-
112	Cash - Restricted Mod and Development	-	321	Accrued Wage/Payroll Taxes Payable	6,005
113	Cash - Other restricted	2,497	322	Accrued Compensated Absences - Current Portion	2,585
114	Cash - Tenant Security Deposits	6,284	324	Accrued Contingency Liability	,
100	Total Cash	234,525	325	Accrued Interest Payable	-
	Receivables		331	Accounts Payable - HUD PHA Programs	-
121	Accounts Receivable - PHA Projects	-	332	Accounts Payable - PHA Projects	-
122	Accounts Receivable - HUD Other Projects	-	333	Accounts Payable - Other Government	20,926
124	Accounts Receivable - Other Government	-	341	Tenant Security Deposits	6,284
125	Accounts Receivable - Miscellaneous	-	342	Unearned Revenue	48
126	Accounts Receivable - Tenants Dwelling Rents	2,701	343	Current Portion of Long-term Debt - Capital Projects	10,238
126.1	Allowance for Doubtful Accounts - Dwelling Rents	(900)	344	Current Portion of Long-term Debt - Operating Borrowings	,
126.2	Allowance for Doubtful Accounts - Other	` -	348	Loan Liability - Current	-
127	Notes and Mortgages Receivable - Current	-	345	Other Current Liabilities	-
128	Fraud Recovery	_	346	Accrued Liabilities - Other	-
128.1	Allowance for Doubtful Accounts - Fraud	_	347	Interprogram Due To	2,829
129	Accrued Interest Receivable	_	310	Total Current Liabilities	49,338
120	Total Receivables - Net of Allowances for doubtful accts	1,801		Non-current Liabilities:	
120	Total Noodvabloo Not of Allowallood for adabtal adole		351	Long-term Debt, Net of Current - Capital Projects	1,396,482
131	Investments - Unrestricted	_	352	Net Pension Liability & OPEB	1,000,102
135	Investments - Restricted for Payments of Current Liabilities	_	354	Accrued Compensated Absences - Non Current	14,343
132	Investments - Restricted	80,822	355	Loan Liability - Non Current	14,040
142	Prepaid Expenses and Other Assets	10,325	353	Noncurrent Liabilities - Other	2,497
143	Inventories	10,020	350	Total Noncurrent Liabilities	1,413,322
143.1	Allowance for Obsolete Inventory				1,462,661
140.1		_	300		
1///	•	- 2 820	300	Total Liabilities	1,462,661
144 145	Interprogram Due From	2,829	DEFER	RED INFLOWS OF RESOURCES	1,462,661
145	Interprogram Due From Assets Held for Sale	2,829	DEFER 400	RED INFLOWS OF RESOURCES  Deferred Inflows of Resources - Pension Related Items	1,462,661
	Interprogram Due From Assets Held for Sale Amounts To Be Provided	2,829 - -	DEFER 400 EQUIT	RED INFLOWS OF RESOURCES  Deferred Inflows of Resources - Pension Related Items  Y:	
145 146	Interprogram Due From Assets Held for Sale Amounts To Be Provided Total Other Current Assets	2,829 - - - - - 93,977	DEFER 400	RED INFLOWS OF RESOURCES  Deferred Inflows of Resources - Pension Related Items  Y: Investment in General Fixed Assets	
145	Interprogram Due From Assets Held for Sale Amounts To Be Provided  Total Other Current Assets Total Current Assets	2,829 - -	<b>DEFER</b> 400 <b>EQUIT</b> 501	RED INFLOWS OF RESOURCES  Deferred Inflows of Resources - Pension Related Items Y: Investment in General Fixed Assets Contributed Capital	
145 146	Interprogram Due From Assets Held for Sale Amounts To Be Provided  Total Other Current Assets Total Current Assets Non-current Assets:	2,829 - - - - - 93,977	DEFER 400 EQUIT 501 502	RED INFLOWS OF RESOURCES  Deferred Inflows of Resources - Pension Related Items  Y: Investment in General Fixed Assets  Contributed Capital  Project Notes (HUD)	
145 146 150	Interprogram Due From Assets Held for Sale Amounts To Be Provided  Total Other Current Assets Total Current Assets Non-current Assets: Fixed Assets	2,829 - - - 93,977 330,303	DEFER 400 EQUIT 501 502 503	RED INFLOWS OF RESOURCES  Deferred Inflows of Resources - Pension Related Items Y: Investment in General Fixed Assets Contributed Capital Project Notes (HUD) Long-term Debt - HUD Guaranteed	
145 146 150	Interprogram Due From Assets Held for Sale Amounts To Be Provided  Total Other Current Assets Total Current Assets  Non-current Assets: Fixed Assets Land	2,829 - - 93,977 330,303	DEFER 400 EQUIT 501 502 503 504	RED INFLOWS OF RESOURCES  Deferred Inflows of Resources - Pension Related Items Y: Investment in General Fixed Assets Contributed Capital Project Notes (HUD) Long-term Debt - HUD Guaranteed Net HUD PHA Contributions	
145 146 150 161 168	Interprogram Due From Assets Held for Sale Amounts To Be Provided  Total Other Current Assets Total Current Assets  Non-current Assets: Fixed Assets Land Infrastructure	2,829 - - 93,977 330,303 600,000 2,758	DEFER 400 EQUIT 501 502 503 504 505	RED INFLOWS OF RESOURCES  Deferred Inflows of Resources - Pension Related Items Y: Investment in General Fixed Assets  Contributed Capital  Project Notes (HUD)  Long-term Debt - HUD Guaranteed  Net HUD PHA Contributions  Other HUD Contributions	
145 146 150 161 168 162	Interprogram Due From Assets Held for Sale Amounts To Be Provided  Total Other Current Assets Total Current Assets  Non-current Assets: Fixed Assets Land Infrastructure Buildings	2,829 - - 93,977 330,303	DEFER 400 EQUIT 501 502 503 504 505 507	RED INFLOWS OF RESOURCES  Deferred Inflows of Resources - Pension Related Items Y: Investment in General Fixed Assets  Contributed Capital  Project Notes (HUD)  Long-term Debt - HUD Guaranteed  Net HUD PHA Contributions  Other HUD Contributions  Other Contributions	
145 146 150 161 168 162 163	Interprogram Due From Assets Held for Sale Amounts To Be Provided  Total Other Current Assets Total Current Assets Non-current Assets: Fixed Assets Land Infrastructure Buildings Furniture, Equipment & Machinery- Dwellings	2,829 - 93,977 330,303 600,000 2,758 1,224,173	DEFER 400 EQUIT 501 502 503 504 505	RED INFLOWS OF RESOURCES  Deferred Inflows of Resources - Pension Related Items Y: Investment in General Fixed Assets  Contributed Capital  Project Notes (HUD)  Long-term Debt - HUD Guaranteed  Net HUD PHA Contributions  Other HUD Contributions	
145 146 150 161 168 162 163 164	Interprogram Due From Assets Held for Sale Amounts To Be Provided  Total Other Current Assets Total Current Assets  Non-current Assets: Fixed Assets Land Infrastructure Buildings Furniture, Equipment & Machinery- Dwellings Furniture, Equipment & Machinery - Administration	2,829 - - 93,977 330,303 600,000 2,758	DEFER 400 EQUIT 501 502 503 504 505 507 508	RED INFLOWS OF RESOURCES  Deferred Inflows of Resources - Pension Related Items Y: Investment in General Fixed Assets  Contributed Capital Project Notes (HUD) Long-term Debt - HUD Guaranteed Net HUD PHA Contributions Other HUD Contributions Other Contributions  Total Contributed Capital	- - - - - - - - -
145 146 150 161 168 162 163 164 165	Interprogram Due From Assets Held for Sale Amounts To Be Provided  Total Other Current Assets Total Current Assets Non-current Assets: Fixed Assets Land Infrastructure Buildings Furniture, Equipment & Machinery- Dwellings Furniture, Equipment & Machinery - Administration Leasehold Improvements	2,829	DEFER 400 EQUIT 501 502 503 504 505 507	RED INFLOWS OF RESOURCES  Deferred Inflows of Resources - Pension Related Items Y: Investment in General Fixed Assets  Contributed Capital  Project Notes (HUD)  Long-term Debt - HUD Guaranteed  Net HUD PHA Contributions  Other HUD Contributions  Other Contributions	
145 146 150 161 168 162 163 164 165 166	Interprogram Due From Assets Held for Sale Amounts To Be Provided  Total Other Current Assets Total Current Assets Non-current Assets: Fixed Assets Land Infrastructure Buildings Furniture, Equipment & Machinery- Dwellings Furniture, Equipment & Machinery - Administration Leasehold Improvements Accumulated Depreciation	2,829 - 93,977 330,303 600,000 2,758 1,224,173	DEFER 400 EQUIT 501 502 503 504 505 507 508	RED INFLOWS OF RESOURCES  Deferred Inflows of Resources - Pension Related Items Y: Investment in General Fixed Assets  Contributed Capital Project Notes (HUD) Long-term Debt - HUD Guaranteed Net HUD PHA Contributions Other HUD Contributions Other Contributions  Total Contributed Capital  Net Investment in Capital Assets	- - - - - - - - -
145 146 150 161 168 162 163 164 165 166 167	Interprogram Due From Assets Held for Sale Amounts To Be Provided  Total Other Current Assets Total Current Assets Non-current Assets: Fixed Assets Land Infrastructure Buildings Furniture, Equipment & Machinery- Dwellings Furniture, Equipment & Machinery - Administration Leasehold Improvements Accumulated Depreciation Construction in Progress	2,829	DEFER 400 EQUIT 501 502 503 504 505 507 508 508.1	Deferred Inflows of Resources - Pension Related Items Y: Investment in General Fixed Assets Contributed Capital Project Notes (HUD) Long-term Debt - HUD Guaranteed Net HUD PHA Contributions Other HUD Contributions Other Contributions Total Contributed Capital  Net Investment in Capital Assets  Reserved Fund Balance:	- - - - - - - - -
145 146 150 161 168 162 163 164 165 166 167 160	Interprogram Due From Assets Held for Sale Amounts To Be Provided  Total Other Current Assets Total Current Assets  Non-current Assets: Fixed Assets Land Infrastructure Buildings Furniture, Equipment & Machinery- Dwellings Furniture, Equipment & Machinery - Administration Leasehold Improvements Accumulated Depreciation Construction in Progress Total Fixed Assets - Net of Accumulated Depreciation	2,829	DEFER 400 EQUIT 501 502 503 504 505 507 508	Deferred Inflows of Resources - Pension Related Items Y: Investment in General Fixed Assets Contributed Capital Project Notes (HUD) Long-term Debt - HUD Guaranteed Net HUD PHA Contributions Other HUD Contributions Other Contributions Total Contributed Capital  Net Investment in Capital Assets  Reserved Fund Balance: Fund Balance Reserved for Encumbrances/	- - - - - - - - -
145 146 150 161 168 162 163 164 165 166 167 160 171	Interprogram Due From Assets Held for Sale Amounts To Be Provided  Total Other Current Assets Total Current Assets  Non-current Assets:  Fixed Assets Land Infrastructure Buildings Furniture, Equipment & Machinery- Dwellings Furniture, Equipment & Machinery - Administration Leasehold Improvements Accumulated Depreciation Construction in Progress Total Fixed Assets - Net of Accumulated Depreciation Notes, Loans, Mortgages Receivable - Non Current	2,829	DEFER 400 EQUIT 501 502 503 504 505 507 508 508.1	Deferred Inflows of Resources - Pension Related Items  Y: Investment in General Fixed Assets  Contributed Capital Project Notes (HUD) Long-term Debt - HUD Guaranteed Net HUD PHA Contributions Other HUD Contributions Other Contributions  Total Contributed Capital  Net Investment in Capital Assets  Reserved Fund Balance: Fund Balance Reserved for Encumbrances/ Designated Fund Balance	- - - - - - - - -
145 146 150 161 168 162 163 164 165 166 167 160 171 172	Interprogram Due From Assets Held for Sale Amounts To Be Provided  Total Other Current Assets Total Current Assets  Non-current Assets:  Fixed Assets Land Infrastructure Buildings Furniture, Equipment & Machinery- Dwellings Furniture, Equipment & Machinery - Administration Leasehold Improvements Accumulated Depreciation Construction in Progress Total Fixed Assets - Net of Accumulated Depreciation Notes, Loans, Mortgages Receivable - Non Current Notes, Loans, Mortgages Receivable - Non Current - Past Due	2,829	DEFER 400 EQUIT 501 502 503 504 505 507 508 508.1	Deferred Inflows of Resources - Pension Related Items Y: Investment in General Fixed Assets Contributed Capital Project Notes (HUD) Long-term Debt - HUD Guaranteed Net HUD PHA Contributions Other HUD Contributions Other Contributions Total Contributed Capital  Net Investment in Capital Assets  Reserved Fund Balance: Fund Balance Reserved for Encumbrances/ Designated Fund Balance Fund Balance Reserved for Capital Activities	- - - - - - - - -
145 146 150 161 168 162 163 164 165 166 167 160 171 172 173	Interprogram Due From Assets Held for Sale Amounts To Be Provided  Total Other Current Assets Total Current Assets  Non-current Assets:  Fixed Assets Land Infrastructure Buildings Furniture, Equipment & Machinery- Dwellings Furniture, Equipment & Machinery - Administration Leasehold Improvements Accumulated Depreciation Construction in Progress Total Fixed Assets - Net of Accumulated Depreciation Notes, Loans, Mortgages Receivable - Non Current Notes, Loans, Mortgages Receivable - Non Current - Past Due Grants Receivable - Non Current	2,829	DEFER 400 EQUIT 501 502 503 504 505 507 508 508.1	Deferred Inflows of Resources - Pension Related Items  Y: Investment in General Fixed Assets  Contributed Capital Project Notes (HUD) Long-term Debt - HUD Guaranteed Net HUD PHA Contributions Other HUD Contributions Other Contributions  Total Contributed Capital  Net Investment in Capital Assets  Reserved Fund Balance: Fund Balance Reserved for Encumbrances/ Designated Fund Balance	- - - - - - - - -
145 146 150 161 168 162 163 164 165 166 167 160 171 172 173 174	Interprogram Due From Assets Held for Sale Amounts To Be Provided  Total Other Current Assets Total Current Assets Non-current Assets: Fixed Assets Land Infrastructure Buildings Furniture, Equipment & Machinery- Dwellings Furniture, Equipment & Machinery - Administration Leasehold Improvements Accumulated Depreciation Construction in Progress Total Fixed Assets - Net of Accumulated Depreciation Notes, Loans, Mortgages Receivable - Non Current Notes, Loans, Mortgages Receivable - Non Current - Past Due Grants Receivable - Non Current Other Assets	2,829	DEFER 400 EQUIT 501 502 503 504 505 507 508 508.1 509 510 511	RED INFLOWS OF RESOURCES  Deferred Inflows of Resources - Pension Related Items Y: Investment in General Fixed Assets  Contributed Capital Project Notes (HUD) Long-term Debt - HUD Guaranteed Net HUD PHA Contributions Other HUD Contributions Other Contributions  Total Contributed Capital  Net Investment in Capital Assets  Reserved Fund Balance: Fund Balance Reserved for Encumbrances/ Designated Fund Balance Fund Balance Reserved for Capital Activities  Total Reserved Fund Balance	293,868
145 146 150 161 168 162 163 164 165 166 167 160 171 172 173	Interprogram Due From Assets Held for Sale Amounts To Be Provided  Total Other Current Assets Total Current Assets Non-current Assets: Fixed Assets Land Infrastructure Buildings Furniture, Equipment & Machinery- Dwellings Furniture, Equipment & Machinery - Administration Leasehold Improvements Accumulated Depreciation Construction in Progress Total Fixed Assets - Net of Accumulated Depreciation Notes, Loans, Mortgages Receivable - Non Current Notes, Loans, Mortgages Receivable - Non Current - Past Due Grants Receivable - Non Current Other Assets Investments in Joint Ventures	2,829 93,977 330,303  600,000 2,758 1,224,173 224,450 (350,792) 1,700,589	DEFER 400 EQUIT 501 502 503 504 505 507 508 508.1 509 510 511 511.1	Deferred Inflows of Resources - Pension Related Items Y: Investment in General Fixed Assets Contributed Capital Project Notes (HUD) Long-term Debt - HUD Guaranteed Net HUD PHA Contributions Other HUD Contributions Other Contributions  Total Contributed Capital  Net Investment in Capital Assets  Reserved Fund Balance: Fund Balance Reserved for Encumbrances/ Designated Fund Balance Fund Balance Reserved for Capital Activities Total Reserved Fund Balance  Restricted Net Position	- - - - - - - - -
145 146 150 161 168 162 163 164 165 166 167 160 171 172 173 174	Interprogram Due From Assets Held for Sale Amounts To Be Provided  Total Other Current Assets Total Current Assets  Non-current Assets: Fixed Assets Land Infrastructure Buildings Furniture, Equipment & Machinery- Dwellings Furniture, Equipment & Machinery - Administration Leasehold Improvements Accumulated Depreciation Construction in Progress Total Fixed Assets - Net of Accumulated Depreciation Notes, Loans, Mortgages Receivable - Non Current Notes, Loans, Mortgages Receivable - Non Current - Past Due Grants Receivable - Non Current Other Assets Investments in Joint Ventures  Total Non-Current Assets	2,829 93,977 330,303  600,000 2,758 1,224,173 224,450 (350,792) 1,700,589	DEFER 400 EQUIT 501 502 503 504 505 507 508 508.1 509 510 511 511.1 512	Deferred Inflows of Resources - Pension Related Items Y: Investment in General Fixed Assets Contributed Capital Project Notes (HUD) Long-term Debt - HUD Guaranteed Net HUD PHA Contributions Other HUD Contributions Other Contributions Total Contributed Capital  Net Investment in Capital Assets  Reserved Fund Balance: Fund Balance Reserved for Encumbrances/ Designated Fund Balance Fund Balance Reserved Fund Balance Fund Balance Reserved Fund Balance Restricted Net Position Undesignated Fund Balance/Retained Earnings	293,868
145 146 150 161 168 162 163 164 165 166 167 160 171 172 173 174 176	Interprogram Due From Assets Held for Sale Amounts To Be Provided  Total Other Current Assets Total Current Assets  Non-current Assets: Fixed Assets Land Infrastructure Buildings Furniture, Equipment & Machinery- Dwellings Furniture, Equipment & Machinery - Administration Leasehold Improvements Accumulated Depreciation Construction in Progress Total Fixed Assets - Net of Accumulated Depreciation Notes, Loans, Mortgages Receivable - Non Current Notes, Loans, Mortgages Receivable - Non Current - Past Due Grants Receivable - Non Current Other Assets Investments in Joint Ventures  Total Non-Current Assets Total Assets	2,829 93,977 330,303  600,000 2,758 1,224,173 224,450 (350,792) 1,700,589	DEFER 400 EQUIT 501 502 503 504 505 507 508 508.1 509 510 511 511.1 512 512.1	Deferred Inflows of Resources - Pension Related Items Y: Investment in General Fixed Assets Contributed Capital Project Notes (HUD) Long-term Debt - HUD Guaranteed Net HUD PHA Contributions Other HUD Contributions Other Contributions Total Contributed Capital  Net Investment in Capital Assets  Reserved Fund Balance: Fund Balance Reserved for Encumbrances/ Designated Fund Balance Fund Balance Reserved Fund Balance Fund Balance Reserved Fund Balance Fund Balance Reserved Fund Balance Restricted Net Position Undesignated Fund Balance/Retained Earnings Unrestricted Net Position	293,868 - 293,868 - - - - 80,822 - 193,541
145 146 150 161 168 162 163 164 165 166 167 160 171 172 173 174	Interprogram Due From Assets Held for Sale Amounts To Be Provided  Total Other Current Assets Total Current Assets  Non-current Assets: Fixed Assets Land Infrastructure Buildings Furniture, Equipment & Machinery- Dwellings Furniture, Equipment & Machinery - Administration Leasehold Improvements Accumulated Depreciation Construction in Progress Total Fixed Assets - Net of Accumulated Depreciation Notes, Loans, Mortgages Receivable - Non Current Notes, Loans, Mortgages Receivable - Non Current - Past Due Grants Receivable - Non Current Other Assets Investments in Joint Ventures  Total Non-Current Assets	2,829 93,977 330,303  600,000 2,758 1,224,173 224,450 (350,792) 1,700,589	DEFER 400 EQUIT 501 502 503 504 505 507 508 508.1 509 510 511 511.1 512	Deferred Inflows of Resources - Pension Related Items Y: Investment in General Fixed Assets Contributed Capital Project Notes (HUD) Long-term Debt - HUD Guaranteed Net HUD PHA Contributions Other HUD Contributions Other Contributions Total Contributed Capital  Net Investment in Capital Assets  Reserved Fund Balance: Fund Balance Reserved for Encumbrances/ Designated Fund Balance Fund Balance Reserved Fund Balance Fund Balance Reserved Fund Balance Restricted Net Position Undesignated Fund Balance/Retained Earnings	293,868

8/15/2018 8:49 AM

#### **APHA CONSOLIDATED**

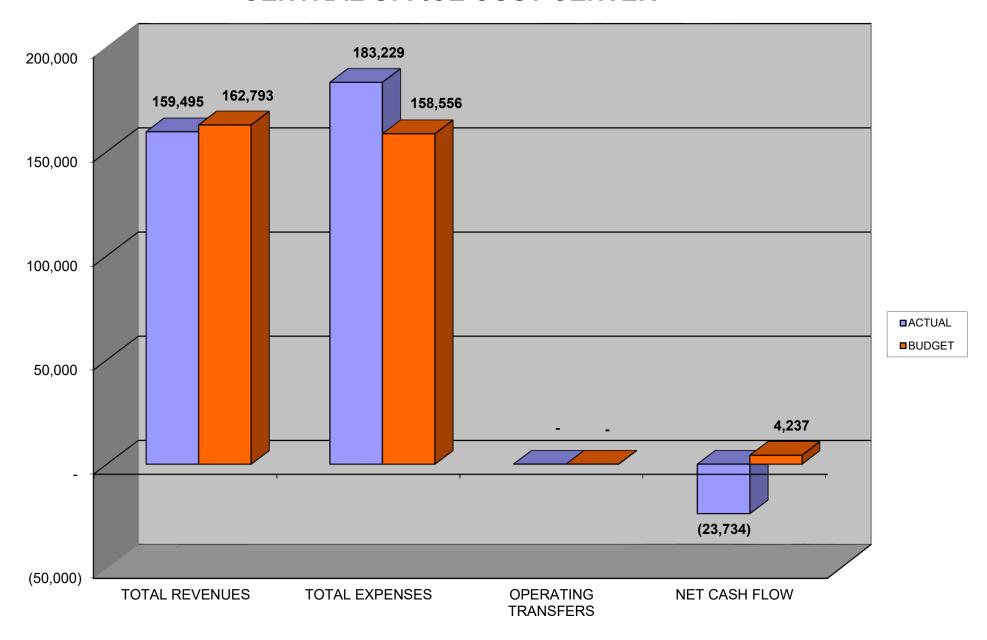
LINE	ACCT #	DESCRIPTION	CURRENT MONTH Jul-18	CURRENT MONTH BUDGET	DIFF	% OF MTD BUDGET	YEAR TO DATE ACTUAL	YEAR TO DATE BUDGET	DIFF	% OF YTD BUDGET	ANNUAL BUDGET	BUDGET BALANCE REMAINING
	ENUE	<u>DEGORII HON</u>	<u>001-10</u>	DODOLI	<u> </u>	DODOLI	ACTOAL	BODOLI	<u> </u>	DODOLI	DODOLI	KLIMAININO
	_	ATING INCOME										
703	3110	GROSS POTENTIAL RENT	3,009	1,470	1,539	205%	10,467	10,290	177 -	102%	17,640 -	7,173
		NET TENANT REVENUE	3,009	1,470	1,539	205%	10,467	10,290	177	102%	17,640	7,173
	3401	TENANT REVENUE - OTHER	1,406	574	832	245%	3,949	4,019	(70)	98%	6,890	2,941
	3404	TENANT REVENUE - EXCESS UTILITY	-	-	-	-	-	-	-	-	-	-
	3430		-	-	-	-	-	-	-	-	-	-
	3450	TENANT REVENUE - LATE CHARGES		<del></del>			<del></del>	<del></del>				
	3431	NET OPERATING REVENUE	4,415	2,044	2,371	<u>216</u> %	14,416	14,309	107	101%	24,530	10,114
706		HUD PHA OPERATING GRANT CFP	27,956	32,598	(4,642)	86%	203,332	228,186	(24,854)	89%	391,176	187,844
708 711		OTHER GOVERNMENT GRANTS INVESTMENT INCOME - UNRESTRICTED	3	- 14	(11)	25%	20	99	(70)	20%	170	- 150
711		MANAGEMENT FEE INCOME	15,870	11,291	4,579	25% 141%	74,932	79,040	(79) (4,108)	20% 95%	135,497	60,565
		BOOKKEEPING FEE INCOME	13,670	830	(830)	0%	74,932	5,807	(5,807)	0%	9,954	9,954
		ASSET MANAGEMENT FEE INCOME	_	-	(000)	-	_	5,007	(0,007)	-	3,304	
714		FRAUD RECOVERY	_	_	_	_	_	_	_	_	_	_
715		OTHER REVENUE	12,625	11,217	1,408	113%	85,240	78,518	6,722	109%	134,603	49,363
720		INVESTMENT INCOME - RESTRICTED	6	38	(32)	15%	40	263	(222)	15%	450	410
700	TOTAL	REVENUES	60,875	58,032	2,844	<u>105%</u>	377,979	406,222	(28,242)	93%	696,380	318,401
OPER	RATING	G EXPENDITURES										
	ADMIN	IISTRATIVE										
911	4110	ADMINISTRATIVE SALARIES	15,937	15,443	494	103%	102,672	108,100	(5,429)	95%	185,315	82,644
	4182		3,909	5,175	(1,266)	76%	29,285	36,227	(6,943)	81%	62,104	32,819
	4171	AUDITING FEES	-	542	(542)	0%	884	3,792	(2,908)	23%	6,500	5,616
		MANAGEMENT FEES	2,829	2,725	104	104%	20,180	19,078	1,102	106%	32,705	12,525
		BOOKKEEPING FEES	-	126	(126)	0%	-	882	(882)	0%	1,512	1,512
		ADVERTISING & MARKETING	-	-	` -	-	-	-	` -	-	-	<u>-</u>
		OFFICE EXPENSE	-	_	-	-	-	-	-	-	-	-
		LEGAL EXPENSE	-	-	-	-	-	-	-	-	-	-
		TRAVEL	-	-	-	-	-	-	-	-	-	-
916	4190	OTHER	4,151	3,375	776	<u>123</u> %	35,103	23,625	11,478	<u>149</u> %	40,500	5,397
	TOTAL	. ADMINISTRATIVE	26,827	27,386	(559)	<u>98%</u>	188,124	191,704	(3,581)	<u>98%</u>	328,636	140,512
	TENAN	IT SERVICES										
921	4210	SALARIES	-	-	-	-	-	-	-	-	-	-
923			-	-	-	-	-	-	-	-	-	-
924	4230	OTHER		8	(8)	<u>0</u> %	3,991	58	3,933	<u>6842</u> %	100	(3,891)
	TOTAL	TENANT SERVICES		8	(8)	<u>0%</u>	3,991	58	3,933	<u>6842%</u>	100	(3,891)
	UTILITI											
931		WATER	683	698	(15)	98%	4,454	4,884	(430)	91%	8,372	3,918
932			363	339	24	107%	3,940	2,374	1,566	166%	4,070	130
933			16		16		103		103	<b>-</b>		(103)
938		SEWER AND OTHER	1,061	1,006	55	<u>105</u> %	6,317	7,041	(724)	<u>90</u> %	12,071	5,754
	TOTAL	. UTILITIES	2,123	2,043	80	<u>104%</u>	14,814	14,299	<u>515</u>	<u>104%</u>	24,513	9,699

#### **APHA CONSOLIDATED**

			,		0.10	<b>—</b>	_,					
LINE	ACCT		CURRENT MONTH	CURRENT MONTH		% OF MTD	YEAR TO DATE	YEAR TO DATE		% OF YTD	ANNUAL	BUDGET BALANCE
ITEM	#	DESCRIPTION	Jul-18	BUDGET	DIFF	BUDGET	ACTUAL	BUDGET	DIFF	BUDGET	BUDGET	REMAINING
	ORDIN	ARY MAINT & OPERATIONS			<u> </u>		<u> </u>	·				
941	4410	LABOR	2,567	6,186	(3,620)	41%	18,482	43,303	(24,822)	43%	74,234	55,752
945	4433	EMPLOYEE BENEFITS - MAINTENANCE	714	2,551	(1,838)	28%	5,420	17,859	(12,439)	30%	30,615	25,195
943	4420	MATERIALS	1,503	625	878	240%	11,099	4,375	6,724	254%	7,500	(3,599)
		CONTRACT COSTS										
943		GARBAGE & TRASH	692	625	67	111%	4,116	4,375	(259)	94%	7,500	3,384
		COOLING / AIR CONDITIONING	-	200	(200)	0%	1,060	1,400	(340)	76%	2,400	1,340
		ELEVATOR MAINTENANCE	-	-	` -	-	-	-	` -	-	-	· -
		LANDSCAPE & GROUNDS	495	458	37	108%	3,465	3,208	257	108%	5,500	2,035
		UNIT TURNAROUNDS	-	-	-	-	-	-	-	-	-	· -
		ELECTRICAL	-	-	-	-	-	-	-	-	-	-
		PLUMBING	-	83	(83)	0%	-	583	(583)	0%	1,000	1,000
		EXTERMINATION	-	125	(125)	0%	2,272	875	1,397	260%	1,500	(772)
		JANITORIAL	-	-	-	-	-	-	-	-	-	-
		ROUTINE MAINTENANCE	-	2,875	(2,875)	0%	10,300	20,125	(9,826)	51%	34,500	24,201
943	4430	OTHER MISCELLANEOUS CONTRACT COSTS	-	-	-	-	9,692	-	9,692	-	-	(9,692)
	ΤΟΤΔΙ	ORDINARY MAINT & OPER	5,970	13,729	(7,759)	43%	65,905	96,104	(30,199)	69%	164,749	98,844
		ECTIVE SERVICES			(.,/	<u>,</u>				<u> </u>		
		PROTECTIVE SERVICES CONTRACT COSTS	_	_	_	_	_	_	_	_	_	_
	1100	PROTECTIVE SERVICES OTHER	_	_	_	_	_	_	_	_	_	_
	TOT41											
	INSUR	PROTECTIVE SERVICES				=	<u>-</u>			= :	<u>-</u>	
		INSURANCE	1,069	1,882	(813)	57%	7,863	13,171	(5,308)	60%	22,579	14,716
969		INSURANCE EXPENSES	<u>1,069</u>	1,882	(813)	<u>57%</u>	7,863	<u>13,171</u>	(5,308)	<u>60%</u>	22,579	<u>14,716</u>
		RAL EXPENSES										
962	4590	OTHER GENERAL EXPENSES	53	875	(822)	6%	12,114	6,125	5,989	198%	10,500	(1,614)
		COMPENSATED ABSENCES	-	-	-	-	-	-	-	-	-	-
		PAYMENTS IN LIEU OF TAXES	-	-	-	-	-	-	-	-	-	-
		BAD DEBTS	1,969	83	1,886	2363%	1,969	583	1,386	338%	1,000	(969)
		INTEREST EXPENSE	2,993	3,005	(12)	<u>100</u> %	24,176	21,037	3,138	<u>115</u> %	36,064	11,888
	TOTAL	GENERAL EXPENSES	<u>5,015</u>	<u>3,964</u>	1,052	<u>127%</u>	38,259	27,746	10,513	<u>138%</u>	<u>47,564</u>	9,305
969	TOTAL	OPERATING EXPENDITURES	41,004	49,012	(8,008)	84%	318,955	343,082	(24,127)	93%	588,141	269,186
970	CASH	FLOW FROM OPERATIONS	19,872	9,020	10,852	220%	59,024	63,139	(4,115)	93%	108,239	49,215
		R FINANCIAL ITEMS-SOURCES & (USES)				==			(1,111)		,	
		OPERATING TRANSFERS IN	_	_	_	_	_	_	_	_	_	_
		OPERATING TRANSFERS OUT	_	_	_	_	_	_	_	-	_	_
		INTER-AMP EXCESS TRANSFER IN	-	_	-	-	_	_	-	-	-	_
		INTER AMP EXCESS TRANSFER OUT	-	_	-	-	_	_	-	-	-	_
		TRANSFERS FROM PROGRAM TO AMP	-	_	-	-	_	_	-	-	-	_
		GROUND LEASE	-	_	-	-	_	_	-	-	-	_
		HUD GRANTS - CAPITAL CONTRIBUTIONS	-	4,167	(4,167)	0%	_	29,167	(29,167)	0%	50,000	50,000
		DEBT SERVICE PAYMENT - INTEREST	-	, <u>-</u>	-	-	_	· -	` ,	-	· -	· -
		DEBT SERVICE PAYMENT - PRINCIPAL	-	2,526	(2,526)	0%	_	17,684	(17,684)	0%	30,316	30,316
971	4610	EXTRAORDINARY MAINTENANCE	_	-	-	_	_	-	-	_	-	-
		DEPRECIATION	_	_	_	_	_	_	_	-	_	_
973	4715		-	-	-	_	_	-	_	-	-	_
	_	OTHER ITEMS	-	-	-	-	-	-	-	-	-	-
	ΤΩΤΔΙ	OTHER EXPENSES		6,693	(6,693)	0%		46,851	(46,851)	0%	80,316	80,316
		EXPENDITURES	41,004	55,705	(14,701)	<u>0 %</u> 74%	318,955	389,933	(70,978)	<u>82%</u>	668,457	349,502
			41,004	33,703	(14,701)	<u>1470</u>	310,333	303,333	(10,310)	04 /0	000,437	343,302
		ECIATION ADD BACK				=				= :		
	NET CA	ASH FLOW	19,872	2,327	<u> 17,545</u>	<u>854%</u>	<u>59,024</u>	<u>16,288</u>	42,736	<u>362%</u>	27,923	(31,101)

#### APHA CONSOLIDATED ACCOUNT DETAIL

LINE ACCT ITEM # DESCRIPTION INCOME	CURRENT MONTH <u>Jul-18</u>	CURRENT MONTH BUDGET	<u>DIFF</u>	% OF MTD BUDGET	YEAR TO DATE ACTUAL	YEAR TO DATE BUDGET	<u>DIFF</u>	% OF YTD BUDGET	ANNUAL BUDGET	BUDGET BALANCE REMAINING
HUD PHA GRANTS										
3401 CAPITAL FUND REVENUE - SOFT COSTS	-	-	-	-	-	_	-	-	-	_
3401.1 CFP CAPITAL EXPENDITURES	-	-	-	-	-	-	-	-	-	_
3410 SECTION 8 HAP INCOME	27,956	32,598	(4,642)	86%	203,332	228,186	(24,854)	89%	391,176	187,844
3410.1 ADMINISTRATIVE FEES EARNED	-	-	-	-	-	-	-	-	-	-
3410.2 PORT IN ADMINISTRATIVE FEES EARNED	·									
TOTAL HUD PHA GRANTS	<u>27,956</u>	<u>32,598</u>	<u>(4,642)</u>	<u>86%</u>	<u>203,332</u>	<u>228,186</u>	<u>(24,854)</u>	<u>89%</u>	<u>391,176</u>	<u> 187,844</u>
EXPENSES										
ADMINISTRATIVE OFFICE EXPENSES										
4130 LEGAL	-	417	(417)	0%	239	2,917	(2,678)	8%	5,000	4,761
4140 STAFF TRAINING	69	500	(431)	14%	1,134	3,500	(2,366)	32%	6,000	4,866
4150 TRAVEL	438	208	229	210%	2,428	1,458	969	166%	2,500	72
4170 ACCOUNTING	-	400	(400)	0%	1,833	2,800	(967)	65%	4,800	2,967
4190 SUNDRY	2,175	600	1,575	362%	14,799	4,200	10,599	352%	7,200	(7,599)
4190.2 TELEPHONE/COMMUNICATIONS	1,060	375	685	283%	6,378	2,625	3,753	243%	4,500	(1,878)
4190.3 POSTAGE	-	179	(179)	0%	2,705	1,254	1,451	216%	2,150	(555)
4190 OFFICE SUPPLIES	-	542	(542)	0%	-	3,792	(3,792)	0%	6,500	6,500
4190 CONTRACT COST-COPIER/SECURITY	330	-	330	-	846	-	846	-	-	(846)
4190 EVICTION COST	_	17	(17)	0%		117	(117)	0%	200	200
4190.9 CONTRACT COST - ADMIN	80	138	(58)	<u>58</u> %	4,742	963	3,780	<u>493</u> %	1,650	(3,092)
TOTAL ADMINISTRATIVE	<u>4,151</u>	<u>3,375</u>	<u>776</u>	<u>123%</u>	<u>35,103</u>	<u>23,625</u>	<u>11,478</u>	<u>149%</u>	40,500	<u>5,397</u>
TOTAL GENERAL EXPENSES										
4590 OTHER GENERAL EXPENSE	53	875	(822)	6%	12,114	6,125	5,989	198%	10,500	(1,614)
4590 FSS CONTRIBUTIONS	-	-	-	-	-	-	-	-	-	-
4590.5 ASSET MANAGEMENT FEE	-	-	-	-	-	-	-	-	-	-
4590.6 OTHER FEES										
TOTAL OTHER GENERAL EXPENSES	<u>53</u>	<u>875</u>	(822)	<u>6%</u>	<u>12,114</u>	<u>6,125</u>	<u>5,989</u>	<u>198%</u>	<u>10,500</u>	<u>(1,614)</u>



#### **COCC - STATEMENT OF NET POSITION**

ASSET			LIABIL		
	Current Assets:			Current Liabilities:	
	<u>Cash</u>		311	Bank Overdraft	-
111	Unrestricted	147,721	312	Accounts Payable < <u>=</u> 90 Days	423
115	Cash - Restricted for Payment of Current Liabilities	-	313	Accounts payable >90 Days Past Due	-
112	Cash - Restricted Mod and Development	-	321	Accrued Wage/Payroll Taxes Payable	5,037
113	Cash - Other restricted	2,497	322	Accrued Compensated Absences - Current Portion	-
114	Cash - Tenant Security Deposits	-	324	Accrued Contingency Liability	-
100	Total Cash	150,219	325	Accrued Interest Payable	-
	Receivables		331	Accounts Payable - HUD PHA Programs	-
121	Accounts Receivable - PHA Projects	-	332	Accounts Payable - PHA Projects	-
122	Accounts Receivable - HUD Other Projects	-	333	Accounts Payable - Other Government	20,475
124	Accounts Receivable - Other Government	-	341	Tenant Security Deposits	· -
125	Accounts Receivable - Miscellaneous	-	342	Unearned Revenue	_
126	Accounts Receivable - Tenants Dwelling Rents	_	343	Current Portion of Long-term Debt - Capital Projects	<u>-</u>
126.1	Allowance for Doubtful Accounts - Dwelling Rents	_	344	Current Portion of Long-term Debt - Operating Borrowings	<u>-</u>
126.2	Allowance for Doubtful Accounts - Other	_	348	Loan Liability - Current	_
127	Notes and Mortgages Receivable - Current	_	345	Other Current Liabilities	_
128	Fraud Recovery	_	346	Accrued Liabilities - Other	_
128.1	Allowance for Doubtful Accounts - Fraud	_	347	Interprogram Due To	_
129	Accrued Interest Receivable	_	310	Total Current Liabilities	25,935
120	Total Receivables - Net of Allowances for doubtful accts	<del></del>	010	Non-current Liabilities:	20,500
120	Total Necelvables - Net of Allowances for doubtful accts		351	Long-term Debt, Net of Current - Capital Projects	
131	Investments - Unrestricted	_	352	Net Pension Liability & OPEB	-
135	Investments - Office Incided Investments - Restricted for Payments of Current Liabilities	-	354	Accrued Compensated Absences - Non Current	14,343
132	Investments - Restricted	-	355	Loan Liability - Non Current	14,343
142		1,546	353	•	2.407
	Prepaid Expenses and Other Assets	*	350	Noncurrent Liabilities - Other  Total Noncurrent Liabilities	2,497 <b>16,840</b>
143	Inventories	-			
143.1	Allowance for Obsolete Inventory	-	300	Total Liabilities	42,775
143.1 144	Allowance for Obsolete Inventory Interprogram Due From	- 2,829	300 <b>DEFER</b>	Total Liabilities RED INFLOWS OF RESOURCES	
143.1 144 145	Allowance for Obsolete Inventory Interprogram Due From Assets Held for Sale	-	300 <u>DEFER</u> 400	Total Liabilities  RED INFLOWS OF RESOURCES  Deferred Inflows of Resources - Pension Related Items	
143.1 144	Allowance for Obsolete Inventory Interprogram Due From Assets Held for Sale Amounts To Be Provided	2,829 - -	300 <u>DEFER</u> 400 <u>EQUIT</u>	Total Liabilities  RED INFLOWS OF RESOURCES  Deferred Inflows of Resources - Pension Related Items  Y:	
143.1 144 145 146	Allowance for Obsolete Inventory Interprogram Due From Assets Held for Sale Amounts To Be Provided Total Other Current Assets	2,829 - - - - 4,376	300 <u>DEFER</u> 400	Total Liabilities  RED INFLOWS OF RESOURCES  Deferred Inflows of Resources - Pension Related Items  Y: Investment in General Fixed Assets	
143.1 144 145	Allowance for Obsolete Inventory Interprogram Due From Assets Held for Sale Amounts To Be Provided  Total Other Current Assets Total Current Assets	2,829 - -	300 <u>DEFER</u> 400 <u>EQUIT</u> 501	Total Liabilities  RED INFLOWS OF RESOURCES  Deferred Inflows of Resources - Pension Related Items  Y: Investment in General Fixed Assets  Contributed Capital	
143.1 144 145 146	Allowance for Obsolete Inventory Interprogram Due From Assets Held for Sale Amounts To Be Provided  Total Other Current Assets Total Current Assets Non-current Assets:	2,829 - - - - 4,376	300 <u>DEFER</u> 400 <u>EQUIT</u> 501	Total Liabilities  RED INFLOWS OF RESOURCES  Deferred Inflows of Resources - Pension Related Items  Y: Investment in General Fixed Assets  Contributed Capital  Project Notes (HUD)	
143.1 144 145 146 150	Allowance for Obsolete Inventory Interprogram Due From Assets Held for Sale Amounts To Be Provided  Total Other Current Assets Total Current Assets Non-current Assets: Fixed Assets	2,829 - - - 4,376 154,595	300 DEFER 400 EQUIT 501 502 503	Total Liabilities  RED INFLOWS OF RESOURCES  Deferred Inflows of Resources - Pension Related Items  Y: Investment in General Fixed Assets  Contributed Capital  Project Notes (HUD)  Long-term Debt - HUD Guaranteed	
143.1 144 145 146 150	Allowance for Obsolete Inventory Interprogram Due From Assets Held for Sale Amounts To Be Provided  Total Other Current Assets Total Current Assets  Non-current Assets: Fixed Assets Land	2,829 - - - - - - - - - - - - - - - - - - -	300 DEFER 400 EQUIT 501 502 503 504	Total Liabilities  RED INFLOWS OF RESOURCES  Deferred Inflows of Resources - Pension Related Items  Y: Investment in General Fixed Assets  Contributed Capital  Project Notes (HUD)  Long-term Debt - HUD Guaranteed  Net HUD PHA Contributions	
143.1 144 145 146 150	Allowance for Obsolete Inventory Interprogram Due From Assets Held for Sale Amounts To Be Provided  Total Other Current Assets Total Current Assets  Non-current Assets: Fixed Assets Land Infrastructure	2,829 - - - 4,376 154,595 500,000 2,758	300 DEFER 400 EQUIT 501 502 503 504 505	Total Liabilities  RED INFLOWS OF RESOURCES  Deferred Inflows of Resources - Pension Related Items  Y: Investment in General Fixed Assets  Contributed Capital  Project Notes (HUD)  Long-term Debt - HUD Guaranteed  Net HUD PHA Contributions  Other HUD Contributions	
143.1 144 145 146 150 161 168 162	Allowance for Obsolete Inventory Interprogram Due From Assets Held for Sale Amounts To Be Provided  Total Other Current Assets Total Current Assets  Non-current Assets:  Fixed Assets Land Infrastructure Buildings	2,829 - - - - - - - - - - - - - - - - - - -	300 DEFER 400 EQUIT 501 502 503 504 505 507	Total Liabilities  RED INFLOWS OF RESOURCES  Deferred Inflows of Resources - Pension Related Items Y: Investment in General Fixed Assets  Contributed Capital  Project Notes (HUD)  Long-term Debt - HUD Guaranteed  Net HUD PHA Contributions  Other HUD Contributions  Other Contributions	
143.1 144 145 146 150 161 168 162 163	Allowance for Obsolete Inventory Interprogram Due From Assets Held for Sale Amounts To Be Provided  Total Other Current Assets Total Current Assets Non-current Assets: Fixed Assets Land Infrastructure Buildings Furniture, Equipment & Machinery- Dwellings	2,829 - 4,376 154,595 500,000 2,758 43,659	300 DEFER 400 EQUIT 501 502 503 504 505	Total Liabilities  RED INFLOWS OF RESOURCES  Deferred Inflows of Resources - Pension Related Items  Y: Investment in General Fixed Assets  Contributed Capital  Project Notes (HUD)  Long-term Debt - HUD Guaranteed  Net HUD PHA Contributions  Other HUD Contributions	
143.1 144 145 146 150 161 168 162 163 164	Allowance for Obsolete Inventory Interprogram Due From Assets Held for Sale Amounts To Be Provided  Total Other Current Assets Total Current Assets  Non-current Assets: Fixed Assets Land Infrastructure Buildings Furniture, Equipment & Machinery- Dwellings Furniture, Equipment & Machinery - Administration	2,829 - - - 4,376 154,595 500,000 2,758	300 DEFER 400 EQUIT 501 502 503 504 505 507 508	Total Liabilities  RED INFLOWS OF RESOURCES  Deferred Inflows of Resources - Pension Related Items  Y: Investment in General Fixed Assets  Contributed Capital  Project Notes (HUD)  Long-term Debt - HUD Guaranteed  Net HUD PHA Contributions  Other HUD Contributions  Other Contributions  Total Contributed Capital	42,775 - - - - - - - -
143.1 144 145 146 150 161 168 162 163 164 165	Allowance for Obsolete Inventory Interprogram Due From Assets Held for Sale Amounts To Be Provided  Total Other Current Assets Total Current Assets Non-current Assets: Fixed Assets Land Infrastructure Buildings Furniture, Equipment & Machinery - Dwellings Furniture, Equipment & Machinery - Administration Leasehold Improvements	2,829 - - - - - - - - - - - - - - - - - - -	300 DEFER 400 EQUIT 501 502 503 504 505 507	Total Liabilities  RED INFLOWS OF RESOURCES  Deferred Inflows of Resources - Pension Related Items Y: Investment in General Fixed Assets  Contributed Capital  Project Notes (HUD)  Long-term Debt - HUD Guaranteed  Net HUD PHA Contributions  Other HUD Contributions  Other Contributions	
143.1 144 145 146 150 161 168 162 163 164 165 166	Allowance for Obsolete Inventory Interprogram Due From Assets Held for Sale Amounts To Be Provided  Total Other Current Assets Total Current Assets Non-current Assets: Fixed Assets Land Infrastructure Buildings Furniture, Equipment & Machinery- Dwellings Furniture, Equipment & Machinery - Administration Leasehold Improvements Accumulated Depreciation	2,829 - 4,376 154,595 500,000 2,758 43,659	300 DEFER 400 EQUIT 501 502 503 504 505 507 508	Total Liabilities  RED INFLOWS OF RESOURCES  Deferred Inflows of Resources - Pension Related Items  Y: Investment in General Fixed Assets  Contributed Capital  Project Notes (HUD)  Long-term Debt - HUD Guaranteed  Net HUD PHA Contributions  Other HUD Contributions  Other Contributions  Total Contributed Capital  Net Investment in Capital Assets	42,775 - - - - - - - -
143.1 144 145 146 150 161 168 162 163 164 165 166 167	Allowance for Obsolete Inventory Interprogram Due From Assets Held for Sale Amounts To Be Provided  Total Other Current Assets Total Current Assets Non-current Assets: Fixed Assets Land Infrastructure Buildings Furniture, Equipment & Machinery- Dwellings Furniture, Equipment & Machinery - Administration Leasehold Improvements Accumulated Depreciation Construction in Progress	2,829 - 4,376 154,595 500,000 2,758 43,659 - 176,236 - (34,134)	300 DEFER 400 EQUIT 501 502 503 504 505 507 508 508.1	Total Liabilities  RED INFLOWS OF RESOURCES  Deferred Inflows of Resources - Pension Related Items  Y: Investment in General Fixed Assets  Contributed Capital  Project Notes (HUD)  Long-term Debt - HUD Guaranteed  Net HUD PHA Contributions  Other HUD Contributions  Other Contributions  Total Contributed Capital  Net Investment in Capital Assets  Reserved Fund Balance:	42,775 - - - - - - - -
143.1 144 145 146 150 161 168 162 163 164 165 166 167 160	Allowance for Obsolete Inventory Interprogram Due From Assets Held for Sale Amounts To Be Provided  Total Other Current Assets Total Current Assets  Non-current Assets: Fixed Assets Land Infrastructure Buildings Furniture, Equipment & Machinery - Dwellings Furniture, Equipment & Machinery - Administration Leasehold Improvements Accumulated Depreciation Construction in Progress Total Fixed Assets - Net of Accumulated Depreciation	2,829 - - - - - - - - - - - - - - - - - - -	300 DEFER 400 EQUIT 501 502 503 504 505 507 508	Total Liabilities  RED INFLOWS OF RESOURCES  Deferred Inflows of Resources - Pension Related Items  Y: Investment in General Fixed Assets  Contributed Capital  Project Notes (HUD)  Long-term Debt - HUD Guaranteed  Net HUD PHA Contributions  Other HUD Contributions  Other Contributions  Total Contributed Capital  Net Investment in Capital Assets  Reserved Fund Balance: Fund Balance Reserved for Encumbrances/	42,775 - - - - - - - -
143.1 144 145 146 150 161 168 162 163 164 165 166 167 160 171	Allowance for Obsolete Inventory Interprogram Due From Assets Held for Sale Amounts To Be Provided  Total Other Current Assets Total Current Assets  Non-current Assets: Fixed Assets Land Infrastructure Buildings Furniture, Equipment & Machinery- Dwellings Furniture, Equipment & Machinery - Administration Leasehold Improvements Accumulated Depreciation Construction in Progress Total Fixed Assets - Net of Accumulated Depreciation Notes, Loans, Mortgages Receivable - Non Current	2,829 - 4,376 154,595 500,000 2,758 43,659 - 176,236 - (34,134)	300 DEFER 400 EQUIT 501 502 503 504 505 507 508 508.1	Total Liabilities  RED INFLOWS OF RESOURCES  Deferred Inflows of Resources - Pension Related Items Y: Investment in General Fixed Assets  Contributed Capital  Project Notes (HUD)  Long-term Debt - HUD Guaranteed  Net HUD PHA Contributions Other HUD Contributions Other Contributions  Total Contributed Capital  Net Investment in Capital Assets  Reserved Fund Balance: Fund Balance Reserved for Encumbrances/ Designated Fund Balance	42,775 - - - - - - - -
143.1 144 145 146 150 161 168 162 163 164 165 166 167 160 171 172	Allowance for Obsolete Inventory Interprogram Due From Assets Held for Sale Amounts To Be Provided  Total Other Current Assets Total Current Assets  Non-current Assets:  Fixed Assets Land Infrastructure Buildings Furniture, Equipment & Machinery- Dwellings Furniture, Equipment & Machinery - Administration Leasehold Improvements Accumulated Depreciation Construction in Progress Total Fixed Assets - Net of Accumulated Depreciation Notes, Loans, Mortgages Receivable - Non Current Notes, Loans, Mortgages Receivable - Non Current - Past Due	2,829 - 4,376 154,595 500,000 2,758 43,659 - 176,236 - (34,134)	300 DEFER 400 EQUIT: 501 502 503 504 505 507 508 508.1 509 510	Total Liabilities  RED INFLOWS OF RESOURCES  Deferred Inflows of Resources - Pension Related Items Y: Investment in General Fixed Assets  Contributed Capital  Project Notes (HUD)  Long-term Debt - HUD Guaranteed Net HUD PHA Contributions Other HUD Contributions Other Contributions  Total Contributed Capital  Net Investment in Capital Assets  Reserved Fund Balance: Fund Balance Reserved for Encumbrances/ Designated Fund Balance Fund Balance Reserved for Capital Activities	42,775 - - - - - - - -
143.1 144 145 146 150 161 168 162 163 164 165 166 167 160 171	Allowance for Obsolete Inventory Interprogram Due From Assets Held for Sale Amounts To Be Provided  Total Other Current Assets Total Current Assets  Non-current Assets: Fixed Assets Land Infrastructure Buildings Furniture, Equipment & Machinery- Dwellings Furniture, Equipment & Machinery - Administration Leasehold Improvements Accumulated Depreciation Construction in Progress Total Fixed Assets - Net of Accumulated Depreciation Notes, Loans, Mortgages Receivable - Non Current	2,829 - 4,376 154,595 500,000 2,758 43,659 - 176,236 - (34,134)	300 DEFER 400 EQUIT 501 502 503 504 505 507 508 508.1	Total Liabilities  RED INFLOWS OF RESOURCES  Deferred Inflows of Resources - Pension Related Items Y: Investment in General Fixed Assets  Contributed Capital  Project Notes (HUD)  Long-term Debt - HUD Guaranteed  Net HUD PHA Contributions Other HUD Contributions Other Contributions  Total Contributed Capital  Net Investment in Capital Assets  Reserved Fund Balance: Fund Balance Reserved for Encumbrances/ Designated Fund Balance	42,775 - - - - - - - -
143.1 144 145 146 150 161 168 162 163 164 165 166 167 160 171 172	Allowance for Obsolete Inventory Interprogram Due From Assets Held for Sale Amounts To Be Provided  Total Other Current Assets Total Current Assets  Non-current Assets:  Fixed Assets Land Infrastructure Buildings Furniture, Equipment & Machinery- Dwellings Furniture, Equipment & Machinery - Administration Leasehold Improvements Accumulated Depreciation Construction in Progress Total Fixed Assets - Net of Accumulated Depreciation Notes, Loans, Mortgages Receivable - Non Current Notes, Loans, Mortgages Receivable - Non Current - Past Due	2,829 4,376 154,595  500,000 2,758 43,659 176,236 (34,134) 688,519	300 DEFER 400 EQUIT: 501 502 503 504 505 507 508 508.1 509 510	Total Liabilities  RED INFLOWS OF RESOURCES  Deferred Inflows of Resources - Pension Related Items Y: Investment in General Fixed Assets  Contributed Capital  Project Notes (HUD)  Long-term Debt - HUD Guaranteed Net HUD PHA Contributions Other HUD Contributions Other Contributions  Total Contributed Capital  Net Investment in Capital Assets  Reserved Fund Balance: Fund Balance Reserved for Encumbrances/ Designated Fund Balance Fund Balance Reserved for Capital Activities	42,775 - - - - - - - -
143.1 144 145 146 150 161 168 162 163 164 165 166 167 160 171 172 173	Allowance for Obsolete Inventory Interprogram Due From Assets Held for Sale Amounts To Be Provided  Total Other Current Assets Total Current Assets  Non-current Assets:  Fixed Assets Land Infrastructure Buildings Furniture, Equipment & Machinery- Dwellings Furniture, Equipment & Machinery - Administration Leasehold Improvements Accumulated Depreciation Construction in Progress Total Fixed Assets - Net of Accumulated Depreciation Notes, Loans, Mortgages Receivable - Non Current Notes, Loans, Mortgages Receivable - Non Current - Past Due Grants Receivable - Non Current	2,829 4,376 154,595  500,000 2,758 43,659 176,236 (34,134) 688,519	300 DEFER 400 EQUIT: 501 502 503 504 505 507 508 508.1 509 510	Total Liabilities  RED INFLOWS OF RESOURCES  Deferred Inflows of Resources - Pension Related Items Y: Investment in General Fixed Assets  Contributed Capital  Project Notes (HUD)  Long-term Debt - HUD Guaranteed Net HUD PHA Contributions Other HUD Contributions Other Contributions  Total Contributed Capital  Net Investment in Capital Assets  Reserved Fund Balance: Fund Balance Reserved for Encumbrances/ Designated Fund Balance Fund Balance Reserved for Capital Activities	42,775 - - - - - - - -
143.1 144 145 146 150 161 168 162 163 164 165 166 167 160 171 172 173 174	Allowance for Obsolete Inventory Interprogram Due From Assets Held for Sale Amounts To Be Provided  Total Other Current Assets Total Current Assets  Non-current Assets:  Fixed Assets Land Infrastructure Buildings Furniture, Equipment & Machinery- Dwellings Furniture, Equipment & Machinery - Administration Leasehold Improvements Accumulated Depreciation Construction in Progress Total Fixed Assets - Net of Accumulated Depreciation Notes, Loans, Mortgages Receivable - Non Current Notes, Loans, Mortgages Receivable - Non Current - Past Due Grants Receivable - Non Current Other Assets	2,829 4,376 154,595  500,000 2,758 43,659 176,236 (34,134) 688,519	300 DEFER 400 EQUIT: 501 502 503 504 505 507 508 508.1 509 510 511	Total Liabilities  RED INFLOWS OF RESOURCES  Deferred Inflows of Resources - Pension Related Items Y: Investment in General Fixed Assets  Contributed Capital  Project Notes (HUD)  Long-term Debt - HUD Guaranteed  Net HUD PHA Contributions  Other HUD Contributions  Other Contributions  Total Contributed Capital  Net Investment in Capital Assets  Reserved Fund Balance: Fund Balance Reserved for Encumbrances/ Designated Fund Balance  Fund Balance Reserved for Capital Activities  Total Reserved Fund Balance	42,775 - - - - - - - -
143.1 144 145 146 150 161 168 162 163 164 165 166 167 160 171 172 173 174	Allowance for Obsolete Inventory Interprogram Due From Assets Held for Sale Amounts To Be Provided  Total Other Current Assets Total Current Assets  Non-current Assets:  Fixed Assets Land Infrastructure Buildings Furniture, Equipment & Machinery- Dwellings Furniture, Equipment & Machinery - Administration Leasehold Improvements Accumulated Depreciation Construction in Progress Total Fixed Assets - Net of Accumulated Depreciation Notes, Loans, Mortgages Receivable - Non Current Notes, Loans, Mortgages Receivable - Non Current Other Assets Investments in Joint Ventures	2,829 4,376 154,595  500,000 2,758 43,659 176,236 (34,134) 688,519	300 DEFER 400 EQUIT 501 502 503 504 505 507 508 508.1 509 510 511.1	Total Liabilities  RED INFLOWS OF RESOURCES  Deferred Inflows of Resources - Pension Related Items Y: Investment in General Fixed Assets  Contributed Capital Project Notes (HUD) Long-term Debt - HUD Guaranteed Net HUD PHA Contributions Other HUD Contributions Other Contributions  Total Contributed Capital  Net Investment in Capital Assets  Reserved Fund Balance: Fund Balance Reserved for Encumbrances/ Designated Fund Balance Fund Balance Reserved for Capital Activities  Total Reserved Fund Balance  Restricted Net Position	42,775 - - - - - - - -
143.1 144 145 146 150 161 168 162 163 164 165 166 167 160 171 172 173 174	Allowance for Obsolete Inventory Interprogram Due From Assets Held for Sale Amounts To Be Provided  Total Other Current Assets Total Current Assets  Non-current Assets: Fixed Assets Land Infrastructure Buildings Furniture, Equipment & Machinery- Dwellings Furniture, Equipment & Machinery - Administration Leasehold Improvements Accumulated Depreciation Construction in Progress Total Fixed Assets - Net of Accumulated Depreciation Notes, Loans, Mortgages Receivable - Non Current Notes, Loans, Mortgages Receivable - Non Current Other Assets Investments in Joint Ventures  Total Non-Current Assets	2,829 4,376 154,595  500,000 2,758 43,659 176,236 (34,134)	300 DEFER 400 EQUIT 501 502 503 504 505 507 508 508.1 509 510 511 511.1 512	Total Liabilities  RED INFLOWS OF RESOURCES  Deferred Inflows of Resources - Pension Related Items Y: Investment in General Fixed Assets  Contributed Capital Project Notes (HUD) Long-term Debt - HUD Guaranteed Net HUD PHA Contributions Other HUD Contributions Other Contributions  Total Contributed Capital  Net Investment in Capital Assets  Reserved Fund Balance: Fund Balance Reserved for Encumbrances/ Designated Fund Balance Fund Balance Reserved Fund Balance  Fund Balance Reserved Fund Balance  Restricted Net Position Undesignated Fund Balance/Retained Earnings	42,775 - - - - - - - - - - - - - - - - - -
143.1 144 145 146 150 161 168 162 163 164 165 166 167 160 171 172 173 174 176	Allowance for Obsolete Inventory Interprogram Due From Assets Held for Sale Amounts To Be Provided  Total Other Current Assets Total Current Assets  Non-current Assets: Fixed Assets Land Infrastructure Buildings Furniture, Equipment & Machinery- Dwellings Furniture, Equipment & Machinery - Administration Leasehold Improvements Accumulated Depreciation Construction in Progress Total Fixed Assets - Net of Accumulated Depreciation Notes, Loans, Mortgages Receivable - Non Current Notes, Loans, Mortgages Receivable - Non Current Other Assets Investments in Joint Ventures  Total Non-Current Assets Total Assets	2,829 4,376 154,595  500,000 2,758 43,659 176,236 (34,134)	300 DEFER 400 EQUIT 501 502 503 504 505 507 508 508.1 509 510 511 511.1 512 512.1	Total Liabilities  RED INFLOWS OF RESOURCES  Deferred Inflows of Resources - Pension Related Items Y: Investment in General Fixed Assets  Contributed Capital Project Notes (HUD) Long-term Debt - HUD Guaranteed Net HUD PHA Contributions Other HUD Contributions Other Contributions  Total Contributed Capital  Net Investment in Capital Assets  Reserved Fund Balance: Fund Balance Reserved for Encumbrances/ Designated Fund Balance Fund Balance Reserved Fund Balance  Fund Balance Reserved Fund Balance  Restricted Net Position Undesignated Fund Balance/Retained Earnings Unrestricted Net Position	42,775

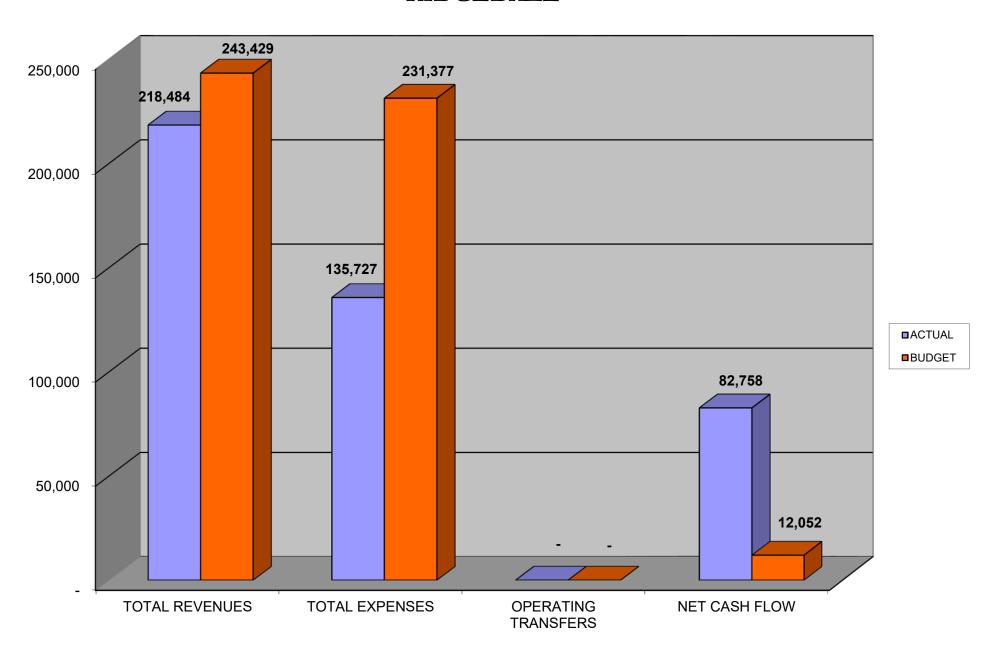
8/15/2018 8:49 AM

LINE ITEM	ACCT	DESCRIPTION	CURRENT MONTH Jul-18	CURRENT MONTH BUDGET	<u>DIFF</u>	% OF MTD BUDGET	YEAR TO DATE <u>ACTUAL</u>	YEAR TO DATE BUDGET	<u>DIFF</u>	% OF YTD BUDGET	ANNUAL BUDGET	BUDGET BALANCE REMAINING
REVE	NUE											
		ATING INCOME										
		GROSS POTENTIAL RENT	-	-	-	-	-	-	-	-	-	-
704	3422	LESS: VACANCY LOSS							<u>-</u>			
		NET TENANT REVENUE				<u>0%</u>				<u>0%</u>		
	3110	TENANT REVENUE - OTHER	-	-	-	-	-	-	-	-	-	-
			-	-	-	-	-	-	-	-	-	-
	3690	TENANT REVENUE - MAINTENANCE			<u> </u>				-			
703	3431	NET OPERATING REVENUE							-	<u> </u>		
706		HUD PHA OPERATING GRANT CFP / S8	-	-	-	-	-	-	-	-	-	-
708		OTHER GOVERNMENT GRANTS	-	-	-	-	-	-	-	-	-	-
711		INVESTMENT INCOME - UNRESTRICTED	-	10	(10)		-	70	(70)	0%	120	120
		MANAGEMENT FEE INCOME	15,870	11,291	4,579	141%	74,932	79,040	(4,108)	95%	135,497	60,565
		BOOKKEEPING FEE INCOME	-	830	(830)	0%	-	5,807	(5,807)	0%	9,954	9,954
744		ASSET MANAGEMENT FEE INCOME	-	-	-	-	-	-	-	-	-	-
714		FRAUD RECOVERY	10.005	44.405	4 500	4420/	04.504	- 77.077	- 6 607	4000/	422.502	40.000
715 720		OTHER REVENUE INVESTMENT INCOME - RESTRICTED	12,625	11,125	1,500	113%	84,564	77,877	6,687	109%	133,503	48,939
					F 000	4000/	450.405	400 700	(2.000)		070.074	440.570
		REVENUES	<u>28,495</u>	23,256	5,239	<u>123%</u>	<u>159,495</u>	<u>162,793</u>	(3,298)	<u>98%</u>	279,074	<u>119,579</u>
		G EXPENDITURES										
		ISTRATIVE							/a ==			
			15,205	14,314	891	106%	97,612	100,196	(2,584)	97%	171,765	74,153
912		EBC - ADMIN	3,698	4,623	(925)	80%	27,690	32,362	(4,672)	86%	55,478	27,788
	41/1	AUDITING FEES	-	167	(167)	0%	-	1,167	(1,167)	0%	2,000	2,000
		MANAGEMENT FEES BOOKKEEPING FEES	-	-	-	-	-	-	-	-	-	-
		ADVERTISING & MARKETING	-	-	-	-	-	-	-	-	-	-
		OFFICE EXPENSE	-	-	-	-	-	-	-	-	-	_
		LEGAL EXPENSE	-	-	-	-	_	-	_	-	_	_
		TRAVEL	_	_	_	_	_	_	_	_	_	_
916	4190	OTHER	4,045	2,067	1,979	196%	30,883	14,467	16,416	213%	24,800	(6,083)
		ADMINISTRATIVE	22,948	21,170	1.778	108%	156,185	148,192	7.993	105%	254.043	97,858
		T SERVICES	22,070	21,170	1,770	100 /0	100,100	170,132	1,555	100 / 0	204,040	37,000
921		SALARIES	_	_		_	_	_	_	_	_	_
923		EBC - TNT SVCS	_	_	_	_	_	_	_	_	_	_
		OTHER	_	_	_	_	_	_	_	_	_	_
		TENANT SERVICES			_				_	_		
	UTILITI					=				=		
		WATER	18	21	(2)	89%	65	146	(81)	44%	250	185
932		ELECTRICITY	78	42	37	188%	2,038	292	1,746	699%	500	(1,538)
933	4330	NATURAL GAS	16	-	16	10070	103	292	1,740	-	-	(103)
938		SEWER AND OTHER	40	42	(1)	97%	121	292	(171)	41%	500	379
		UTILITIES	153	104	49	147%	2,326	729	1,597	319%	1,250	(1,076)
		- ··-··-			-70	1-11-70			.,,007	0.070		(1,070)

LINE	ACCT		CURRENT MONTH	CURRENT MONTH		% OF MTD	YEAR TO DATE	YEAR TO DATE		% OF YTD	ANNUAL	BUDGET BALANCE
<u>ITEM</u>	# ODDIN	DESCRIPTION ADVINE SOPERATIONS	<u>Jul-18</u>	BUDGET	DIFF	BUDGET	ACTUAL	BUDGET	<u>DIFF</u>	BUDGET	BUDGET	REMAINING
941		ARY MAINT & OPERATIONS  LABOR										
945		EMPLOYEE BENEFITS - MAINTENANCE	_	-	_	-	_	-	_	-	-	_
943			105	_	105	_	1,821	_	1,821	_	_	(1,821)
0.0	20	CONTRACT COSTS			.00		.,02.		.,02.			(1,021)
943		GARBAGE & TRASH	50	-	50	-	150	-	150	-	-	(150)
		COOLING / AIR CONDITIONING	-	-	-	-	-	-	-	-	-	` -
		ELEVATOR MAINTENANCE	-	-	-	-	-	-	-	-	-	-
		LANDSCAPE & GROUNDS	-	-	-	-	-	-	-	-	-	-
		UNIT TURNAROUNDS	-	-	-	-	-	-	-	-	-	-
		ELECTRICAL	-	-	-	-	-	-	-	-	-	-
		PLUMBING	-	-	-	-	-	-	-	-	-	-
		EXTERMINATION	-	-	-	-	-	-	-	-	-	-
		JANITORIAL ROUTINE MAINTENANCE	-	-	-	-	10,300	-	10,300	-	-	(10,300)
943	4430	OTHER MISCELLANEOUS CONTRACT COSTS	-	-	-	-	10,300	-	10,300	-	-	(10,300)
		ORDINARY MAINT & OPER	155		155		12,271		12,271			(12,271)
		ECTIVE SERVICES	133		133	=	12,211		12,211	=		(12,211)
		PROTECTIVE SERVICES CONTRACT COSTS	_	_	_	_	_	_	_	_	_	_
		PROTECTIVE SERVICES OTHER	_	_	_	_	_	_	_	_	_	_
	ΤΟΤΔΙ	PROTECTIVE SERVICES										
	INSUR					=				=		
961		INSURANCE	_	543	(543)	<u>0</u> %	388	3,802	(3,414)	10%	6,518	6,130
969	TOTAL	. INSURANCE EXPENSES		543	(543)	<u>0</u> %	388	3,802	(3,414)	10%	6,518	6,130
000		RAL EXPENSES				<u>• ,, , , , , , , , , , , , , , , , , , </u>						
962			53	833	(780)	6%	12,059	5,833	6,225	207%	10,000	(2,059)
002	.000	COMPENSATED ABSENCES	-	-	(. 55)	-		-	-	-	-	(2,000)
		PAYMENTS IN LIEU OF TAXES	-	-	-	-	_	-	_	-	-	_
		BAD DEBTS	-	-	-	-	-	-	-	-	-	-
		INTEREST EXPENSE		<u>-</u>								
	TOTAL	GENERAL EXPENSES	53	833	(780)	<u>6</u> %	12,059	5,833	6,225	<u>207</u> %	10,000	(2,059)
969	TOTAL	OPERATING EXPENDITURES	23,309	22,651	658	<u>103%</u>	183,229	158,556	24,672	<u>116%</u>	271,811	88,582
970	CASH	FLOW FROM OPERATIONS	<u>5,186</u>	605	4,581	<u>857%</u>	(23,734)	4,237	(27,970)	<u>-560%</u>	7,263	30,997
	OTHER	R FINANCIAL ITEMS-SOURCES & (USES)										
		OPERATING TRANSFERS IN	-	-	-	-	-	-	-	-	-	-
		OPERATING TRANSFERS OUT	-	-	-	-	-	-	-	-	-	-
		INTER-AMP EXCESS TRANSFER IN	-	-	-	-	-	-	-	-	-	-
		INTER AMP EXCESS TRANSFER OUT	-	-	-	-	-	-	-	-	-	-
		TRANSFERS FROM PROGRAM TO AMP GROUND LEASE	-	-	-	-	-	-	-	-	-	-
		HUD GRANTS - CAPITAL CONTRIBUTIONS	_	-	_	-	_	-	_	-	-	_
		DEBT SERVICE PAYMENT - INTEREST	_	_	_	_	_	_	_	_	_	_
		DEBT SERVICE PAYMENT - PRINCIPAL	_	_	_	_	_	_	_	_	_	_
971	4610		-	-	-	-	_	-	_	-	-	_
		DEPRECIATION	-	-	-	-	-	-	-	-	-	-
973	4715	HOUSING ASSISTANCE PAYMENTS	-	-	-	-	-	-	-	-	-	-
		OTHER ITEMS - TRANS TO RESERVES										
	TOTAL	OTHER EXPENSES				=	=			=		
900	TOTAL	. EXPENDITURES	23,309	22,651	658	<u>103%</u>	183,229	158,556	24,672	<u>116%</u>	271,811	88,582
	DEPRE	ECIATION ADD BACK				-				<u>-</u>		
	NET CA	ASH FLOW	5,186	605	4,581	<u>857%</u>	(23,734)	4,237	(27,970)	<u>-560%</u>	7,263	30,997

LINE ACCT  ITEM # DESCRIPTION  INCOME	CURRENT MONTH Jul-18	CURRENT MONTH BUDGET	<u>DIFF</u>	% OF MTD <u>BUDGET</u>	YEAR TO DATE ACTUAL	YEAR TO DATE BUDGET	<u>DIFF</u>	% OF YTD <u>BUDGET</u>	ANNUAL BUDGET	BUDGET BALANCE REMAINING
HUD PHA GRANTS										
3401 CAPITAL FUND REVENUE - SOFT COSTS	_	-	-	_	-	-	-	-	-	-
3401.1 CFP CAPITAL EXPENDITURES	-	-	-	-	-	-	-	-	-	-
3410 SECTION 8 HAP INCOME	-	-	-	-	-	-	-	-	-	-
3410.1 ADMINISTRATIVE FEES EARNED	-	-	-	-	-	-	-	-	-	-
3410.2 PORT IN ADMINISTRATIVE FEES EARNED		<u>-</u>	<u> </u>							
TOTAL HUD PHA GRANTS				<u>-</u>				<u>-</u>		
EXPENSES	·									
ADMINISTRATIVE OFFICE EXPENSES										
4130 LEGAL	_	417	417	0%	112	2,917	2,805	4%	5,000	4,888
4140 STAFF TRAINING	69	83	14	83%	958	583	(375)	164%	1,000	42
4150 TRAVEL	438	83	(354)	525%	2,323	583	(1,739)	398%	1,000	(1,323)
4170 ACCOUNTING	-	150	150	0%	453	1,050	597	43%	1,800	1,347
4190 SUNDRY	2,175	500	(1,675)	435%	14,529	3,500	(11,029)	415%	6,000	(8,529)
4190.2 TELEPHONE/COMMUNICATIONS	954	250	(704)	381%	5,589	1,750	(3,839)	319%	3,000	(2,589)
4190.3 POSTAGE	-	83	83	0%	1,618	583	(1,034)	277%	1,000	(618)
4190 OFFICE SUPPLIES	-	500	500	0%	-	3,500	3,500	0%	6,000	6,000
4190 CONTRACT COST-COPIER/SECURITY	330	-	(330)	-	846	-	(846)	-	-	(846)
4190 EVICTION COST	-	-	-	-	-	-	-	-	-	-
4190.9 CONTRACT COST - ADMIN	80		(80)	-	4,456		(4,456)	-		(4,456)
TOTAL ADMINISTRATIVE	4,045	2,067	(1,979)	<u>196%</u>	<u> 30,883</u>	<u>14,467</u>	(16,416)	<u>213%</u>	24,800	(6,083)
TOTAL GENERAL EXPENSES										
4590 OTHER GENERAL EXPENSE	53	833	780	6%	12,059	5,833	(6,225)	207%	10,000	(2,059)
4590 FSS CONTRIBUTIONS	_	-	-	_	-	-	-	-	-	-
4590.5 ASSET MANAGEMENT FEE	-	-	-	-	-	-	-	-	-	-
4590.6 OTHER FEES						<u> </u>				
TOTAL OTHER GENERAL EXPENSES	<u>53</u>	833	780	<u>6%</u>	12,059	5,833	(6,225)	<u>207%</u>	10,000	(2,059)

#### **RIDGEDALE**



#### **RIDGEDALE - STATEMENT OF NET POSITION**

ASSET	r <u>s</u>		LIABIL	<u>LITIES</u>	
	Current Assets:			Current Liabilities:	
	<u>Cash</u>		311	Bank Overdraft	-
111	Unrestricted	78,023	312	Accounts Payable < <u>=</u> 90 Days	-
115	Cash - Restricted for Payment of Current Liabilities	-	313	Accounts payable >90 Days Past Due	-
112	Cash - Restricted Mod and Development	-	321	Accrued Wage/Payroll Taxes Payable	968
113	Cash - Other restricted	-	322	Accrued Compensated Absences - Current Portion	2,585
114	Cash - Tenant Security Deposits	6,284	324	Accrued Contingency Liability	-
100	Total Cash	84,306	325	Accrued Interest Payable	-
	Receivables		331	Accounts Payable - HUD PHA Programs	_
121	Accounts Receivable - PHA Projects	-	332	Accounts Payable - PHA Projects	_
122	Accounts Receivable - HUD Other Projects	-	333	Accounts Payable - Other Government	451
124	Accounts Receivable - Other Government	-	341	Tenant Security Deposits	6,284
125	Accounts Receivable - Miscellaneous	_	342	Unearned Revenue	48
126	Accounts Receivable - Tenants Dwelling Rents	2,701	343	Current Portion of Long-term Debt - Capital Projects	10,238
126.1	Allowance for Doubtful Accounts - Dwelling Rents	(900)	344	Current Portion of Long-term Debt - Operating Borrowings	-
126.2	Allowance for Doubtful Accounts - Other	-	348	Loan Liability - Current	_
127	Notes and Mortgages Receivable - Current	_	345	Other Current Liabilities	_
128	Fraud Recovery	_	346	Accrued Liabilities - Other	_
120	Allowance for Doubtful Accounts - Fraud	_	347	Interprogram Due To	2,829
129	Accrued Interest Receivable	_	310	Total Current Liabilities	23,404
120	Total Receivables - Net of Allowances for doubtful accts	1,801	010	Non-current Liabilities:	20,404
120	Total Necelvables - Net of Allowances for doubtful accts	1,001	351	Long-term Debt, Net of Current - Capital Projects	1.396.482
131	Investments - Unrestricted	_	352	Net Pension Liability & OPEB	1,390,462
135	Investments - Onlestricted Investments - Restricted for Payments of Current Liabilities	-	354	•	-
	•			Accrued Compensated Absences - Non Current	-
132	Investments - Restricted	80,822	355	Loan Liability - Non Current	-
142	Prepaid Expenses and Other Assets	8,779	353	Noncurrent Liabilities - Other	<del></del>
143	Inventories	-	350	Total Noncurrent Liabilities	1,396,482
143.1	Allowance for Obsolete Inventory	-	300	Total Liabilities	1,396,482 1,419,886
143.1 144	Allowance for Obsolete Inventory Interprogram Due From	- -	300 <u>DEFER</u>	Total Liabilities RRED INFLOWS OF RESOURCES	
143.1 144 145	Allowance for Obsolete Inventory Interprogram Due From Assets Held for Sale	- - -	300 <u>DEFER</u> 400	Total Liabilities  RED INFLOWS OF RESOURCES  Deferred Inflows of Resources - Pension Related Items	
143.1 144	Allowance for Obsolete Inventory Interprogram Due From Assets Held for Sale Amounts To Be Provided		300 <u>DEFER</u> 400 <u>EQUIT</u>	Total Liabilities  RED INFLOWS OF RESOURCES  Deferred Inflows of Resources - Pension Related Items  Y:	
143.1 144 145 146	Allowance for Obsolete Inventory Interprogram Due From Assets Held for Sale Amounts To Be Provided Total Other Current Assets	89,601	300 <u>DEFER</u> 400	Total Liabilities  RED INFLOWS OF RESOURCES  Deferred Inflows of Resources - Pension Related Items  Y:  Investment in General Fixed Assets	
143.1 144 145	Allowance for Obsolete Inventory Interprogram Due From Assets Held for Sale Amounts To Be Provided  Total Other Current Assets Total Current Assets		300 <u>DEFER</u> 400 <u>EQUIT</u> 501	Total Liabilities  RED INFLOWS OF RESOURCES  Deferred Inflows of Resources - Pension Related Items  Y:  Investment in General Fixed Assets  Contributed Capital	
143.1 144 145 146	Allowance for Obsolete Inventory Interprogram Due From Assets Held for Sale Amounts To Be Provided  Total Other Current Assets Total Current Assets Non-current Assets:	89,601	300 <u>DEFER</u> 400 <u>EQUIT</u> 501	Total Liabilities  RED INFLOWS OF RESOURCES  Deferred Inflows of Resources - Pension Related Items  Y:  Investment in General Fixed Assets  Contributed Capital  Project Notes (HUD)	
143.1 144 145 146 150	Allowance for Obsolete Inventory Interprogram Due From Assets Held for Sale Amounts To Be Provided  Total Other Current Assets Total Current Assets Non-current Assets: Fixed Assets	89,601 175,709	300 DEFER 400 EQUIT 501 502 503	Total Liabilities  RED INFLOWS OF RESOURCES  Deferred Inflows of Resources - Pension Related Items  Y:  Investment in General Fixed Assets  Contributed Capital  Project Notes (HUD)  Long-term Debt - HUD Guaranteed	
143.1 144 145 146 150	Allowance for Obsolete Inventory Interprogram Due From Assets Held for Sale Amounts To Be Provided  Total Other Current Assets Total Current Assets Non-current Assets: Fixed Assets Land	89,601	300 DEFER 400 EQUIT 501 502 503 504	Total Liabilities  RED INFLOWS OF RESOURCES  Deferred Inflows of Resources - Pension Related Items  Y:  Investment in General Fixed Assets  Contributed Capital  Project Notes (HUD)  Long-term Debt - HUD Guaranteed  Net HUD PHA Contributions	
143.1 144 145 146 150	Allowance for Obsolete Inventory Interprogram Due From Assets Held for Sale Amounts To Be Provided  Total Other Current Assets Total Current Assets Non-current Assets: Fixed Assets	89,601 175,709	300 DEFER 400 EQUIT 501 502 503 504 505	Total Liabilities  RED INFLOWS OF RESOURCES  Deferred Inflows of Resources - Pension Related Items  Y: Investment in General Fixed Assets  Contributed Capital  Project Notes (HUD)  Long-term Debt - HUD Guaranteed  Net HUD PHA Contributions  Other HUD Contributions	
143.1 144 145 146 150 161 168 162	Allowance for Obsolete Inventory Interprogram Due From Assets Held for Sale Amounts To Be Provided  Total Other Current Assets Total Current Assets  Non-current Assets:  Fixed Assets Land Infrastructure Buildings	89,601 175,709	300 DEFER 400 EQUIT 501 502 503 504 505 507	Total Liabilities  RED INFLOWS OF RESOURCES  Deferred Inflows of Resources - Pension Related Items  Y: Investment in General Fixed Assets  Contributed Capital  Project Notes (HUD)  Long-term Debt - HUD Guaranteed  Net HUD PHA Contributions  Other HUD Contributions  Other Contributions	
143.1 144 145 146 150	Allowance for Obsolete Inventory Interprogram Due From Assets Held for Sale Amounts To Be Provided  Total Other Current Assets Total Current Assets  Non-current Assets: Fixed Assets Land Infrastructure	89,601 175,709	300 DEFER 400 EQUIT 501 502 503 504 505	Total Liabilities  RED INFLOWS OF RESOURCES  Deferred Inflows of Resources - Pension Related Items  Y: Investment in General Fixed Assets  Contributed Capital  Project Notes (HUD)  Long-term Debt - HUD Guaranteed  Net HUD PHA Contributions  Other HUD Contributions	
143.1 144 145 146 150 161 168 162	Allowance for Obsolete Inventory Interprogram Due From Assets Held for Sale Amounts To Be Provided  Total Other Current Assets Total Current Assets  Non-current Assets:  Fixed Assets Land Infrastructure Buildings	89,601 175,709	300 DEFER 400 EQUIT 501 502 503 504 505 507	Total Liabilities  RED INFLOWS OF RESOURCES  Deferred Inflows of Resources - Pension Related Items  Y: Investment in General Fixed Assets  Contributed Capital  Project Notes (HUD)  Long-term Debt - HUD Guaranteed  Net HUD PHA Contributions  Other HUD Contributions  Other Contributions	
143.1 144 145 146 150 161 168 162 163	Allowance for Obsolete Inventory Interprogram Due From Assets Held for Sale Amounts To Be Provided  Total Other Current Assets Total Current Assets Non-current Assets: Fixed Assets Land Infrastructure Buildings Furniture, Equipment & Machinery- Dwellings	89,601 175,709 100,000 - 1,180,514	300 DEFER 400 EQUIT 501 502 503 504 505 507	Total Liabilities  RED INFLOWS OF RESOURCES  Deferred Inflows of Resources - Pension Related Items  Y: Investment in General Fixed Assets  Contributed Capital  Project Notes (HUD)  Long-term Debt - HUD Guaranteed  Net HUD PHA Contributions  Other HUD Contributions  Other Contributions	
143.1 144 145 146 150 161 168 162 163 164	Allowance for Obsolete Inventory Interprogram Due From Assets Held for Sale Amounts To Be Provided  Total Other Current Assets Total Current Assets Non-current Assets: Fixed Assets Land Infrastructure Buildings Furniture, Equipment & Machinery- Dwellings Furniture, Equipment & Machinery - Administration	89,601 175,709 100,000 - 1,180,514	300 DEFER 400 EQUIT 501 502 503 504 505 507 508	Total Liabilities  RED INFLOWS OF RESOURCES  Deferred Inflows of Resources - Pension Related Items  Y: Investment in General Fixed Assets  Contributed Capital  Project Notes (HUD)  Long-term Debt - HUD Guaranteed  Net HUD PHA Contributions  Other HUD Contributions  Other Contributions  Total Contributed Capital	1,419,886
143.1 144 145 146 150 161 168 162 163 164 165	Allowance for Obsolete Inventory Interprogram Due From Assets Held for Sale Amounts To Be Provided  Total Other Current Assets Total Current Assets Non-current Assets: Fixed Assets Land Infrastructure Buildings Furniture, Equipment & Machinery - Dwellings Furniture, Equipment & Machinery - Administration Leasehold Improvements	100,000 1,180,514 48,213	300 DEFER 400 EQUIT 501 502 503 504 505 507 508	Total Liabilities  RED INFLOWS OF RESOURCES  Deferred Inflows of Resources - Pension Related Items  Y: Investment in General Fixed Assets  Contributed Capital  Project Notes (HUD)  Long-term Debt - HUD Guaranteed  Net HUD PHA Contributions  Other HUD Contributions  Other Contributions  Total Contributed Capital	1,419,886
143.1 144 145 146 150 161 168 162 163 164 165 166	Allowance for Obsolete Inventory Interprogram Due From Assets Held for Sale Amounts To Be Provided  Total Other Current Assets Total Current Assets Non-current Assets: Fixed Assets Land Infrastructure Buildings Furniture, Equipment & Machinery- Dwellings Furniture, Equipment & Machinery - Administration Leasehold Improvements Accumulated Depreciation	100,000 1,180,514 48,213	300 DEFER 400 EQUIT 501 502 503 504 505 507 508	Total Liabilities  RED INFLOWS OF RESOURCES  Deferred Inflows of Resources - Pension Related Items  Y: Investment in General Fixed Assets  Contributed Capital  Project Notes (HUD) Long-term Debt - HUD Guaranteed Net HUD PHA Contributions Other HUD Contributions Other Contributions  Total Contributed Capital  Net Investment in Capital Assets	1,419,886
143.1 144 145 146 150 161 168 162 163 164 165 166 167	Allowance for Obsolete Inventory Interprogram Due From Assets Held for Sale Amounts To Be Provided  Total Other Current Assets Total Current Assets Non-current Assets: Fixed Assets Land Infrastructure Buildings Furniture, Equipment & Machinery- Dwellings Furniture, Equipment & Machinery - Administration Leasehold Improvements Accumulated Depreciation Construction in Progress	100,000 - 1,180,514 - 48,213 - (316,658)	300 DEFER 400 EQUIT 501 502 503 504 505 507 508 508.1	Total Liabilities  RED INFLOWS OF RESOURCES  Deferred Inflows of Resources - Pension Related Items  Y:  Investment in General Fixed Assets  Contributed Capital  Project Notes (HUD)  Long-term Debt - HUD Guaranteed  Net HUD PHA Contributions  Other HUD Contributions  Other Contributions  Total Contributed Capital  Net Investment in Capital Assets  Reserved Fund Balance:	1,419,886
143.1 144 145 146 150 161 168 162 163 164 165 166 167 160	Allowance for Obsolete Inventory Interprogram Due From Assets Held for Sale Amounts To Be Provided  Total Other Current Assets Total Current Assets  Non-current Assets: Fixed Assets Land Infrastructure Buildings Furniture, Equipment & Machinery- Dwellings Furniture, Equipment & Machinery - Administration Leasehold Improvements Accumulated Depreciation Construction in Progress Total Fixed Assets - Net of Accumulated Depreciation	100,000 - 1,180,514 - 48,213 - (316,658)	300 DEFER 400 EQUIT 501 502 503 504 505 507 508 508.1	Total Liabilities  RED INFLOWS OF RESOURCES  Deferred Inflows of Resources - Pension Related Items  Y:  Investment in General Fixed Assets  Contributed Capital  Project Notes (HUD)  Long-term Debt - HUD Guaranteed  Net HUD PHA Contributions  Other HUD Contributions  Other Contributions  Total Contributed Capital  Net Investment in Capital Assets  Reserved Fund Balance: Fund Balance Reserved for Encumbrances/	1,419,886
143.1 144 145 146 150 161 168 162 163 164 165 166 167 160 171	Allowance for Obsolete Inventory Interprogram Due From Assets Held for Sale Amounts To Be Provided  Total Other Current Assets Total Current Assets  Non-current Assets: Fixed Assets Land Infrastructure Buildings Furniture, Equipment & Machinery- Dwellings Furniture, Equipment & Machinery - Administration Leasehold Improvements Accumulated Depreciation Construction in Progress Total Fixed Assets - Net of Accumulated Depreciation Notes, Loans, Mortgages Receivable - Non Current	100,000 - 1,180,514 - 48,213 - (316,658)	300 DEFER 400 EQUIT 501 502 503 504 505 507 508 508.1	Total Liabilities  RED INFLOWS OF RESOURCES  Deferred Inflows of Resources - Pension Related Items  Y:  Investment in General Fixed Assets  Contributed Capital  Project Notes (HUD)  Long-term Debt - HUD Guaranteed  Net HUD PHA Contributions  Other HUD Contributions  Other Contributions  Total Contributed Capital  Net Investment in Capital Assets  Reserved Fund Balance:  Fund Balance Reserved for Encumbrances/  Designated Fund Balance	1,419,886
143.1 144 145 146 150 161 168 162 163 164 165 166 167 160 171 172 173	Allowance for Obsolete Inventory Interprogram Due From Assets Held for Sale Amounts To Be Provided  Total Other Current Assets Total Current Assets  Non-current Assets: Fixed Assets Land Infrastructure Buildings Furniture, Equipment & Machinery- Dwellings Furniture, Equipment & Machinery - Administration Leasehold Improvements Accumulated Depreciation Construction in Progress Total Fixed Assets - Net of Accumulated Depreciation Notes, Loans, Mortgages Receivable - Non Current Notes, Loans, Mortgages Receivable - Non Current - Past Due	100,000 - 1,180,514 - 48,213 - (316,658)	300 DEFER 400 EQUIT 501 502 503 504 505 507 508 508.1 509 510	Total Liabilities  RED INFLOWS OF RESOURCES  Deferred Inflows of Resources - Pension Related Items  Y: Investment in General Fixed Assets  Contributed Capital  Project Notes (HUD)  Long-term Debt - HUD Guaranteed  Net HUD PHA Contributions  Other HUD Contributions  Other Contributions  Total Contributed Capital  Net Investment in Capital Assets  Reserved Fund Balance: Fund Balance Reserved for Encumbrances/ Designated Fund Balance Fund Balance Reserved for Capital Activities	1,419,886
143.1 144 145 146 150 161 168 162 163 164 165 166 167 160 171 172 173 174	Allowance for Obsolete Inventory Interprogram Due From Assets Held for Sale Amounts To Be Provided  Total Other Current Assets Total Current Assets  Non-current Assets: Fixed Assets Land Infrastructure Buildings Furniture, Equipment & Machinery- Dwellings Furniture, Equipment & Machinery - Administration Leasehold Improvements Accumulated Depreciation Construction in Progress Total Fixed Assets - Net of Accumulated Depreciation Notes, Loans, Mortgages Receivable - Non Current Notes, Loans, Mortgages Receivable - Non Current Other Assets	100,000 - 1,180,514 - 48,213 - (316,658)	300 DEFER 400 EQUIT 501 502 503 504 505 507 508 508.1 509 510 511	Total Liabilities  RED INFLOWS OF RESOURCES  Deferred Inflows of Resources - Pension Related Items  Y: Investment in General Fixed Assets  Contributed Capital  Project Notes (HUD)  Long-term Debt - HUD Guaranteed  Net HUD PHA Contributions  Other HUD Contributions  Other Contributions  Total Contributed Capital  Net Investment in Capital Assets  Reserved Fund Balance: Fund Balance Reserved for Encumbrances/ Designated Fund Balance  Fund Balance Reserved for Capital Activities  Total Reserved Fund Balance	1,419,886  (394,651)
143.1 144 145 146 150 161 168 162 163 164 165 166 167 160 171 172 173	Allowance for Obsolete Inventory Interprogram Due From Assets Held for Sale Amounts To Be Provided  Total Other Current Assets Total Current Assets  Non-current Assets: Fixed Assets Land Infrastructure Buildings Furniture, Equipment & Machinery- Dwellings Furniture, Equipment & Machinery - Administration Leasehold Improvements Accumulated Depreciation Construction in Progress Total Fixed Assets - Net of Accumulated Depreciation Notes, Loans, Mortgages Receivable - Non Current Notes, Loans, Mortgages Receivable - Non Current Other Assets Investments in Joint Ventures	100,000 - 1,180,514 - 48,213 - (316,658)	300 DEFER 400 EQUIT 501 502 503 504 505 507 508 508.1 509 510 511.1	Total Liabilities  RED INFLOWS OF RESOURCES  Deferred Inflows of Resources - Pension Related Items  Y: Investment in General Fixed Assets  Contributed Capital Project Notes (HUD) Long-term Debt - HUD Guaranteed Net HUD PHA Contributions Other HUD Contributions Other Contributions  Total Contributed Capital  Net Investment in Capital Assets  Reserved Fund Balance: Fund Balance Reserved for Encumbrances/ Designated Fund Balance Fund Balance Reserved for Capital Activities  Total Reserved Fund Balance  Restricted Net Position	1,419,886
143.1 144 145 146 150 161 168 162 163 164 165 166 167 160 171 172 173 174	Allowance for Obsolete Inventory Interprogram Due From Assets Held for Sale Amounts To Be Provided  Total Other Current Assets Total Current Assets  Non-current Assets: Fixed Assets Land Infrastructure Buildings Furniture, Equipment & Machinery- Dwellings Furniture, Equipment & Machinery - Administration Leasehold Improvements Accumulated Depreciation Construction in Progress Total Fixed Assets - Net of Accumulated Depreciation Notes, Loans, Mortgages Receivable - Non Current Notes, Loans, Mortgages Receivable - Non Current Other Assets Investments in Joint Ventures  Total Non-Current Assets	89,601 175,709 100,000 - 1,180,514 - 48,213 - (316,658) - 1,012,070	300 DEFER 400 EQUIT 501 502 503 504 505 507 508 508.1 509 510 511.1 512	Total Liabilities  RED INFLOWS OF RESOURCES  Deferred Inflows of Resources - Pension Related Items  Y: Investment in General Fixed Assets  Contributed Capital Project Notes (HUD) Long-term Debt - HUD Guaranteed Net HUD PHA Contributions Other HUD Contributions Other Contributions  Total Contributed Capital  Net Investment in Capital Assets  Reserved Fund Balance: Fund Balance Reserved for Encumbrances/ Designated Fund Balance Fund Balance Reserved Fund Balance  Fund Balance Reserved Fund Balance  Restricted Net Position Undesignated Fund Balance/Retained Earnings	1,419,886
143.1 144 145 146 150 161 168 162 163 164 165 166 167 160 171 172 173 174 176	Allowance for Obsolete Inventory Interprogram Due From Assets Held for Sale Amounts To Be Provided  Total Other Current Assets Total Current Assets Non-current Assets: Fixed Assets Land Infrastructure Buildings Furniture, Equipment & Machinery- Dwellings Furniture, Equipment & Machinery - Administration Leasehold Improvements Accumulated Depreciation Construction in Progress Total Fixed Assets - Net of Accumulated Depreciation Notes, Loans, Mortgages Receivable - Non Current Notes, Loans, Mortgages Receivable - Non Current Cother Assets Investments in Joint Ventures  Total Non-Current Assets Total Assets	89,601 175,709 100,000 - 1,180,514 - 48,213 - (316,658) - 1,012,070	300 DEFER 400 EQUIT 501 502 503 504 505 507 508 508.1 509 510 511.1 512 512.1	Total Liabilities  RED INFLOWS OF RESOURCES  Deferred Inflows of Resources - Pension Related Items  Y: Investment in General Fixed Assets  Contributed Capital Project Notes (HUD) Long-term Debt - HUD Guaranteed Net HUD PHA Contributions Other HUD Contributions Other Contributions  Total Contributed Capital  Net Investment in Capital Assets  Reserved Fund Balance: Fund Balance Reserved for Encumbrances/ Designated Fund Balance Fund Balance Reserved Fund Balance  Fund Balance Reserved Fund Balance  Restricted Net Position  Undesignated Fund Balance/Retained Earnings Unrestricted Net Position	1,419,886  (394,651)
143.1 144 145 146 150 161 168 162 163 164 165 166 167 160 171 172 173 174	Allowance for Obsolete Inventory Interprogram Due From Assets Held for Sale Amounts To Be Provided  Total Other Current Assets Total Current Assets  Non-current Assets: Fixed Assets Land Infrastructure Buildings Furniture, Equipment & Machinery- Dwellings Furniture, Equipment & Machinery - Administration Leasehold Improvements Accumulated Depreciation Construction in Progress Total Fixed Assets - Net of Accumulated Depreciation Notes, Loans, Mortgages Receivable - Non Current Notes, Loans, Mortgages Receivable - Non Current Other Assets Investments in Joint Ventures  Total Non-Current Assets	89,601 175,709 100,000 - 1,180,514 - 48,213 - (316,658) - 1,012,070	300 DEFER 400 EQUIT 501 502 503 504 505 507 508 508.1 509 510 511.1 512	Total Liabilities  RED INFLOWS OF RESOURCES  Deferred Inflows of Resources - Pension Related Items  Y: Investment in General Fixed Assets  Contributed Capital Project Notes (HUD) Long-term Debt - HUD Guaranteed Net HUD PHA Contributions Other HUD Contributions Other Contributions  Total Contributed Capital  Net Investment in Capital Assets  Reserved Fund Balance: Fund Balance Reserved for Encumbrances/ Designated Fund Balance Fund Balance Reserved Fund Balance  Fund Balance Reserved Fund Balance  Restricted Net Position Undesignated Fund Balance/Retained Earnings	1,419,886

8/15/2018 8:49 AM

#### **RIDGEDALE**

LINE ITEM REVE	ACCT	<u>DESCRIPTION</u>	CURRENT MONTH Jul-18	CURRENT MONTH BUDGET	<u>DIFF</u>	% OF MTD BUDGET	YEAR TO DATE ACTUAL	YEAR TO DATE BUDGET	DIFF	% OF YTD BUDGET	ANNUAL BUDGET	BUDGET BALANCE REMAINING
	_	ATING INCOME										
		GROSS POTENTIAL RENT	3,009	1,470	1,539	205%	10,467	10,290	177	102%	17,640	7,173
704		LESS: VACANCY LOSS	5,005	1,470	1,005	20070	10,407	10,230	.,,	10270	17,040	7,170
701	0122		2 000	4.470	4 520	20.5%	40.467	40.200	477	4020/	47.040	7 472
	0404	NET TENANT REVENUE	3,009	<u>1,470</u>	<u>1,539</u>	<u>205%</u>	<u> 10,467</u>	10,290	<u>177</u>	<u>102%</u>	<u>17,640</u>	<u>7,173</u>
	3401 3404	TENANT REVENUE - OTHER	1,406	574	832	245%	3,949	4,019	(70)	98%	6,890	2,941
		TENANT REVENUE - EXCESS UTILITY	-	-	-	-	-	-	-	-	-	-
	3430 3450	TENANT REVENUE - MAINTENANCE TENANT REVENUE - LATE CHARGES	-	-	-	-	-	-	-	-	-	-
			- 4.445		- 0.074	- 0400/	- 44 440	44.000	407	<u>-</u>		40.444
	3431	NET OPERATING REVENUE	4,415	2,044	2,371	<u>216%</u>	14,416	14,309	107	<u>101%</u>	24,530	10,114
706		HAP SUBSIDY	27,956	32,598	(4,642)	86%	203,332	228,186	(24,854)	89%	391,176	187,844
708		OTHER GOVERNMENT GRANTS	-	-	-	-	-	-	-	-	-	187,844
711		INVESTMENT INCOME - UNRESTRICTED	3	4	(1)	84%	20	29	(9)	68%	50	30
		MANAGEMENT FEE INCOME BOOKKEEPING FEE INCOME	-	-	-	-	-	-	-	-	-	-
		ASSET MANAGEMENT FEE INCOME	-	-	-	-	-	-	-	-	-	-
714		FRAUD RECOVERY	-	-	-	-	-	-	-	-	-	-
714		OTHER REVENUE	-	92	(92)	0%	- 676	642	35	105%	1,100	424
720		INVESTMENT INCOME - RESTRICTED	6	38	(32)	15%	40	263	(222)	15%	450	410
	TOTAL	REVENUES	32.380	34.776	(2,395)	93%	218.484	243.429	(24,944)	90%	417.306	386.666
			32,300	34,776	(2,393)	33/0	210,404	243,429	(24,344)	<u>30 / 0</u>	417,300	300,000
		G EXPENDITURES ISTRATIVE										
		ADMINISTRATIVE SALARIES	733	1,129	(207)	65%	5,060	7,904	(2.945)	64%	13,550	8,491
	4110	EBC - ADMIN	733 211	552	(397) (341)	38%	1,595	3,865	(2,845) (2,271)	41%	6,626	5,031
912		AUDITING FEES	211	375	(341)	0%	884	2.625	(1,741)	34%	4,500	3,616
	4171	MANAGEMENT FEES	2,829	2,725	104	104%	20,180	19,078	1,102	106%	32,705	12,525
		BOOKKEEPING FEES	2,023	126	(126)	0%	20,100	882	(882)	0%	1,512	1,512
		ADVERTISING & MARKETING	_	-	(120)	-	_	-	(002)	-	1,012	1,012
		OFFICE EXPENSE	_	_	_	_	_	_	_	_	_	_
		LEGAL EXPENSE	_	_	_	_	_	_	_	_	_	_
		TRAVEL	_	_	_	-	-	-	-	_	-	_
916	4190	OTHER	106	1,308	(1,202)	8%	4,220	9,158	(4,938)	<u>46</u> %	15,700	11,480
	TOTAL	ADMINISTRATIVE	3,879	6,216	(2,337)	<u>62%</u>	31,939	43,513	(11,574)	73%	74,593	42,654
		T SERVICES										
921	4220	TENANT SERVICES	_	-	_	-	-	-	-	_	-	_
923		TENANT SERVICES AFTER SCHOOL PROGRAM	_	-	_	-	-	-	-	_	-	_
924	4230	OTHER	-	8	(8)	0%	3,991	58	3,933	6842%	100	(3,891)
	TOTAL	TENANT SERVICES		8	(8)	<u>0%</u>	3,991	58	3,933	6842%	100	(3,891)
	UTILITI				1-4							
		WATER	664	677	(12)	98%	4,389	4,738	(349)	93%	8,122	3,733
932	4320	ELECTRICITY	285	298	(12)	96%	1,903	2,083	(180)	91%	3,570	1,667
933	4330	NATURAL GAS	-	-	` -	-	-	-	-	-	-	-
938	4390	SEWER AND OTHER	1,020	964	56	<u>106</u> %	6,196	6,750	(554)	<u>92</u> %	11,571	5,375
	TOTAL	UTILITIES	1,970	1,939	31	102%	12,488	13,570	(1,082)	92%	23,263	10,775
		- <del></del>		-,,,,,,	<u></u>		,			<u>,-</u>		

#### **RIDGEDALE**

LINE ITEM		CURRENT MONTH Jul-18	CURRENT MONTH BUDGET	<u>DIFF</u>	% OF MTD BUDGET	YEAR TO DATE ACTUAL	YEAR TO DATE BUDGET	<u>DIFF</u>	% OF YTD <u>BUDGET</u>	ANNUAL BUDGET	BUDGET BALANCE REMAINING
941	4410 LABOR	2,567	6,186	(3,620)	41%	18,482	43,303	(24,822)	43%	74,234	55,752
945		714	2,551	(1,838)	28%	5,420	17,859	(12,439)	30%	30,615	25,195
943		1,398	625	773	224%	9,278	4,375	4,903	212%	7,500	(1,778)
	CONTRACT COSTS	,				-,	,-	,		,	( , - ,
943	GARBAGE & TRASH	642	625	17	103%	3,966	4,375	(409)	91%	7,500	3,534
	COOLING / AIR CONDITIONING	-	200	(200)	0%	1,060	1,400	(340)	76%	2,400	1,340
	CABINETS	-	-	-	-	-	-	-	-	-	_
	LANDSCAPE & GROUNDS	495	458	37	108%	3,465	3,208	257	108%	5,500	2,035
	UNIT TURNAROUNDS	-	-	-	-	-	-	-	-	-	-
	ELECTRICAL	-	-	-	-	-	-	-	-	-	-
	PLUMBING	-	83	(83)	0%	-	583	(583)	0%	1,000	1,000
	EXTERMINATION	-	125	(125)	0%	2,272	875	1,397	260%	1,500	(772)
	CAMERA SECURITY	-	-	-	-	-	-	-	-	-	-
	ROUTINE MAINTENANCE	-	2,875	(2,875)	0%	-	20,125	(20,125)	0%	34,500	34,500
943	3 4430 OTHER MISCELLANEOUS CONTRACT COSTS					9,692		9,692			(9,692)
	TOTAL ORDINARY MAINT & OPER PROTECTIVE SERVICES	<u>5,815</u>	13,729	(7,914)	<u>42%</u>	<u>53,634</u>	<u>96,104</u>	(42,469)	<u>56%</u>	164,749	<u>111,115</u>
	4480 PROTECTIVE SERVICES CONTRACT COSTS	_	_	_	_	-	_	-	_	_	_
	PROTECTIVE SERVICES OTHER	-	-	-	-	-	-	-	-	-	-
	TOTAL PROTECTIVE SERVICES INSURANCE				<u>-</u>				<u> </u>		
061	4510   INSURANCE	1,069	1,338	(270)	80%	7,475	9,369	(1,894)	80%	16,061	8,586
969	O TOTAL INSURANCE EXPENSES	<u>1,069</u>	1,338	(270)	<u>80%</u>	<u>7,475</u>	<u>9,369</u>	(1,894)	<u>80%</u>	<u> 16,061</u>	<u>8,586</u>
	GENERAL EXPENSES										
962	2 4590 OTHER GENERAL EXPENSES	-	42	(42)	0%	55	292	(237)	19%	500	445
	COMPENSATED ABSENCES	-	-	-	-	-	-	-	-	-	-
	PAYMENTS IN LIEU OF TAXES	4 000	-	4 000	-	4 000	-	4.000	-	4 000	(000)
	BAD DEBTS	1,969	83	1,886	2363%	1,969	583	1,386	338%	1,000	(969)
	INTEREST EXPENSE	2,993	3,005	(12)	100%	24,176	21,037	3,138	<u>115</u> %	36,064	11,888
	TOTAL GENERAL EXPENSES	4,962	3,130	1,832	<u>159</u> %	26,200	21,912	4,287	<u>120</u> %	37,564	11,364
969	TOTAL OPERATING EXPENDITURES	17,695	26,361	(8,666)	<u>67%</u>	135,727	184,526	(48,799)	<u>74%</u>	316,330	180,603
970	CASH FLOW FROM OPERATIONS	14,685	8,415	6,271	175%	82,758	58,903	23,855	140%	100,976	206,062
	OTHER FINANCIAL ITEMS-SOURCES & (USES)										
	OPERATING TRANSFERS IN	_	_	_	_	-	_	-	_	_	_
	OPERATING TRANSFERS OUT	-	-	-	-	-	-	-	-	-	-
	INTER-AMP EXCESS TRANSFER IN	-	-	-	-	-	-	-	-	-	_
	INTER AMP EXCESS TRANSFER OUT	-	-	-	-	-	-	-	-	-	-
	TRANSFERS FROM PROGRAM TO AMP	-	-	-	-	-	-	-	-	-	-
	GROUND LEASE	-	-	-	-	-	-	-	-	-	-
	HUD GRANTS - CAPITAL CONTRIBUTIONS	-	4,167	(4,167)	0%	-	29,167	(29,167)	0%	50,000	50,000
	INTEREST NOTES AND BONDS	-	-	-	-	-	-	-	-	-	-
	DEBT SERVICE PAYMENT - PRINCIPAL	-	2,526	(2,526)	0%	-	17,684	(17,684)	0%	30,316	30,316
971		-	-	-	-	-	-	-	-	-	-
	DEPRECIATION	-	-	-	-	-	-	-	-	-	-
973		-	-	-	-	-	-	-	-	-	-
	OTHER ITEMS-TRANS FROM RESERVES				<del></del>	<u>-</u>	<del></del>		<del></del>		
	TOTAL OTHER EXPENSES		6,693	(6,693)	<u>0%</u>		46,851	(46,851)	<u>0%</u>	80,316	80,316
900	TOTAL EXPENDITURES	17,695	33,054	(15,359)	<u>54%</u>	135,727	231,377	(95,650)	<u>59%</u>	396,646	260,919
	DEPRECIATION ADD BACK			. —				•			
	NET CASH FLOW	14,685	1,722	12,964	<u>853%</u>	82,758	12,052	70,706	<u>687%</u>	20,660	125,746

#### RIDEGEDALE ACCOUNT DETAIL

LINE ACCT ITEM # DESCRIPTION INCOME	CURRENT MONTH Jul-18	CURRENT MONTH BUDGET	<u>DIFF</u>	% OF MTD BUDGET	YEAR TO DATE ACTUAL	YEAR TO DATE BUDGET	DIFF	% OF YTD BUDGET	ANNUAL BUDGET	BUDGET BALANCE REMAINING
HUD PHA GRANTS  3401 CAPITAL FUND REVENUE - SOFT COSTS  3401.1 CFP CAPITAL EXPENDITURES  3410 SECTION 8 HAP INCOME  3410.1 ADMINISTRATIVE FEES EARNED  3410.2 PORT IN ADMINISTRATIVE FEES EARNED	- - 27,956 - -	- - 32,598 - -	- (4,642) - -	- - 86% - -	- - 203,332 - -	- - 228,186 - -	- - (24,854) - -	- - 89% - -	391,176 - -	- - 187,844 - -
TOTAL HUD PHA GRANTS	27,956	32,598	(4,642)	86%	203,332	228,186	(24,854)	89%	391,176	187,844
EXPENSES  ADMINISTRATIVE OFFICE EXPENSES  4130 LEGAL 4140 STAFF TRAINING 4150 TRAVEL 4170 ACCOUNTING 4190 SUNDRY 4190.2 TELEPHONE/COMMUNICATIONS 4190.3 POSTAGE 4190 OFFICE SUPPLIES 4190 CONTRACT COST-COPIER/SECURITY 4190 EVICTION COST 4190.9 CONTRACT COST - ADMIN	- - - 106 - -	- 417 125 250 100 125 96 42 - 17 138	417 125 250 100 19 96 42 - 17 138	- 0% 0% 0% 0% 85% 0% 0% - 0%	127 176 105 1,380 270 790 1,087 -	2,917 875 1,750 700 875 671 292 - 117 963	(127) 2,740 770 370 430 85 (416) 292 - 117 676	- 6% 12% 79% 39% 90% 162% 0% - 0% 30%	5,000 1,500 3,000 1,200 1,500 1,150 500 - 200 1,650	(127) 4,824 1,395 1,620 930 710 63 500 - 200 1,364
TOTAL ADMINISTRATIVE	106	1,308	1,202	<u>-</u> 8%	4,220	9,158	4,938	<u>46%</u>	15,700	11,480
TOTAL GENERAL EXPENSES  4590 OTHER GENERAL EXPENSE  4590 FSS CONTRIBUTIONS  4590.5 ASSET MANAGEMENT FEE  4590.6 OTHER FEES		42 - - -	42	0% - - -	55 - - -	292 - - -	237	19% - - -	500 - - -	445 - - -
TOTAL OTHER GENERAL EXPENSES		<u>42</u>	42	<u>0%</u>	<u>55</u>	<u>292</u>	237	<u>19%</u>	<u>500</u>	445