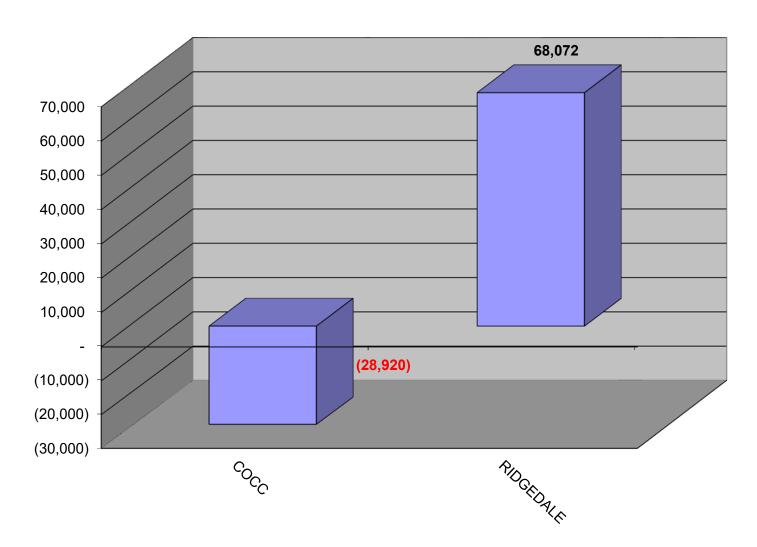
# AVON PARK HOUSING AUTHORITY

FISCAL YEAR ENDING DECEMBER 31, 2018

### Financial Statements

<u>June 30, 2018</u>

#### **Avon Park Housing Authority**



**Year to Date Net Income** 

## AVON PARK HOUSING AUTHORITY SCHEDULE OF CASH/INVESTMENT ACCOUNT BALANCES As of June 30, 2018

#### COCC

1111.00 GENERAL FUND-COCC 1111.40 FSS ESCROW (164,463) **RIDGEDALE** 

2,497 **(161,965)** 

 1111.01 GENERAL FUND CHECKING
 73,065

 1114.00 SECURITY DEPOSITS
 6,377

 1162.05 ESCROW MIP
 3,713

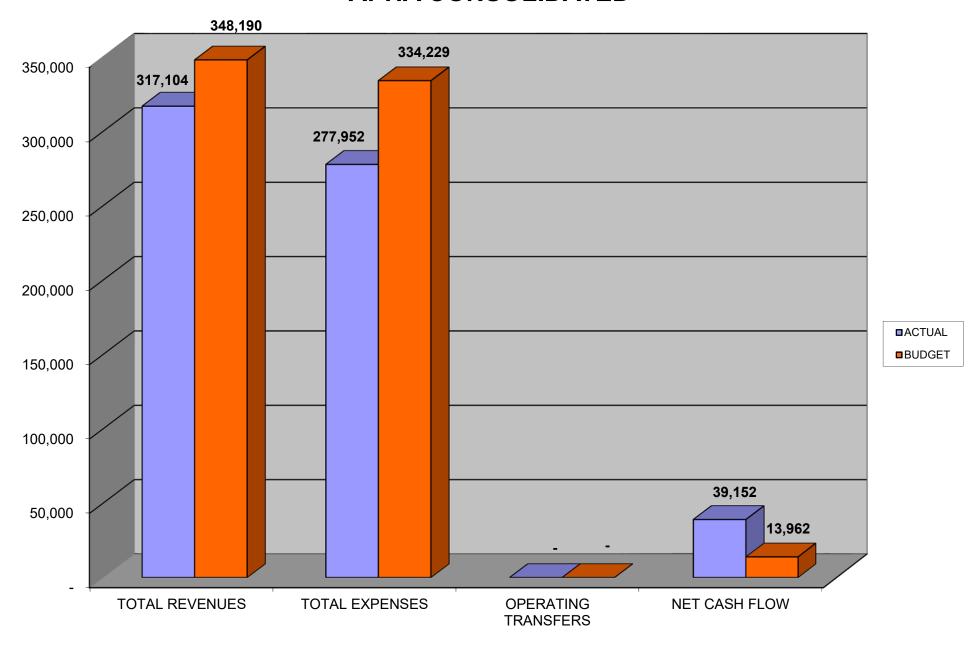
 1162.06 ESCROW RESERVE REPLACEMENT
 22,764

 1162.07 ESCROW INSURANCE
 15,609

 1162.08 RESIDUAL RECEIPTS RESERVES
 47,458

 TOTAL
 168,986

#### **APHA CONSOLIDATED**



#### **APHA CONSOLIDATED- STATEMENT OF NET POSITION**

ASSET	'S		LIABIL	ITIES	
	Current Assets:			Current Liabilities:	
	<u>Cash</u>		311	Bank Overdraft	-
111	Unrestricted	(91,397)	312	Accounts Payable <= 90 Days	40
115	Cash - Restricted for Payment of Current Liabilities	-	313	Accounts payable >90 Days Past Due	-
112	Cash - Restricted Mod and Development	-	321	Accrued Wage/Payroll Taxes Payable	4,289
113	Cash - Other restricted	2,497	322	Accrued Compensated Absences - Current Portion	2,585
114	Cash - Tenant Security Deposits	6,377	324	Accrued Contingency Liability	-
100	Total Cash	(82,523)	325	Accrued Interest Payable	-
	Receivables	<del></del>	331	Accounts Payable - HUD PHA Programs	-
121	Accounts Receivable - PHA Projects	-	332	Accounts Payable - PHA Projects	-
122	Accounts Receivable - HUD Other Projects	-	333	Accounts Payable - Other Government	451
124	Accounts Receivable - Other Government	280,180	341	Tenant Security Deposits	6,377
125	Accounts Receivable - Miscellaneous	-	342	Unearned Revenue	54
126	Accounts Receivable - Tenants Dwelling Rents	2,004	343	Current Portion of Long-term Debt - Capital Projects	12,777
126.1	Allowance for Doubtful Accounts - Dwelling Rents	-	344	Current Portion of Long-term Debt - Operating Borrowings	-
126.2	Allowance for Doubtful Accounts - Other	-	348	Loan Liability - Current	-
127	Notes and Mortgages Receivable - Current	-	345	Other Current Liabilities	-
128	Fraud Recovery	-	346	Accrued Liabilities - Other	-
128.1	Allowance for Doubtful Accounts - Fraud	-	347	Interprogram Due To	8,896
129	Accrued Interest Receivable	-	310	Total Current Liabilities	35,470
120	Total Receivables - Net of Allowances for doubtful accts	282,184		Non-current Liabilities:	<u> </u>
			351	Long-term Debt, Net of Current - Capital Projects	1,396,482
131	Investments - Unrestricted	_	352	Net Pension Liability & OPEB	-
135	Investments - Restricted for Payments of Current Liabilities	_	354	Accrued Compensated Absences - Non Current	14,343
132	Investments - Restricted	89,544	355	Loan Liability - Non Current	,
142	Prepaid Expenses and Other Assets	(1,538)	353	Noncurrent Liabilities - Other	2,497
143	Inventories	, , ,	350	Total Noncurrent Liabilities	1,413,322
		-			
		-			
143.1	Allowance for Obsolete Inventory	-	300	Total Liabilities	1,448,792
143.1 144	Allowance for Obsolete Inventory Interprogram Due From	- 8,896	300 <u>DEFER</u>	Total Liabilities RED INFLOWS OF RESOURCES	
143.1 144 145	Allowance for Obsolete Inventory Interprogram Due From Assets Held for Sale	-	300 <u>DEFER</u> 400	Total Liabilities  RED INFLOWS OF RESOURCES  Deferred Inflows of Resources - Pension Related Items	
143.1 144	Allowance for Obsolete Inventory Interprogram Due From Assets Held for Sale Amounts To Be Provided	- 8,896 - -	300 <u>DEFER</u> 400 <u>EQUIT</u>	Total Liabilities  RED INFLOWS OF RESOURCES  Deferred Inflows of Resources - Pension Related Items  Y:	
143.1 144 145 146	Allowance for Obsolete Inventory Interprogram Due From Assets Held for Sale Amounts To Be Provided Total Other Current Assets	8,896 - - - 96,902	300 <u>DEFER</u> 400	Total Liabilities  RED INFLOWS OF RESOURCES  Deferred Inflows of Resources - Pension Related Items  Y: Investment in General Fixed Assets	
143.1 144 145	Allowance for Obsolete Inventory Interprogram Due From Assets Held for Sale Amounts To Be Provided  Total Other Current Assets Total Current Assets	- 8,896 - -	300 <u>DEFER</u> 400 <u>EQUIT</u> 501	Total Liabilities  RED INFLOWS OF RESOURCES  Deferred Inflows of Resources - Pension Related Items  Y: Investment in General Fixed Assets  Contributed Capital	
143.1 144 145 146	Allowance for Obsolete Inventory Interprogram Due From Assets Held for Sale Amounts To Be Provided  Total Other Current Assets Total Current Assets Non-current Assets:	8,896 - - - 96,902	300 <u>DEFER</u> 400 <u>EQUIT</u> 501	Total Liabilities  RED INFLOWS OF RESOURCES  Deferred Inflows of Resources - Pension Related Items  Y: Investment in General Fixed Assets  Contributed Capital  Project Notes (HUD)	
143.1 144 145 146 150	Allowance for Obsolete Inventory Interprogram Due From Assets Held for Sale Amounts To Be Provided  Total Other Current Assets Total Current Assets Non-current Assets: Fixed Assets	96,902 296,563	300 DEFER 400 EQUIT 501 502 503	Total Liabilities  RED INFLOWS OF RESOURCES  Deferred Inflows of Resources - Pension Related Items  Y: Investment in General Fixed Assets  Contributed Capital  Project Notes (HUD)  Long-term Debt - HUD Guaranteed	
143.1 144 145 146 150	Allowance for Obsolete Inventory Interprogram Due From Assets Held for Sale Amounts To Be Provided  Total Other Current Assets Total Current Assets Non-current Assets: Fixed Assets Land	96,902 296,563	300 <u>DEFER</u> 400 <u>EQUIT</u> 501 502 503 504	Total Liabilities  RED INFLOWS OF RESOURCES  Deferred Inflows of Resources - Pension Related Items  Y:  Investment in General Fixed Assets  Contributed Capital  Project Notes (HUD)  Long-term Debt - HUD Guaranteed  Net HUD PHA Contributions	
143.1 144 145 146 150	Allowance for Obsolete Inventory Interprogram Due From Assets Held for Sale Amounts To Be Provided  Total Other Current Assets Total Current Assets  Non-current Assets:  Fixed Assets Land Infrastructure	96,902 296,563 600,000 2,758	300 DEFER 400 EQUIT 501 502 503 504 505	Total Liabilities  RED INFLOWS OF RESOURCES  Deferred Inflows of Resources - Pension Related Items  Y: Investment in General Fixed Assets  Contributed Capital  Project Notes (HUD)  Long-term Debt - HUD Guaranteed  Net HUD PHA Contributions  Other HUD Contributions	
143.1 144 145 146 150 161 168 162	Allowance for Obsolete Inventory Interprogram Due From Assets Held for Sale Amounts To Be Provided  Total Other Current Assets Total Current Assets  Non-current Assets:  Fixed Assets Land Infrastructure Buildings	96,902 296,563	300 DEFER 400 EQUIT 501 502 503 504 505 507	Total Liabilities  RED INFLOWS OF RESOURCES  Deferred Inflows of Resources - Pension Related Items  Y: Investment in General Fixed Assets  Contributed Capital  Project Notes (HUD)  Long-term Debt - HUD Guaranteed  Net HUD PHA Contributions  Other HUD Contributions  Other Contributions	
143.1 144 145 146 150 161 168 162 163	Allowance for Obsolete Inventory Interprogram Due From Assets Held for Sale Amounts To Be Provided  Total Other Current Assets Total Current Assets Non-current Assets: Fixed Assets Land Infrastructure Buildings Furniture, Equipment & Machinery- Dwellings	8,896 - 96,902 296,563 600,000 2,758 1,224,173	300 DEFER 400 EQUIT 501 502 503 504 505	Total Liabilities  RED INFLOWS OF RESOURCES  Deferred Inflows of Resources - Pension Related Items  Y: Investment in General Fixed Assets  Contributed Capital  Project Notes (HUD)  Long-term Debt - HUD Guaranteed  Net HUD PHA Contributions  Other HUD Contributions	
143.1 144 145 146 150 161 168 162 163 164	Allowance for Obsolete Inventory Interprogram Due From Assets Held for Sale Amounts To Be Provided  Total Other Current Assets Total Current Assets Non-current Assets: Fixed Assets Land Infrastructure Buildings Furniture, Equipment & Machinery- Dwellings Furniture, Equipment & Machinery - Administration	96,902 296,563 600,000 2,758 1,224,173	300 DEFER 400 EQUIT 501 502 503 504 505 507 508	Total Liabilities  RED INFLOWS OF RESOURCES  Deferred Inflows of Resources - Pension Related Items  Y: Investment in General Fixed Assets  Contributed Capital  Project Notes (HUD)  Long-term Debt - HUD Guaranteed  Net HUD PHA Contributions  Other HUD Contributions  Other Contributions  Total Contributed Capital	1,448,792
143.1 144 145 146 150 161 168 162 163 164 165	Allowance for Obsolete Inventory Interprogram Due From Assets Held for Sale Amounts To Be Provided  Total Other Current Assets Total Current Assets Non-current Assets: Fixed Assets Land Infrastructure Buildings Furniture, Equipment & Machinery- Dwellings Furniture, Equipment & Machinery - Administration Leasehold Improvements	8,896 	300 DEFER 400 EQUIT 501 502 503 504 505 507	Total Liabilities  RED INFLOWS OF RESOURCES  Deferred Inflows of Resources - Pension Related Items  Y: Investment in General Fixed Assets  Contributed Capital  Project Notes (HUD)  Long-term Debt - HUD Guaranteed  Net HUD PHA Contributions  Other HUD Contributions  Other Contributions	
143.1 144 145 146 150 161 168 162 163 164 165 166	Allowance for Obsolete Inventory Interprogram Due From Assets Held for Sale Amounts To Be Provided  Total Other Current Assets Total Current Assets Non-current Assets: Fixed Assets Land Infrastructure Buildings Furniture, Equipment & Machinery- Dwellings Furniture, Equipment & Machinery - Administration Leasehold Improvements Accumulated Depreciation	8,896 - 96,902 296,563 600,000 2,758 1,224,173	300 DEFER 400 EQUIT 501 502 503 504 505 507 508	Total Liabilities  RED INFLOWS OF RESOURCES  Deferred Inflows of Resources - Pension Related Items  Y:  Investment in General Fixed Assets  Contributed Capital  Project Notes (HUD)  Long-term Debt - HUD Guaranteed  Net HUD PHA Contributions  Other HUD Contributions  Other Contributions  Total Contributed Capital  Net Investment in Capital Assets	1,448,792
143.1 144 145 146 150 161 168 162 163 164 165 166 167	Allowance for Obsolete Inventory Interprogram Due From Assets Held for Sale Amounts To Be Provided  Total Other Current Assets Total Current Assets Non-current Assets: Fixed Assets Land Infrastructure Buildings Furniture, Equipment & Machinery- Dwellings Furniture, Equipment & Machinery - Administration Leasehold Improvements Accumulated Depreciation Construction in Progress	8,896 - 96,902 296,563 600,000 2,758 1,224,173 - 224,450 - (350,792)	300 DEFER 400 EQUIT 501 502 503 504 505 507 508 508.1	Total Liabilities  RED INFLOWS OF RESOURCES  Deferred Inflows of Resources - Pension Related Items  Y:  Investment in General Fixed Assets  Contributed Capital  Project Notes (HUD)  Long-term Debt - HUD Guaranteed  Net HUD PHA Contributions  Other HUD Contributions  Other Contributions  Total Contributed Capital  Net Investment in Capital Assets  Reserved Fund Balance:	1,448,792
143.1 144 145 146 150 161 168 162 163 164 165 166 167 160	Allowance for Obsolete Inventory Interprogram Due From Assets Held for Sale Amounts To Be Provided  Total Other Current Assets Total Current Assets  Non-current Assets: Fixed Assets Land Infrastructure Buildings Furniture, Equipment & Machinery- Dwellings Furniture, Equipment & Machinery - Administration Leasehold Improvements Accumulated Depreciation Construction in Progress Total Fixed Assets - Net of Accumulated Depreciation	8,896 	300 DEFER 400 EQUIT 501 502 503 504 505 507 508	Total Liabilities  RED INFLOWS OF RESOURCES  Deferred Inflows of Resources - Pension Related Items  Y: Investment in General Fixed Assets  Contributed Capital  Project Notes (HUD)  Long-term Debt - HUD Guaranteed  Net HUD PHA Contributions  Other HUD Contributions  Other Contributions  Total Contributed Capital  Net Investment in Capital Assets  Reserved Fund Balance: Fund Balance Reserved for Encumbrances/	1,448,792
143.1 144 145 146 150 161 168 162 163 164 165 166 167 160 171	Allowance for Obsolete Inventory Interprogram Due From Assets Held for Sale Amounts To Be Provided  Total Other Current Assets Total Current Assets  Non-current Assets: Fixed Assets Land Infrastructure Buildings Furniture, Equipment & Machinery- Dwellings Furniture, Equipment & Machinery - Administration Leasehold Improvements Accumulated Depreciation Construction in Progress Total Fixed Assets - Net of Accumulated Depreciation Notes, Loans, Mortgages Receivable - Non Current	8,896 - 96,902 296,563 600,000 2,758 1,224,173 - 224,450 - (350,792)	300 DEFER 400 EQUIT 501 502 503 504 505 507 508 508.1	Total Liabilities  RED INFLOWS OF RESOURCES  Deferred Inflows of Resources - Pension Related Items  Y: Investment in General Fixed Assets  Contributed Capital  Project Notes (HUD)  Long-term Debt - HUD Guaranteed  Net HUD PHA Contributions  Other HUD Contributions  Other Contributions  Total Contributed Capital  Net Investment in Capital Assets  Reserved Fund Balance: Fund Balance Reserved for Encumbrances/ Designated Fund Balance	1,448,792
143.1 144 145 146 150 161 168 162 163 164 165 166 167 160 171 172	Allowance for Obsolete Inventory Interprogram Due From Assets Held for Sale Amounts To Be Provided  Total Other Current Assets Total Current Assets  Non-current Assets:  Fixed Assets Land Infrastructure Buildings Furniture, Equipment & Machinery- Dwellings Furniture, Equipment & Machinery - Administration Leasehold Improvements Accumulated Depreciation Construction in Progress Total Fixed Assets - Net of Accumulated Depreciation Notes, Loans, Mortgages Receivable - Non Current Notes, Loans, Mortgages Receivable - Non Current - Past Due	8,896 - 96,902 296,563 600,000 2,758 1,224,173 - 224,450 - (350,792)	300 DEFER 400 EQUIT 501 502 503 504 505 507 508 508.1 509 510	Total Liabilities  RED INFLOWS OF RESOURCES  Deferred Inflows of Resources - Pension Related Items  Y: Investment in General Fixed Assets  Contributed Capital  Project Notes (HUD)  Long-term Debt - HUD Guaranteed  Net HUD PHA Contributions  Other HUD Contributions  Other Contributions  Total Contributed Capital  Net Investment in Capital Assets  Reserved Fund Balance: Fund Balance Reserved for Encumbrances/ Designated Fund Balance Fund Balance Reserved for Capital Activities	1,448,792
143.1 144 145 146 150 161 168 162 163 164 165 166 167 160 171 172 173	Allowance for Obsolete Inventory Interprogram Due From Assets Held for Sale Amounts To Be Provided  Total Other Current Assets Total Current Assets  Non-current Assets: Fixed Assets Land Infrastructure Buildings Furniture, Equipment & Machinery- Dwellings Furniture, Equipment & Machinery - Administration Leasehold Improvements Accumulated Depreciation Construction in Progress Total Fixed Assets - Net of Accumulated Depreciation Notes, Loans, Mortgages Receivable - Non Current Notes, Loans, Mortgages Receivable - Non Current - Past Due Grants Receivable - Non Current	8,896 - 96,902 296,563 600,000 2,758 1,224,173 - 224,450 - (350,792)	300 DEFER 400 EQUIT 501 502 503 504 505 507 508 508.1	Total Liabilities  RED INFLOWS OF RESOURCES  Deferred Inflows of Resources - Pension Related Items  Y: Investment in General Fixed Assets  Contributed Capital  Project Notes (HUD)  Long-term Debt - HUD Guaranteed  Net HUD PHA Contributions  Other HUD Contributions  Other Contributions  Total Contributed Capital  Net Investment in Capital Assets  Reserved Fund Balance: Fund Balance Reserved for Encumbrances/ Designated Fund Balance	1,448,792 - - - - - - - -
143.1 144 145 146 150 161 168 162 163 164 165 166 167 160 171 172 173 174	Allowance for Obsolete Inventory Interprogram Due From Assets Held for Sale Amounts To Be Provided  Total Other Current Assets Total Current Assets  Non-current Assets:  Fixed Assets Land Infrastructure Buildings Furniture, Equipment & Machinery- Dwellings Furniture, Equipment & Machinery - Administration Leasehold Improvements Accumulated Depreciation Construction in Progress Total Fixed Assets - Net of Accumulated Depreciation Notes, Loans, Mortgages Receivable - Non Current Notes, Loans, Mortgages Receivable - Non Current Other Assets	8,896 - 96,902 296,563 600,000 2,758 1,224,173 - 224,450 - (350,792)	300 DEFER 400 EQUIT 501 502 503 504 505 507 508 508.1 509 510 511	Total Liabilities  RED INFLOWS OF RESOURCES  Deferred Inflows of Resources - Pension Related Items  Y: Investment in General Fixed Assets  Contributed Capital  Project Notes (HUD)  Long-term Debt - HUD Guaranteed  Net HUD PHA Contributions  Other HUD Contributions  Other Contributions  Total Contributed Capital  Net Investment in Capital Assets  Reserved Fund Balance: Fund Balance Reserved for Encumbrances/ Designated Fund Balance  Fund Balance Reserved for Capital Activities  Total Reserved Fund Balance	1,448,792
143.1 144 145 146 150 161 168 162 163 164 165 166 167 160 171 172 173	Allowance for Obsolete Inventory Interprogram Due From Assets Held for Sale Amounts To Be Provided  Total Other Current Assets Total Current Assets Non-current Assets: Fixed Assets Land Infrastructure Buildings Furniture, Equipment & Machinery- Dwellings Furniture, Equipment & Machinery - Administration Leasehold Improvements Accumulated Depreciation Construction in Progress Total Fixed Assets - Net of Accumulated Depreciation Notes, Loans, Mortgages Receivable - Non Current Notes, Loans, Mortgages Receivable - Non Current Other Assets Investments in Joint Ventures	8,896	300 DEFER 400 EQUIT 501 502 503 504 505 507 508 508.1 509 510 511.1	Total Liabilities  RED INFLOWS OF RESOURCES  Deferred Inflows of Resources - Pension Related Items  Y: Investment in General Fixed Assets  Contributed Capital  Project Notes (HUD)  Long-term Debt - HUD Guaranteed  Net HUD PHA Contributions  Other HUD Contributions  Other Contributions  Total Contributed Capital  Net Investment in Capital Assets  Reserved Fund Balance: Fund Balance Reserved for Encumbrances/ Designated Fund Balance  Fund Balance Reserved for Capital Activities  Total Reserved Fund Balance  Restricted Net Position	1,448,792
143.1 144 145 146 150 161 168 162 163 164 165 166 167 160 171 172 173 174	Allowance for Obsolete Inventory Interprogram Due From Assets Held for Sale Amounts To Be Provided  Total Other Current Assets Total Current Assets Non-current Assets: Fixed Assets Land Infrastructure Buildings Furniture, Equipment & Machinery- Dwellings Furniture, Equipment & Machinery - Administration Leasehold Improvements Accumulated Depreciation Construction in Progress Total Fixed Assets - Net of Accumulated Depreciation Notes, Loans, Mortgages Receivable - Non Current Notes, Loans, Mortgages Receivable - Non Current Other Assets Investments in Joint Ventures  Total Non-Current Assets	8,896	300 DEFER 400 EQUIT 501 502 503 504 505 507 508 508.1 509 510 511 511.1 512	Total Liabilities  RED INFLOWS OF RESOURCES  Deferred Inflows of Resources - Pension Related Items  Y: Investment in General Fixed Assets  Contributed Capital  Project Notes (HUD)  Long-term Debt - HUD Guaranteed  Net HUD PHA Contributions  Other HUD Contributions  Other Contributions  Total Contributed Capital  Net Investment in Capital Assets  Reserved Fund Balance: Fund Balance Reserved for Encumbrances/ Designated Fund Balance  Fund Balance Reserved Fund Balance  Fund Balance Reserved Fund Balance  Restricted Net Position  Undesignated Fund Balance/Retained Earnings	1,448,792
143.1 144 145 146 150 161 168 162 163 164 165 166 167 160 171 172 173 174	Allowance for Obsolete Inventory Interprogram Due From Assets Held for Sale Amounts To Be Provided  Total Other Current Assets Total Current Assets Non-current Assets: Fixed Assets Land Infrastructure Buildings Furniture, Equipment & Machinery- Dwellings Furniture, Equipment & Machinery - Administration Leasehold Improvements Accumulated Depreciation Construction in Progress Total Fixed Assets - Net of Accumulated Depreciation Notes, Loans, Mortgages Receivable - Non Current Notes, Loans, Mortgages Receivable - Non Current Other Assets Investments in Joint Ventures  Total Non-Current Assets Total Assets	8,896	300 DEFER 400 EQUIT 501 502 503 504 505 507 508 508.1 509 510 511.1 512 512.1	Total Liabilities  RED INFLOWS OF RESOURCES  Deferred Inflows of Resources - Pension Related Items  Y: Investment in General Fixed Assets  Contributed Capital  Project Notes (HUD)  Long-term Debt - HUD Guaranteed  Net HUD PHA Contributions  Other HUD Contributions  Other Contributions  Total Contributed Capital  Net Investment in Capital Assets  Reserved Fund Balance: Fund Balance Reserved for Encumbrances/ Designated Fund Balance Fund Balance Reserved Fund Balance  Fund Balance Reserved Fund Balance  Restricted Net Position  Undesignated Fund Balance/Retained Earnings Unrestricted Net Position	1,448,792
143.1 144 145 146 150 161 168 162 163 164 165 166 167 160 171 172 173 174	Allowance for Obsolete Inventory Interprogram Due From Assets Held for Sale Amounts To Be Provided  Total Other Current Assets Total Current Assets Non-current Assets: Fixed Assets Land Infrastructure Buildings Furniture, Equipment & Machinery- Dwellings Furniture, Equipment & Machinery - Administration Leasehold Improvements Accumulated Depreciation Construction in Progress Total Fixed Assets - Net of Accumulated Depreciation Notes, Loans, Mortgages Receivable - Non Current Notes, Loans, Mortgages Receivable - Non Current Other Assets Investments in Joint Ventures  Total Non-Current Assets	8,896	300 DEFER 400 EQUIT 501 502 503 504 505 507 508 508.1 509 510 511 511.1 512	Total Liabilities  RED INFLOWS OF RESOURCES  Deferred Inflows of Resources - Pension Related Items  Y: Investment in General Fixed Assets  Contributed Capital  Project Notes (HUD)  Long-term Debt - HUD Guaranteed  Net HUD PHA Contributions  Other HUD Contributions  Other Contributions  Total Contributed Capital  Net Investment in Capital Assets  Reserved Fund Balance: Fund Balance Reserved for Encumbrances/ Designated Fund Balance  Fund Balance Reserved Fund Balance  Fund Balance Reserved Fund Balance  Restricted Net Position  Undesignated Fund Balance/Retained Earnings	1,448,792

#### **APHA CONSOLIDATED**

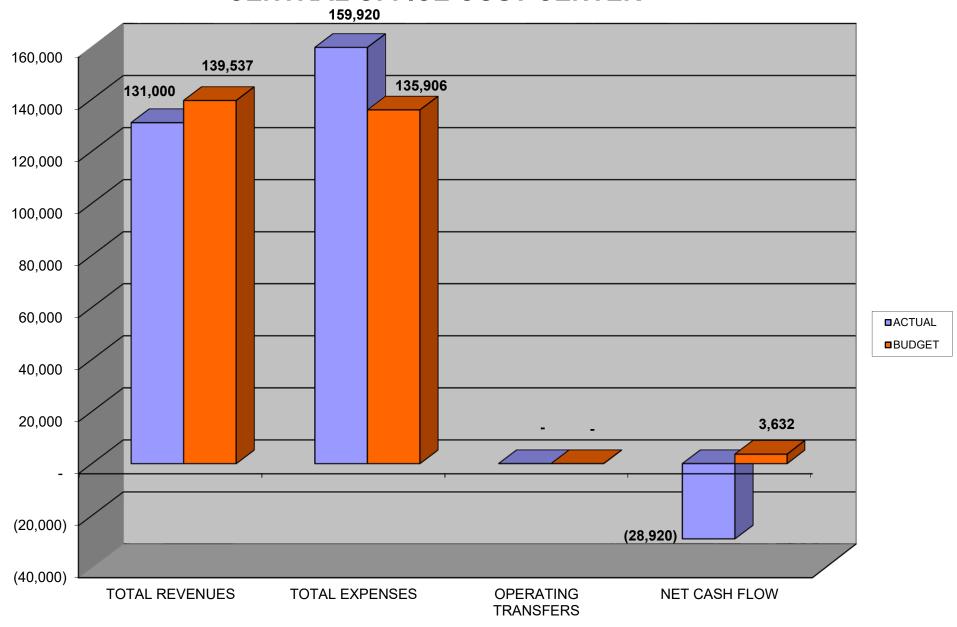
LINE A	ACCT #	DESCRIPTION	CURRENT MONTH	CURRENT MONTH BUDGET	DIEE	% OF MTD	YEAR TO DATE ACTUAL	YEAR TO DATE BUDGET	DIEE	% OF YTD BUDGET	ANNUAL BUDGET	BUDGET BALANCE REMAINING
REVEN	_	<u>DESCRIPTION</u>	<u>Jun-18</u>	BUDGET	<u>DIFF</u>	BUDGET	ACTUAL	BUDGET	<u>DIFF</u>	BUDGET	BUDGET	REWAINING
	_	ATING INCOME										
		GROSS POTENTIAL RENT	2,392	1,470	922	163% -	7,459	8,820	(1,362)	85% -	17,640	10,182
		NET TENANT REVENUE	2,392	1,470	922	163%	7,459	8,820	(1,362)	<u>85%</u>	17,640	10,182
3	3401	TENANT REVENUE - OTHER	230	574	(344)	40%	2,542	3,445	(903)	74%	6,890	4,348
3	3404	TENANT REVENUE - EXCESS UTILITY	-	-	-	-	-	-	-	-	-	-
	3430	TENANT REVENUE - MAINTENANCE	-	-	-	-	-	-	-	-	-	-
	3450	TENANT REVENUE - LATE CHARGES		<del></del>			<u>-</u>		-			
	3431	NET OPERATING REVENUE	2,622	2,044	578	128%	10,001	12,265	(2,264)	82%	24,530	14,529
706		HUD PHA OPERATING GRANT CFP	28,712	32,598	(3,886)	88%	175,376	195,588	(20,212)	90%	391,176	215,800
708 711		OTHER GOVERNMENT GRANTS	-	- 14	(44)	24%	16	- 85	(60)	- 19%	170	- 154
/11		INVESTMENT INCOME - UNRESTRICTED MANAGEMENT FEE INCOME	3 30,053	11,291	(11) 18,762	24% 266%	59,061	67,749	(69) (8,687)	19% 87%	135,497	76,436
		BOOKKEEPING FEE INCOME	30,033	830	(830)	0%	39,001	4,977	(4,977)	0%	9,954	9,954
		ASSET MANAGEMENT FEE INCOME	_	-	(000)	-	_	-,511	(4,5/1)	-	3,304	
714		FRAUD RECOVERY	_	_	_	-	_	_	_	_	_	_
715		OTHER REVENUE	11,875	11,217	658	106%	72,615	67,302	5,314	108%	134,603	61,988
720		INVESTMENT INCOME - RESTRICTED	6	38	(32)	<u>15</u> %	34	225	(191)	<u>15</u> %	450	416
700 <b>TC</b>	OTAL	. REVENUES	73,272	58,032	15,240	<u>126%</u>	317,104	348,190	(31,086)	<u>91%</u>	696,380	379,276
OPERA	TING	G EXPENDITURES										
ΑĽ	DMIN	ISTRATIVE										
911 4	4110	ADMINISTRATIVE SALARIES	18,024	15,443	2,581	117%	86,734	92,658	(5,923)	94%	185,315	98,581
912 4	4182	EBC - ADMIN	4,271	5,175	(905)	83%	25,376	31,052	(5,676)	82%	62,104	36,728
4	4171	AUDITING FEES	-	542	(542)	0%	884	3,250	(2,366)	27%	6,500	5,616
		MANAGEMENT FEES	8,896	2,725	6,171	326%	17,351	16,353	998	106%	32,705	15,354
		BOOKKEEPING FEES	-	126	(126)	0%	-	756	(756)	0%	1,512	1,512
		ADVERTISING & MARKETING	-	-	-	-	-	-	-	-	-	-
		OFFICE EXPENSE	-	-	-	-	-	-	-	-	-	-
		LEGAL EXPENSE	-	-	-	-	-	-	-	-	-	-
040 4	4400	TRAVEL	7 700	- 0.075	4.005	-	-	-	40.700	4500/	40.500	- 0.540
		OTHER	7,700	3,375	4,325	228%	30,952	20,250	10,702	<u>153</u> %	40,500	9,548
		ADMINISTRATIVE	38,892	27,386	<u>11,505</u>	<u>142%</u>	161,297	164,318	(3,021)	<u>98%</u>	328,636	<u>167,339</u>
		IT SERVICES										
	4210		-	-	-	-	-	-	-	-	-	-
	4222 4230		-	8	(8)	<u>0</u> %	3,991	- 50	3,941	- 7982%	100	(3,891)
	OTAL TILITI	. TENANT SERVICES		8	(8)	<u>0%</u>	3,991	50	3,941	<u>7982%</u>	100	(3,891)
		WATER	756	698	58	108%	3,771	4,186	(415)	90%	8,372	4,601
	4320		519	339	180	153%	3,577	2,035	1,542	176%	4,070	493
	4330		17	-	17	-	87	-	87	-	-1,070	(87)
		SEWER AND OTHER	1,061	1,006	55	105%	5,257	6,036	(779)	87%	12,071	6,814
тс	JATC	UTILITIES	2,353	2,043	310	115%	12,692	12,257	435	104%	24,513	11,821
					<u> </u>	<u>,</u>	, - ,	,	.50	<u></u>	,	,

#### **APHA CONSOLIDATED**

LINE	ACCT	CURRENT MONTH	CURRENT MONTH		% OF MTD	YEAR TO DATE	YEAR TO DATE		% OF YTD	ANNUAL	BUDGET BALANCE
ITEM	# <u>DESCRIPTION</u> ORDINARY MAINT & OPERATIONS	<u>Jun-18</u>	BUDGET	<u>DIFF</u>	BUDGET	<u>ACTUAL</u>	BUDGET	<u>DIFF</u>	BUDGET	BUDGET	REMAINING
941		2,855	6,186	(3,332)	46%	15,915	37,117	(21,202)	43%	74,234	58,319
945		926	2,551	(1,625)		4,706	15,308	(10,601)	31%	30,615	25,909
943	3 4420 MATERIALS	1,742	625	1,117	279%	9,596	3,750	5,846	256%	7,500	(2,096)
	CONTRACT COSTS										
943	GARBAGE & TRASH	692	625	67	111%	3,424	3,750	(326)	91%	7,500	4,076
	COOLING / AIR CONDITIONING	155	200	(45)	78%	1,060	1,200	(140)	88%	2,400	1,340
	ELEVATOR MAINTENANCE	-	-	-	-	-	-	-	-	-	-
	LANDSCAPE & GROUNDS	495	458	37	108%	2,970	2,750	220	108%	5,500	2,530
	UNIT TURNAROUNDS	-	-	-	-	-	-	-	-	-	-
	ELECTRICAL	-	-	-	-	-		-	-	-	-
	PLUMBING	-	83	(83)		- 0.70	500	(500)		1,000	1,000
	EXTERMINATION	-	125	(125)	0%	2,272	750	1,522	303%	1,500	(772)
	JANITORIAL ROUTINE MAINTENANCE	9,941	2 075	7,066	- 346%	10,300	17.250	- (6.0E1)	- 60%	24 500	- 24,201
943			2,875	7,000	340%	9,692	17,250	(6,951) 9,692	-	34,500	(9,692)
	TOTAL ORDINARY MAINT & OPER	16,806	13,729	3.077	122%	59,935	82,375	(22,440)	73%	164,749	104,814
	PROTECTIVE SERVICES									•	
	4480 PROTECTIVE SERVICES CONTRACT COSTS	-	-	-	-	-	-	-	-	-	-
	PROTECTIVE SERVICES OTHER							_			
	TOTAL PROTECTIVE SERVICES INSURANCE				=				<b>=</b>	<u> </u>	
961		1,457	1,882	(425)	77%	6,794	11,290	(4,495)	60%	22,579	15,785
	O TOTAL INSURANCE EXPENSES	1,457	1,882	(425)	_	6,794	11,290	(4,495)	60%	22,579	15,785
	GENERAL EXPENSES	1,701	1,002	(420)	11 70	0,734	11,200	(4,433)	00 70	22,010	10,700
	2 4590 OTHER GENERAL EXPENSES		875	(875)	0%	12,061	5,250	6,811	230%	10,500	(1,561)
902	COMPENSATED ABSENCES	-	075	(675)	0 76	12,001	5,250	0,011	230 /6	10,300	(1,301)
	PAYMENTS IN LIEU OF TAXES	_	_	_	_	_	_	_	_	_	_
	BAD DEBTS	_	83	(83)	0%	_	500	(500)	0%	1,000	1,000
	INTEREST EXPENSE	3,001	3,005	(4)		21,183	18,032	3,151	117%	36,064	14,881
	TOTAL GENERAL EXPENSES	3,001	3,964	(962)	<u>76%</u>	33,243	23,782	9,461	<u>140%</u>	47,564	14,321
969	TOTAL OPERATING EXPENDITURES	62,509	49,012	13,497	128%	277,952	294,071	(16,119)	95%	588,141	310,189
970	CASH FLOW FROM OPERATIONS	10,763	9,020	1,743	119%	39,152	54,120	(14,967)	72%	108,239	69,087
	OTHER FINANCIAL ITEMS-SOURCES & (USES)	<del></del>								<u> </u>	
	OPERATING TRANSFERS IN	-	-	-	-	-	-	-	-	-	-
	OPERATING TRANSFERS OUT	-	-	-	-	-	-	-	-	-	-
	INTER-AMP EXCESS TRANSFER IN	-	-	-	-	-	-	-	-	-	-
	INTER AMP EXCESS TRANSFER OUT	-	-	-	-	-	-	-	-	-	-
	TRANSFERS FROM PROGRAM TO AMP	-	-	-	-	-	-	-	-	-	-
	GROUND LEASE	-	4.407	(4.407)	-	-	-	(05.000)	- 00/	-	-
	HUD GRANTS - CAPITAL CONTRIBUTIONS DEBT SERVICE PAYMENT - INTEREST	-	4,167	(4,167)	0%	-	25,000	(25,000)	0%	50,000	50,000
	DEBT SERVICE PAYMENT - INTEREST  DEBT SERVICE PAYMENT - PRINCIPAL	-	2,526	(2,526)	0%	-	15,158	(15,158)	0%	30,316	30,316
971		-	2,526	(2,520)	0%	-	15,156	(15,156)	U70	30,310	30,316
911	DEPRECIATION	-	-	-	-	-	-	-	-	-	-
973		-	-	-		-	-	-	-	-	-
0.0	OTHER ITEMS	-	_	-	-	-	-	-	-	-	-
	TOTAL OTHER EXPENSES		6,693	(6,693)	0%		40,158	(40,158)	0%	80,316	80,316
	) TOTAL EXPENDITURES	62,509	55,705	6,804	112%	277,952	334,229	(56,277)	83%	668,457	390,505
	DEPRECIATION ADD BACK	02,009		0,004		211,002		\ <del>\\\\\\\\\\\\\\\\\\\\\\\\\\\\\\\\\\\\</del>	<u>55 /0</u>	<u> </u>	
		40.700	2 2 2 2	0.400	4020/	20.450	40.000	25.404	2000/	27.000	(44.000)
	NET CASH FLOW	<u>10,763</u>	2,327	8,436	<u>463%</u>	39,152	13,962	<u> 25,191</u>	<u>280%</u>	27,923	(11,229)

#### APHA CONSOLIDATED ACCOUNT DETAIL

LINE ACCT ITEM # DESCRIPTION INCOME	CURRENT MONTH Jun-18	CURRENT MONTH BUDGET	<u>DIFF</u>	% OF MTD <u>BUDGET</u>	YEAR TO DATE ACTUAL	YEAR TO DATE BUDGET	<u>DIFF</u>	% OF YTD BUDGET	ANNUAL BUDGET	BUDGET BALANCE REMAINING
HUD PHA GRANTS										
3401 CAPITAL FUND REVENUE - SOFT COSTS	-	-	-	-	-	-	-	-	-	_
3401.1 CFP CAPITAL EXPENDITURES	-	-	-	-	-	-	-	-	-	-
3410 SECTION 8 HAP INCOME	28,712	32,598	(3,886)	88%	175,376	195,588	(20,212)	90%	391,176	215,800
3410.1 ADMINISTRATIVE FEES EARNED	-	-	-	-	-	-	-	-	-	-
3410.2 PORT IN ADMINISTRATIVE FEES EARNED	·									
TOTAL HUD PHA GRANTS	<u>28,712</u>	<u>32,598</u>	<u>(3,886)</u>	<u>88%</u>	<u>175,376</u>	<u>195,588</u>	(20,212)	<u>90%</u>	<u>391,176</u>	<u>215,800</u>
EXPENSES										
ADMINISTRATIVE OFFICE EXPENSES										
4130 LEGAL	136	417	(281)	33%	239	2,500	(2,261)	10%	5,000	4,761
4140 STAFF TRAINING	569	500	69	114%	1,065	3,000	(1,935)	36%	6,000	4,935
4150 TRAVEL	-	208	(208)	0%	1,990	1,250	740	159%	2,500	510
4170 ACCOUNTING	1,830	400	1,430	458%	1,833	2,400	(567)	76%	4,800	2,967
4190 SUNDRY	2,492	600	1,892	415%	12,624	3,600	9,024	351%	7,200	(5,424)
4190.2 TELEPHONE/COMMUNICATIONS	964	375	589	257%	5,319	2,250	3,069	236%	4,500	(819)
4190.3 POSTAGE	4	179	(175)	2%	2,705	1,075	1,630	252%	2,150	(555)
4190 OFFICE SUPPLIES	-	542	(542)	0%	-	3,250	(3,250)	0%	6,500	6,500
4190 CONTRACT COST-COPIER/SECURITY	129	-	129	-	515	-	515	-	-	(515)
4190 EVICTION COST	-	17	(17)	0%	-	100	(100)	0%	200	200
4190.9 CONTRACT COST - ADMIN	1,576	138	1,439	<u>1147</u> %	4,662	825	3,837	<u>565</u> %	1,650	(3,012)
TOTAL ADMINISTRATIVE	<u>7,700</u>	<u>3,375</u>	<u>4,325</u>	<u>228%</u>	<u> 30,952</u>	<u>20,250</u>	<u>10,702</u>	<u>153%</u>	<u>40,500</u>	<u>9,548</u>
TOTAL GENERAL EXPENSES										
4590 OTHER GENERAL EXPENSE	-	875	(875)	0%	12,061	5,250	6,811	230%	10,500	(1,561)
4590 FSS CONTRIBUTIONS	-	-	-	-	-	-	-	-	-	_
4590.5 ASSET MANAGEMENT FEE	-	-	-	-	-	-	-	-	-	_
4590.6 OTHER FEES										
TOTAL OTHER GENERAL EXPENSES	<u>-</u>	<u>875</u>	<u>(875)</u>	<u>0%</u>	<u>12,061</u>	<u>5,250</u>	<u>6,811</u>	<u>230%</u>	<u>10,500</u>	<u>(1,561)</u>



#### **COCC - STATEMENT OF NET POSITION**

ASSET	<u>'s</u>		LIABIL	ITIES_	
	Current Assets:			Current Liabilities:	
	<u>Cash</u>		311	Bank Overdraft	-
111	Unrestricted	(164,463)	312	Accounts Payable <= 90 Days	40
115	Cash - Restricted for Payment of Current Liabilities	-	313	Accounts payable >90 Days Past Due	-
112	Cash - Restricted Mod and Development	-	321	Accrued Wage/Payroll Taxes Payable	3,598
113	Cash - Other restricted	2,497	322	Accrued Compensated Absences - Current Portion	-
114	Cash - Tenant Security Deposits	-	324	Accrued Contingency Liability	-
100	Total Cash	(161,965)	325	Accrued Interest Payable	-
	Receivables		331	Accounts Payable - HUD PHA Programs	-
121	Accounts Receivable - PHA Projects	-	332	Accounts Payable - PHA Projects	-
122	Accounts Receivable - HUD Other Projects	-	333	Accounts Payable - Other Government	-
124	Accounts Receivable - Other Government	280,180	341	Tenant Security Deposits	-
125	Accounts Receivable - Miscellaneous	-	342	Unearned Revenue	-
126	Accounts Receivable - Tenants Dwelling Rents	-	343	Current Portion of Long-term Debt - Capital Projects	-
126.1	Allowance for Doubtful Accounts - Dwelling Rents	_	344	Current Portion of Long-term Debt - Operating Borrowings	-
126.2	Allowance for Doubtful Accounts - Other	_	348	Loan Liability - Current	_
127	Notes and Mortgages Receivable - Current	_	345	Other Current Liabilities	_
128	Fraud Recovery	_	346	Accrued Liabilities - Other	_
128.1	Allowance for Doubtful Accounts - Fraud	_	347	Interprogram Due To	_
129	Accrued Interest Receivable	_	310	Total Current Liabilities	3,638
120	Total Receivables - Net of Allowances for doubtful accts	280,180	010	Non-current Liabilities:	
120	Total Necel Vables - Net of Allowances for doubtful accts	200,100	351	Long-term Debt, Net of Current - Capital Projects	
131	Investments - Unrestricted		352	Net Pension Liability & OPEB	-
135	Investments - Onlestricted Investments - Restricted for Payments of Current Liabilities	-	352 354		14,343
	· · · · · · · · · · · · · · · · · · ·	-	354 355	Accrued Compensated Absences - Non Current	14,343
132	Investments - Restricted	-		Loan Liability - Non Current	- 0.407
142	Prepaid Expenses and Other Assets	-	353	Noncurrent Liabilities - Other	2,497
143	Inventories	-	350	Total Noncurrent Liabilities	16,840
143.1	Allowance for Obsolete Inventory	-	300	Total Liabilities	20,478
143.1 144	Allowance for Obsolete Inventory Interprogram Due From	- 8,896	300 DEFER	Total Liabilities RED INFLOWS OF RESOURCES	
143.1 144 145	Allowance for Obsolete Inventory Interprogram Due From Assets Held for Sale	8,896 -	300 <u>DEFER</u> 400	Total Liabilities  RED INFLOWS OF RESOURCES  Deferred Inflows of Resources - Pension Related Items	
143.1 144	Allowance for Obsolete Inventory Interprogram Due From Assets Held for Sale Amounts To Be Provided	8,896 - -	300 DEFERI 400 EQUIT	Total Liabilities  RED INFLOWS OF RESOURCES  Deferred Inflows of Resources - Pension Related Items  Y:	
143.1 144 145 146	Allowance for Obsolete Inventory Interprogram Due From Assets Held for Sale Amounts To Be Provided Total Other Current Assets	8,896 - - - 8,896	300 <u>DEFER</u> 400	Total Liabilities  RED INFLOWS OF RESOURCES  Deferred Inflows of Resources - Pension Related Items  Y: Investment in General Fixed Assets	
143.1 144 145	Allowance for Obsolete Inventory Interprogram Due From Assets Held for Sale Amounts To Be Provided  Total Other Current Assets Total Current Assets	8,896 - -	300 <u>DEFER</u> 400 <u>EQUIT</u> 501	Total Liabilities  RED INFLOWS OF RESOURCES  Deferred Inflows of Resources - Pension Related Items  Y: Investment in General Fixed Assets  Contributed Capital	
143.1 144 145 146	Allowance for Obsolete Inventory Interprogram Due From Assets Held for Sale Amounts To Be Provided  Total Other Current Assets Total Current Assets Non-current Assets:	8,896 - - - 8,896	300 <u>DEFER</u> 400 <u>EQUIT</u> 501 502	Total Liabilities  RED INFLOWS OF RESOURCES  Deferred Inflows of Resources - Pension Related Items  Y:  Investment in General Fixed Assets  Contributed Capital  Project Notes (HUD)	
143.1 144 145 146 150	Allowance for Obsolete Inventory Interprogram Due From Assets Held for Sale Amounts To Be Provided  Total Other Current Assets Total Current Assets Non-current Assets: Fixed Assets	8,896 - - - - - - - - - - - - - - - - - - -	300 DEFERI 400 EQUIT 501 502 503	Total Liabilities  RED INFLOWS OF RESOURCES  Deferred Inflows of Resources - Pension Related Items Y: Investment in General Fixed Assets  Contributed Capital  Project Notes (HUD)  Long-term Debt - HUD Guaranteed	
143.1 144 145 146 150	Allowance for Obsolete Inventory Interprogram Due From Assets Held for Sale Amounts To Be Provided  Total Other Current Assets Total Current Assets  Non-current Assets: Fixed Assets Land	8,896 	300 DEFERI 400 EQUIT 501 502 503 504	Total Liabilities  RED INFLOWS OF RESOURCES  Deferred Inflows of Resources - Pension Related Items Y: Investment in General Fixed Assets  Contributed Capital  Project Notes (HUD)  Long-term Debt - HUD Guaranteed  Net HUD PHA Contributions	
143.1 144 145 146 150 161 168	Allowance for Obsolete Inventory Interprogram Due From Assets Held for Sale Amounts To Be Provided  Total Other Current Assets Total Current Assets  Fixed Assets Land Infrastructure	8,896 	300 DEFERI 400 EQUIT 501 502 503 504 505	Total Liabilities  RED INFLOWS OF RESOURCES  Deferred Inflows of Resources - Pension Related Items  Y: Investment in General Fixed Assets  Contributed Capital  Project Notes (HUD)  Long-term Debt - HUD Guaranteed  Net HUD PHA Contributions  Other HUD Contributions	
143.1 144 145 146 150 161 168 162	Allowance for Obsolete Inventory Interprogram Due From Assets Held for Sale Amounts To Be Provided  Total Other Current Assets Total Current Assets  Non-current Assets:  Fixed Assets Land Infrastructure Buildings	8,896 	300  DEFERI 400  EQUITY 501  502 503 504 505 507	Total Liabilities  RED INFLOWS OF RESOURCES  Deferred Inflows of Resources - Pension Related Items  Y: Investment in General Fixed Assets  Contributed Capital  Project Notes (HUD)  Long-term Debt - HUD Guaranteed  Net HUD PHA Contributions  Other HUD Contributions  Other Contributions	
143.1 144 145 146 150 161 168	Allowance for Obsolete Inventory Interprogram Due From Assets Held for Sale Amounts To Be Provided  Total Other Current Assets Total Current Assets  Fixed Assets Land Infrastructure	8,896 	300 DEFERI 400 EQUIT 501 502 503 504 505	Total Liabilities  RED INFLOWS OF RESOURCES  Deferred Inflows of Resources - Pension Related Items  Y: Investment in General Fixed Assets  Contributed Capital  Project Notes (HUD)  Long-term Debt - HUD Guaranteed  Net HUD PHA Contributions  Other HUD Contributions	
143.1 144 145 146 150 161 168 162 163 164	Allowance for Obsolete Inventory Interprogram Due From Assets Held for Sale Amounts To Be Provided  Total Other Current Assets Total Current Assets  Non-current Assets:  Fixed Assets Land Infrastructure Buildings	8,896 	300  DEFERI 400  EQUITY 501  502 503 504 505 507	Total Liabilities  RED INFLOWS OF RESOURCES  Deferred Inflows of Resources - Pension Related Items  Y: Investment in General Fixed Assets  Contributed Capital  Project Notes (HUD)  Long-term Debt - HUD Guaranteed  Net HUD PHA Contributions  Other HUD Contributions  Other Contributions	20,478 - - - - - - - -
143.1 144 145 146 150 161 168 162 163	Allowance for Obsolete Inventory Interprogram Due From Assets Held for Sale Amounts To Be Provided  Total Other Current Assets Total Current Assets Non-current Assets: Fixed Assets Land Infrastructure Buildings Furniture, Equipment & Machinery- Dwellings	8,896 	300  DEFERI 400  EQUITY 501  502 503 504 505 507	Total Liabilities  RED INFLOWS OF RESOURCES  Deferred Inflows of Resources - Pension Related Items  Y: Investment in General Fixed Assets  Contributed Capital  Project Notes (HUD)  Long-term Debt - HUD Guaranteed  Net HUD PHA Contributions  Other HUD Contributions  Other Contributions	
143.1 144 145 146 150 161 168 162 163 164	Allowance for Obsolete Inventory Interprogram Due From Assets Held for Sale Amounts To Be Provided  Total Other Current Assets Total Current Assets Non-current Assets: Fixed Assets Land Infrastructure Buildings Furniture, Equipment & Machinery- Dwellings Furniture, Equipment & Machinery - Administration	8,896 	300 DEFERI 400 EQUIT 501 502 503 504 505 507 508	Total Liabilities  RED INFLOWS OF RESOURCES  Deferred Inflows of Resources - Pension Related Items  Y: Investment in General Fixed Assets  Contributed Capital  Project Notes (HUD)  Long-term Debt - HUD Guaranteed  Net HUD PHA Contributions  Other HUD Contributions  Other Contributions  Total Contributed Capital	20,478 - - - - - - - -
143.1 144 145 146 150 161 168 162 163 164 165	Allowance for Obsolete Inventory Interprogram Due From Assets Held for Sale Amounts To Be Provided  Total Other Current Assets Total Current Assets Non-current Assets: Fixed Assets Land Infrastructure Buildings Furniture, Equipment & Machinery - Dwellings Furniture, Equipment & Machinery - Administration Leasehold Improvements	8,896 	300 DEFERI 400 EQUIT 501 502 503 504 505 507 508	Total Liabilities  RED INFLOWS OF RESOURCES  Deferred Inflows of Resources - Pension Related Items  Y: Investment in General Fixed Assets  Contributed Capital  Project Notes (HUD)  Long-term Debt - HUD Guaranteed  Net HUD PHA Contributions  Other HUD Contributions  Other Contributions  Total Contributed Capital	20,478 - - - - - - - -
143.1 144 145 146 150 161 168 162 163 164 165 166	Allowance for Obsolete Inventory Interprogram Due From Assets Held for Sale Amounts To Be Provided  Total Other Current Assets Total Current Assets Non-current Assets: Fixed Assets Land Infrastructure Buildings Furniture, Equipment & Machinery- Dwellings Furniture, Equipment & Machinery - Administration Leasehold Improvements Accumulated Depreciation	8,896 	300 DEFERI 400 EQUIT 501 502 503 504 505 507 508	Total Liabilities  RED INFLOWS OF RESOURCES  Deferred Inflows of Resources - Pension Related Items  Y:  Investment in General Fixed Assets  Contributed Capital  Project Notes (HUD)  Long-term Debt - HUD Guaranteed  Net HUD PHA Contributions  Other HUD Contributions  Other Contributions  Total Contributed Capital  Net Investment in Capital Assets	20,478 - - - - - - - -
143.1 144 145 146 150 161 168 162 163 164 165 166 167	Allowance for Obsolete Inventory Interprogram Due From Assets Held for Sale Amounts To Be Provided  Total Other Current Assets Total Current Assets Non-current Assets: Fixed Assets Land Infrastructure Buildings Furniture, Equipment & Machinery- Dwellings Furniture, Equipment & Machinery - Administration Leasehold Improvements Accumulated Depreciation Construction in Progress	8,896 	300 DEFERI 400 EQUIT 501 502 503 504 505 507 508 508.1	Total Liabilities  RED INFLOWS OF RESOURCES  Deferred Inflows of Resources - Pension Related Items Y: Investment in General Fixed Assets  Contributed Capital Project Notes (HUD) Long-term Debt - HUD Guaranteed Net HUD PHA Contributions Other HUD Contributions Other Contributions  Total Contributed Capital  Net Investment in Capital Assets  Reserved Fund Balance:	20,478 - - - - - - - -
143.1 144 145 146 150 161 168 162 163 164 165 166 167 160	Allowance for Obsolete Inventory Interprogram Due From Assets Held for Sale Amounts To Be Provided  Total Other Current Assets Total Current Assets  Non-current Assets: Fixed Assets Land Infrastructure Buildings Furniture, Equipment & Machinery- Dwellings Furniture, Equipment & Machinery - Administration Leasehold Improvements Accumulated Depreciation Construction in Progress Total Fixed Assets - Net of Accumulated Depreciation	8,896 	300 DEFERI 400 EQUIT 501 502 503 504 505 507 508 508.1	Total Liabilities  RED INFLOWS OF RESOURCES  Deferred Inflows of Resources - Pension Related Items  Y: Investment in General Fixed Assets  Contributed Capital Project Notes (HUD) Long-term Debt - HUD Guaranteed Net HUD PHA Contributions Other HUD Contributions Other Contributions  Total Contributed Capital  Net Investment in Capital Assets  Reserved Fund Balance: Fund Balance Reserved for Encumbrances/	20,478 - - - - - - - -
143.1 144 145 146 150 161 168 162 163 164 165 166 167 160 171	Allowance for Obsolete Inventory Interprogram Due From Assets Held for Sale Amounts To Be Provided  Total Other Current Assets Total Current Assets  Non-current Assets: Fixed Assets Land Infrastructure Buildings Furniture, Equipment & Machinery- Dwellings Furniture, Equipment & Machinery - Administration Leasehold Improvements Accumulated Depreciation Construction in Progress Total Fixed Assets - Net of Accumulated Depreciation Notes, Loans, Mortgages Receivable - Non Current	8,896 	300 DEFERI 400 EQUIT 501 502 503 504 505 507 508 508.1	Total Liabilities  RED INFLOWS OF RESOURCES  Deferred Inflows of Resources - Pension Related Items  Y: Investment in General Fixed Assets  Contributed Capital Project Notes (HUD) Long-term Debt - HUD Guaranteed Net HUD PHA Contributions Other HUD Contributions Other Contributions  Total Contributed Capital  Net Investment in Capital Assets  Reserved Fund Balance: Fund Balance Reserved for Encumbrances/ Designated Fund Balance	20,478 - - - - - - - -
143.1 144 145 146 150 161 168 162 163 164 165 166 167 160 171 172	Allowance for Obsolete Inventory Interprogram Due From Assets Held for Sale Amounts To Be Provided  Total Other Current Assets Total Current Assets  Non-current Assets:  Fixed Assets Land Infrastructure Buildings Furniture, Equipment & Machinery- Dwellings Furniture, Equipment & Machinery - Administration Leasehold Improvements Accumulated Depreciation Construction in Progress Total Fixed Assets - Net of Accumulated Depreciation Notes, Loans, Mortgages Receivable - Non Current Notes, Loans, Mortgages Receivable - Non Current - Past Due	8,896 8,896 127,111  500,000 2,758 43,659 176,236 (34,134) 688,519	300 DEFERI 400 EQUIT' 501 502 503 504 505 507 508 508.1 509 510	Total Liabilities  RED INFLOWS OF RESOURCES  Deferred Inflows of Resources - Pension Related Items  Y: Investment in General Fixed Assets  Contributed Capital  Project Notes (HUD) Long-term Debt - HUD Guaranteed Net HUD PHA Contributions Other HUD Contributions Other Contributions  Total Contributed Capital  Net Investment in Capital Assets  Reserved Fund Balance: Fund Balance Reserved for Encumbrances/ Designated Fund Balance Fund Balance Reserved for Capital Activities	20,478 - - - - - - - -
143.1 144 145 146 150 161 168 162 163 164 165 166 167 160 171 172 173	Allowance for Obsolete Inventory Interprogram Due From Assets Held for Sale Amounts To Be Provided  Total Other Current Assets Total Current Assets  Non-current Assets: Fixed Assets Land Infrastructure Buildings Furniture, Equipment & Machinery- Dwellings Furniture, Equipment & Machinery - Administration Leasehold Improvements Accumulated Depreciation Construction in Progress Total Fixed Assets - Net of Accumulated Depreciation Notes, Loans, Mortgages Receivable - Non Current Notes, Loans, Mortgages Receivable - Non Current - Past Due Grants Receivable - Non Current	8,896 8,896 127,111  500,000 2,758 43,659 176,236 (34,134) 688,519	300 DEFERI 400 EQUIT' 501 502 503 504 505 507 508 508.1 509 510	Total Liabilities  RED INFLOWS OF RESOURCES  Deferred Inflows of Resources - Pension Related Items  Y: Investment in General Fixed Assets  Contributed Capital  Project Notes (HUD) Long-term Debt - HUD Guaranteed Net HUD PHA Contributions Other HUD Contributions Other Contributions  Total Contributed Capital  Net Investment in Capital Assets  Reserved Fund Balance: Fund Balance Reserved for Encumbrances/ Designated Fund Balance Fund Balance Reserved for Capital Activities	20,478 - - - - - - - -
143.1 144 145 146 150 161 168 162 163 164 165 166 167 160 171 172 173 174	Allowance for Obsolete Inventory Interprogram Due From Assets Held for Sale Amounts To Be Provided  Total Other Current Assets Total Current Assets  Non-current Assets: Fixed Assets Land Infrastructure Buildings Furniture, Equipment & Machinery- Dwellings Furniture, Equipment & Machinery - Administration Leasehold Improvements Accumulated Depreciation Construction in Progress Total Fixed Assets - Net of Accumulated Depreciation Notes, Loans, Mortgages Receivable - Non Current Notes, Loans, Mortgages Receivable - Non Current Other Assets Investments in Joint Ventures	8,896 8,896 127,111  500,000 2,758 43,659 176,236 (34,134) 688,519	300 DEFERI 400 EQUIT' 501 502 503 504 505 507 508 508.1 509 510 511.1	Total Liabilities  RED INFLOWS OF RESOURCES  Deferred Inflows of Resources - Pension Related Items  Y: Investment in General Fixed Assets  Contributed Capital  Project Notes (HUD)  Long-term Debt - HUD Guaranteed  Net HUD PHA Contributions  Other HUD Contributions  Other Contributions  Total Contributed Capital  Net Investment in Capital Assets  Reserved Fund Balance: Fund Balance Reserved for Encumbrances/ Designated Fund Balance  Fund Balance Reserved for Capital Activities  Total Reserved Fund Balance  Restricted Net Position	20,478 - - - - - - - -
143.1 144 145 146 150 161 168 162 163 164 165 166 167 160 171 172 173 174	Allowance for Obsolete Inventory Interprogram Due From Assets Held for Sale Amounts To Be Provided  Total Other Current Assets Total Current Assets  Non-current Assets: Fixed Assets Land Infrastructure Buildings Furniture, Equipment & Machinery- Dwellings Furniture, Equipment & Machinery - Administration Leasehold Improvements Accumulated Depreciation Construction in Progress Total Fixed Assets - Net of Accumulated Depreciation Notes, Loans, Mortgages Receivable - Non Current Notes, Loans, Mortgages Receivable - Non Current Other Assets	8,896	300 DEFER! 400 EQUIT' 501 502 503 504 505 507 508 508.1 509 510 511 511.1 512	Total Liabilities  RED INFLOWS OF RESOURCES  Deferred Inflows of Resources - Pension Related Items Y: Investment in General Fixed Assets  Contributed Capital  Project Notes (HUD) Long-term Debt - HUD Guaranteed Net HUD PHA Contributions Other HUD Contributions Other Contributions  Total Contributed Capital  Net Investment in Capital Assets  Reserved Fund Balance: Fund Balance Reserved for Encumbrances/ Designated Fund Balance Fund Balance Reserved for Capital Activities  Total Reserved Fund Balance  Restricted Net Position Undesignated Fund Balance/Retained Earnings	20,478
143.1 144 145 146 150 161 168 162 163 164 165 166 167 160 171 172 173 174 176	Allowance for Obsolete Inventory Interprogram Due From Assets Held for Sale Amounts To Be Provided  Total Other Current Assets Total Current Assets Non-current Assets: Fixed Assets Land Infrastructure Buildings Furniture, Equipment & Machinery- Dwellings Furniture, Equipment & Machinery - Administration Leasehold Improvements Accumulated Depreciation Construction in Progress Total Fixed Assets - Net of Accumulated Depreciation Notes, Loans, Mortgages Receivable - Non Current Notes, Loans, Mortgages Receivable - Non Current - Past Due Grants Receivable - Non Current Other Assets Investments in Joint Ventures  Total Non-Current Assets Total Assets	8,896	300 DEFER! 400 EQUIT: 501 502 503 504 505 507 508 508.1 509 510 511 511.1 512 512.1	Total Liabilities  RED INFLOWS OF RESOURCES  Deferred Inflows of Resources - Pension Related Items Y: Investment in General Fixed Assets  Contributed Capital  Project Notes (HUD) Long-term Debt - HUD Guaranteed Net HUD PHA Contributions Other HUD Contributions Other Contributions  Total Contributed Capital  Net Investment in Capital Assets  Reserved Fund Balance: Fund Balance Reserved for Encumbrances/ Designated Fund Balance Fund Balance Reserved for Capital Activities  Total Reserved Fund Balance  Restricted Net Position Undesignated Fund Balance/Retained Earnings Unrestricted Net Position	20,478
143.1 144 145 146 150 161 168 162 163 164 165 166 167 160 171 172 173 174	Allowance for Obsolete Inventory Interprogram Due From Assets Held for Sale Amounts To Be Provided  Total Other Current Assets Total Current Assets Non-current Assets: Fixed Assets Land Infrastructure Buildings Furniture, Equipment & Machinery- Dwellings Furniture, Equipment & Machinery - Administration Leasehold Improvements Accumulated Depreciation Construction in Progress Total Fixed Assets - Net of Accumulated Depreciation Notes, Loans, Mortgages Receivable - Non Current Notes, Loans, Mortgages Receivable - Non Current - Past Due Grants Receivable - Non Current Other Assets Investments in Joint Ventures	8,896	300 DEFER! 400 EQUIT' 501 502 503 504 505 507 508 508.1 509 510 511 511.1 512	Total Liabilities  RED INFLOWS OF RESOURCES  Deferred Inflows of Resources - Pension Related Items Y: Investment in General Fixed Assets  Contributed Capital  Project Notes (HUD) Long-term Debt - HUD Guaranteed Net HUD PHA Contributions Other HUD Contributions Other Contributions  Total Contributed Capital  Net Investment in Capital Assets  Reserved Fund Balance: Fund Balance Reserved for Encumbrances/ Designated Fund Balance Fund Balance Reserved for Capital Activities  Total Reserved Fund Balance  Restricted Net Position Undesignated Fund Balance/Retained Earnings	20,478

ITEM	ACCT	DESCRIPTION	CURRENT MONTH Jun-18	CURRENT MONTH BUDGET	<u>DIFF</u>	% OF MTD BUDGET	YEAR TO DATE <u>ACTUAL</u>	YEAR TO DATE BUDGET	<u>DIFF</u>	% OF YTD <u>BUDGET</u>	ANNUAL BUDGET	BUDGET BALANCE <u>REMAINING</u>
REVE	_											
		TING INCOME										
703		GROSS POTENTIAL RENT LESS: VACANCY LOSS	-	-	-	-	-	-	-	-	-	-
704	3422			<del></del>								
	2440	NET TENANT REVENUE	<del></del>			<u>0%</u>	<del></del>			<u>0%</u>		
		TENANT REVENUE - OTHER TENANT REVENUE - EXCESS UTILITY	-	-	-	-	-	-	-	-	-	-
	3690	TENANT REVENUE - EXCESS UTILITY TENANT REVENUE - MAINTENANCE	-	-	_	-	-	-	_	-	-	-
703		NET OPERATING REVENUE	<del></del>	<del></del>		<del></del>	<del></del>				<del></del>	<del></del>
706	3431	HUD PHA OPERATING GRANT CFP / S8										<u>-</u>
708		OTHER GOVERNMENT GRANTS	-	-	-	-	-	-	-	-	-	-
711		INVESTMENT INCOME - UNRESTRICTED	_	10	(10)	0%	_	60	(60)	0%	120	120
		MANAGEMENT FEE INCOME	30,053	11,291	18,762	266%	59,061	67,749	(8,687)	87%	135,497	76,436
		BOOKKEEPING FEE INCOME	-	830	(830)	0%	-	4,977	(4,977)	0%	9,954	9,954
		ASSET MANAGEMENT FEE INCOME	-	-	` -	-	-	, <u>-</u>	-	-	-	-
714		FRAUD RECOVERY	-	-	-	-	-	-	-	-	-	-
715		OTHER REVENUE	11,875	11,125	750	107%	71,939	66,752	5,187	108%	133,503	61,564
720		INVESTMENT INCOME - RESTRICTED							<u> </u>			
700	TOTAL	REVENUES	41,928	23,256	18,672	<u>180%</u>	131,000	139,537	(8,537)	<u>94%</u>	279,074	148,074
OPEF	RATING	G EXPENDITURES										
	ADMIN	ISTRATIVE										
		ADMINISTRATIVE SALARIES	17,210	14,314	2,896	120%	82,407	85,883	(3,475)	96%	171,765	89,358
912		EBC - ADMIN	4,083	4,623	(540)	88%	23,992	27,739	(3,747)	86%	55,478	31,486
	4171	AUDITING FEES	-	167	(167)	0%	-	1,000	(1,000)	0%	2,000	2,000
		MANAGEMENT FEES	-	-	-	-	-	-	-	-	-	-
		BOOKKEEPING FEES ADVERTISING & MARKETING	-	-	-	-	-	-	-	-	-	-
		OFFICE EXPENSE	-	-	-	-	-	-	-	-	-	-
		LEGAL EXPENSE	_		_	_	_	_	_		_	
		TRAVEL	_	_	-	_	-	_	_	_	_	_
916	4190	OTHER	5,964	2,067	3,897	289%	26,838	12,400	14,438	216%	24,800	(2,038)
	TOTAL	ADMINISTRATIVE	27,256	21,170	6,086	129%	133,237	127,022	6,216	105%	254,043	120,806
		T SERVICES				<u>.=v /v</u>			<u> </u>			
921		SALARIES	-	-	-	-	-	_	_	-	_	_
923	4222	EBC - TNT SVCS	-	-	-	-	-	-	-	-	-	-
924	4230	OTHER										
	TOTAL	TENANT SERVICES	-	-		_	_	_	_	-	_	_
	UTILITI	ES	=======================================	<del></del>		=				=		
931	4310	WATER	25	21	4	118%	46	125	(79)	37%	250	204
932	4320	ELECTRICITY	326	42	285	783%	1,959	250	1,709	784%	500	(1,459)
933	4330	NATURAL GAS	17	-	17	-	87	-	87	-	-	(87)
938	4390	SEWER AND OTHER	40	42	(1)	<u>97</u> %	81	250	(169)	<u>32</u> %	500	419
	TOTAL	UTILITIES	409	104	304	<u>392%</u>	2,173	<u>625</u>	<u> 1,548</u>	<u>348%</u>	1,250	(923)

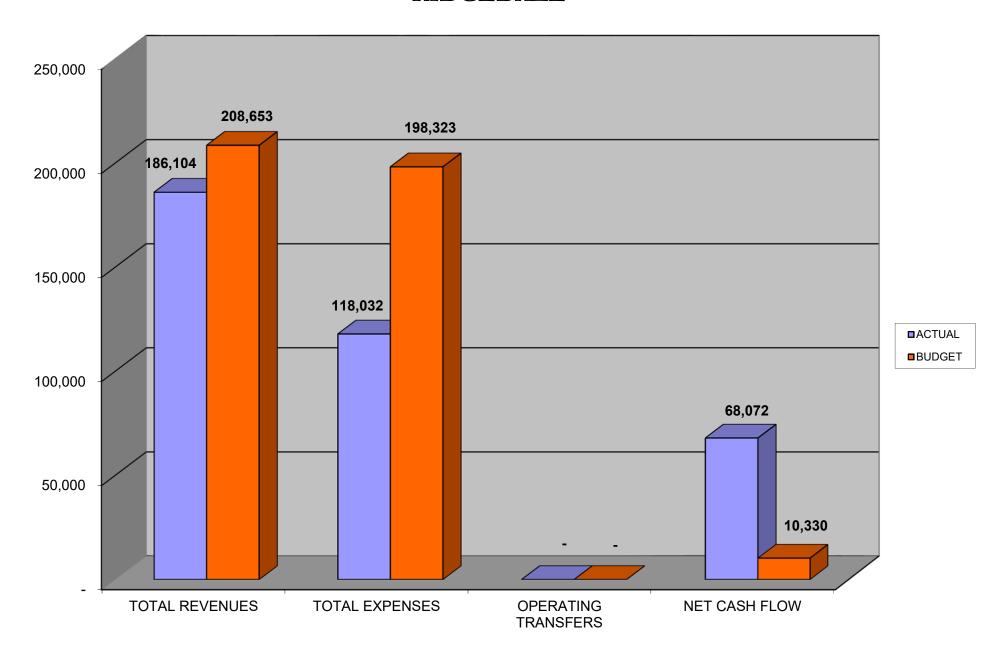
11

LINE	ACCT		CURRENT MONTH	CURRENT MONTH		% OF MTD	YEAR TO DATE	YEAR TO DATE		% OF YTD	ANNUAL	BUDGET BALANCE
<u>ITEM</u>	# ORDIN	DESCRIPTION ARY MAINT & OPERATIONS	<u>Jun-18</u>	BUDGET	DIFF	BUDGET	ACTUAL	BUDGET	DIFF	BUDGET	BUDGET	REMAINING
941			_	-	-	-	_	-	-	-	_	_
945	4433	EMPLOYEE BENEFITS - MAINTENANCE	-	-	-	-	-	-	-	-	-	-
943	4420	MATERIALS	140	-	140	-	1,716	-	1,716	-	-	(1,716)
		CONTRACT COSTS										
943		GARBAGE & TRASH	50	-	50	-	100	-	100	-	-	(100)
		COOLING / AIR CONDITIONING	-	-	-	-	-	-	-	-	-	-
		ELEVATOR MAINTENANCE LANDSCAPE & GROUNDS	_	_	-	-	_	-	_	-	_	-
		UNIT TURNAROUNDS	_	-	_	_	_	-	_	-	_	-
		ELECTRICAL	_	_	-	-	_	-	_	-	_	_
		PLUMBING	-	-	-	-	-	-	-	-	-	-
		EXTERMINATION	-	-	-	-	-	-	-	-	-	-
		JANITORIAL	-	-	-	-	-	-	-	-	-	-
943	4430	ROUTINE MAINTENANCE OTHER MISCELLANEOUS CONTRACT COSTS	9,941		9,941		10,300		10,300			(10,300)
		ORDINARY MAINT & OPER	<u>10,131</u>		10,131	=	12,116		12,116	=		(12,116)
		PROTECTIVE SERVICES CONTRACT COSTS	_	_	-	-	_	-	_	-	_	_
		PROTECTIVE SERVICES OTHER										
	TOTAL INSUR	PROTECTIVE SERVICES				=				<u>:</u>		
961		INSURANCE	388	543	(155)	<u>71</u> %	388	3,259	(2,871)	12%	6,518	6,130
		INSURANCE EXPENSES	388	543	(155)	<u>71%</u>	388	3,259	(2,871)	<u>12%</u>	6,518	6,130
000		RAL EXPENSES				<u> </u>						
962			_	833	(833)	0%	12,006	5,000	7,006	240%	10,000	(2,006)
		COMPENSATED ABSENCES	_	-	-	-	-	-	-	-	-	(=,)
		PAYMENTS IN LIEU OF TAXES	-	-	-	-	-	-	-	-	-	-
		BAD DEBTS	-	-	-	-	-	-	-	-	-	-
		INTEREST EXPENSE										
	TOTAL	GENERAL EXPENSES		833	(833)	<u>0</u> %	12,006	5,000	7,006	<u>240</u> %	10,000	(2,006)
969	TOTAL	OPERATING EXPENDITURES	38,184	<u>22,651</u>	<u> 15,533</u>	<u>169%</u>	<u>159,920</u>	135,906	<u>24,015</u>	<u>118%</u>	271,811	<u>111,891</u>
970	CASH	FLOW FROM OPERATIONS	3,744	605	3,139	<u>619%</u>	(28,920)	3,632	(32,551)	<u>-796%</u>	7,263	36,183
	OTHER	R FINANCIAL ITEMS-SOURCES & (USES)										
		OPERATING TRANSFERS IN	-	-	-	-	-	-	-	-	-	-
		OPERATING TRANSFERS OUT	-	-	-	-	-	-	-	-	-	-
		INTER-AMP EXCESS TRANSFER IN INTER AMP EXCESS TRANSFER OUT	_	_	-	-	_	-	_	-	_	-
		TRANSFERS FROM PROGRAM TO AMP	_	-	_	_	_	-	_	-	_	-
		GROUND LEASE	_	_	-	-	-	-	_	_	_	-
		HUD GRANTS - CAPITAL CONTRIBUTIONS	-	-	-	-	-	-	-	-	-	-
		DEBT SERVICE PAYMENT - INTEREST	-	-	-	-	-	-	-	-	-	-
		DEBT SERVICE PAYMENT - PRINCIPAL	-	-	-	-	-	-	-	-	-	-
971	4610	EXTRAORDINARY MAINTENANCE	-	-	-	-	-	-	-	-	-	-
973	4715	DEPRECIATION HOUSING ASSISTANCE PAYMENTS	-	-	-	-	-	-	-	-	-	-
313		OTHER ITEMS - TRANS TO RESERVES										
		OTHER EXPENSES				<u>-</u>				<u>=</u>		
900	TOTAL	. EXPENDITURES	38,184	22,651	<u>15,533</u>	<u>169%</u>	<u>159,920</u>	<u>135,906</u>	<u>24,015</u>	<u>118%</u>	<u>271,811</u>	<u>111,891</u>
	DEPRE	ECIATION ADD BACK				<u>-</u>				<u>-</u>		<u> </u>
	NET C	ASH FLOW	3,744	605	3,139	<u>619%</u>	(28,920)	3,632	(32,551)	<u>-796%</u>	7,263	36,183

12

LINE ACCT ITEM # DESCRIPTION INCOME	CURRENT MONTH Jun-18	CURRENT MONTH BUDGET	<u>DIFF</u>	% OF MTD BUDGET	YEAR TO DATE ACTUAL	YEAR TO DATE BUDGET	<u>DIFF</u>	% OF YTD <u>BUDGET</u>	ANNUAL BUDGET	BUDGET BALANCE REMAINING
HUD PHA GRANTS										
3401 CAPITAL FUND REVENUE - SOFT COSTS 3401.1 CFP CAPITAL EXPENDITURES 3410 SECTION 8 HAP INCOME	- - -	- - -	- - -	- - -	- - -	- - -	- - -	- - -	- - -	- - -
3410.1 ADMINISTRATIVE FEES EARNED	-	-	-	-	-	-	-	-	-	-
3410.2 PORT IN ADMINISTRATIVE FEES EARNED										
TOTAL HUD PHA GRANTS				<u>-</u>				<u>-</u>		
EXPENSES										
ADMINISTRATIVE OFFICE EXPENSES										
4130 LEGAL	10	417	407	2%	112	2,500	2,388	4%	5,000	4,888
4140 STAFF TRAINING	569	83	(486)	683%	889	500	(389)	178%	1,000	111
4150 TRAVEL	-	83	83	0%	1,885	500	(1,385)	377%	1,000	(885)
4170 ACCOUNTING	450	150	(300)	300%	453	900	447	50%	1,800	1,347
4190 SUNDRY	2,352	500	(1,852)	470%	12,354	3,000	(9,354)	412%	6,000	(6,354)
4190.2 TELEPHONE/COMMUNICATIONS	858	250	(608)	343%	4,635	1,500	(3,135)	309%	3,000	(1,635)
4190.3 POSTAGE	20	83	64	23%	1,618	500	(1,118)	324%	1,000	(618)
4190 OFFICE SUPPLIES	-	500	500	0%	-	3,000	3,000	0%	6,000	6,000
4190 CONTRACT COST-COPIER/SECURITY	129	-	(129)	-	515	-	(515)	-	-	(515)
4190 EVICTION COST	-	-	-	-	-	-	-	-	-	<u>-</u>
4190.9 CONTRACT COST - ADMIN	1,576	<u> </u>	(1,576)		4,376		(4,376)	-		(4,376)
TOTAL ADMINISTRATIVE	<u>5,964</u>	2,067	(3,897)	<u>289%</u>	<u> 26,838</u>	<u>12,400</u>	<u>(14,438)</u>	<u>216%</u>	24,800	(2,038)
TOTAL GENERAL EXPENSES										
4590 OTHER GENERAL EXPENSE	-	833	833	0%	12,006	5,000	(7,006)	240%	10,000	(2,006)
4590 FSS CONTRIBUTIONS	-	-	-	-	-	_	-	-	-	-
4590.5 ASSET MANAGEMENT FEE	-	-	-	-	-	-	-	-	-	-
4590.6 OTHER FEES		<u>-</u>								
TOTAL OTHER GENERAL EXPENSES		833	833	<u>0%</u>	12,006	5,000	(7,006)	<u>240%</u>	10,000	(2,006)

#### **RIDGEDALE**



#### **RIDGEDALE - STATEMENT OF NET POSITION**

ASSET	<u>-s</u>		LIABIL	<u>.ITIES</u>	
	Current Assets:			Current Liabilities:	
	Cash		311	Bank Overdraft	-
111	Unrestricted	73,065	312	Accounts Payable <= 90 Days	-
115	Cash - Restricted for Payment of Current Liabilities	· -	313	Accounts payable >90 Days Past Due	_
112	Cash - Restricted Mod and Development	_	321	Accrued Wage/Payroll Taxes Payable	691
113	Cash - Other restricted	_	322	Accrued Compensated Absences - Current Portion	2.585
114	Cash - Tenant Security Deposits	6,377	324	Accrued Contingency Liability	_,000
100	Total Cash	79,443	325	Accrued Interest Payable	_
100	Receivables	10,110	331	Accounts Payable - HUD PHA Programs	_
121	Accounts Receivable - PHA Projects		332	Accounts Payable - PHA Projects	-
122	Accounts Receivable - HID Other Projects	-	333	Accounts Payable - Priva Projects  Accounts Payable - Other Government	- 451
124	Accounts Receivable - Other Government	-	341	· · · · · · · · · · · · · · · · · · ·	6,377
125	Accounts Receivable - Other Government  Accounts Receivable - Miscellaneous		342	Tenant Security Deposits	6,377 54
				Unearned Revenue	
126	Accounts Receivable - Tenants Dwelling Rents	2,004	343	Current Portion of Long-term Debt - Capital Projects	12,777
126.1	Allowance for Doubtful Accounts - Dwelling Rents	-	344	Current Portion of Long-term Debt - Operating Borrowings	-
126.2	Allowance for Doubtful Accounts - Other	-	348	Loan Liability - Current	-
127	Notes and Mortgages Receivable - Current	-	345	Other Current Liabilities	-
128	Fraud Recovery	-	346	Accrued Liabilities - Other	
	Allowance for Doubtful Accounts - Fraud	-	347	Interprogram Due To	8,896
129	Accrued Interest Receivable		310	Total Current Liabilities	31,833
120	Total Receivables - Net of Allowances for doubtful accts	2,004		Non-current Liabilities:	
			351	Long-term Debt, Net of Current - Capital Projects	1,396,482
131	Investments - Unrestricted	-	352	Net Pension Liability & OPEB	-
135	Investments - Restricted for Payments of Current Liabilities	-	354	Accrued Compensated Absences - Non Current	-
132	Investments - Restricted	89,544	355	Loan Liability - Non Current	-
142	Prepaid Expenses and Other Assets	(1,538)	353	Noncurrent Liabilities - Other	_
4.40	·	· · · · ·			4 000 400
143	Inventories	-	350	Total Noncurrent Liabilities	1.396.482
143 143.1	Inventories Allowance for Obsolete Inventory	-	350 300	Total Noncurrent Liabilities Total Liabilities	1,396,482 1,428,315
143.1	Allowance for Obsolete Inventory	-	300	Total Liabilities	1,428,315
143.1 144	Allowance for Obsolete Inventory Interprogram Due From	- -	300 <b>DEFER</b>	Total Liabilities RED INFLOWS OF RESOURCES	
143.1 144 145	Allowance for Obsolete Inventory Interprogram Due From Assets Held for Sale		300 <u>DEFER</u> 400	Total Liabilities  RED INFLOWS OF RESOURCES  Deferred Inflows of Resources - Pension Related Items	
143.1 144	Allowance for Obsolete Inventory Interprogram Due From Assets Held for Sale Amounts To Be Provided		300 <u>DEFER</u> 400 <u>EQUIT</u>	Total Liabilities  RED INFLOWS OF RESOURCES  Deferred Inflows of Resources - Pension Related Items  Y:	
143.1 144 145 146	Allowance for Obsolete Inventory Interprogram Due From Assets Held for Sale Amounts To Be Provided Total Other Current Assets	88,006	300 <u>DEFER</u> 400	Total Liabilities  RED INFLOWS OF RESOURCES  Deferred Inflows of Resources - Pension Related Items  Y: Investment in General Fixed Assets	
143.1 144 145	Allowance for Obsolete Inventory Interprogram Due From Assets Held for Sale Amounts To Be Provided  Total Other Current Assets Total Current Assets		300 <u>DEFER</u> 400 <u>EQUIT</u> 501	Total Liabilities  RED INFLOWS OF RESOURCES  Deferred Inflows of Resources - Pension Related Items  Y: Investment in General Fixed Assets  Contributed Capital	
143.1 144 145 146	Allowance for Obsolete Inventory Interprogram Due From Assets Held for Sale Amounts To Be Provided  Total Other Current Assets Total Current Assets Non-current Assets:	88,006	300 <u>DEFER</u> 400 <u>EQUIT</u> 501	Total Liabilities  RED INFLOWS OF RESOURCES  Deferred Inflows of Resources - Pension Related Items  Y: Investment in General Fixed Assets  Contributed Capital  Project Notes (HUD)	
143.1 144 145 146 150	Allowance for Obsolete Inventory Interprogram Due From Assets Held for Sale Amounts To Be Provided  Total Other Current Assets Total Current Assets Non-current Assets: Fixed Assets	88,006 169,452	300 DEFER 400 EQUIT 501 502 503	Total Liabilities  RED INFLOWS OF RESOURCES  Deferred Inflows of Resources - Pension Related Items  Y: Investment in General Fixed Assets  Contributed Capital  Project Notes (HUD)  Long-term Debt - HUD Guaranteed	
143.1 144 145 146 150	Allowance for Obsolete Inventory Interprogram Due From Assets Held for Sale Amounts To Be Provided  Total Other Current Assets Total Current Assets  Non-current Assets:  Fixed Assets Land	88,006	300 DEFER 400 EQUIT 501 502 503 504	Total Liabilities  RED INFLOWS OF RESOURCES  Deferred Inflows of Resources - Pension Related Items  Y: Investment in General Fixed Assets  Contributed Capital  Project Notes (HUD)  Long-term Debt - HUD Guaranteed  Net HUD PHA Contributions	
143.1 144 145 146 150	Allowance for Obsolete Inventory Interprogram Due From Assets Held for Sale Amounts To Be Provided  Total Other Current Assets Total Current Assets  Non-current Assets:  Fixed Assets Land Infrastructure	88,006 169,452	300 DEFER 400 EQUIT 501 502 503 504 505	Total Liabilities  RED INFLOWS OF RESOURCES  Deferred Inflows of Resources - Pension Related Items  Y: Investment in General Fixed Assets  Contributed Capital  Project Notes (HUD)  Long-term Debt - HUD Guaranteed  Net HUD PHA Contributions  Other HUD Contributions	
143.1 144 145 146 150 161 168 162	Allowance for Obsolete Inventory Interprogram Due From Assets Held for Sale Amounts To Be Provided  Total Other Current Assets Total Current Assets  Non-current Assets:  Fixed Assets Land Infrastructure Buildings	88,006 169,452	300 DEFER 400 EQUIT 501 502 503 504 505 507	Total Liabilities  RED INFLOWS OF RESOURCES  Deferred Inflows of Resources - Pension Related Items  Y: Investment in General Fixed Assets  Contributed Capital  Project Notes (HUD)  Long-term Debt - HUD Guaranteed  Net HUD PHA Contributions  Other HUD Contributions  Other Contributions	
143.1 144 145 146 150 161 168 162 163	Allowance for Obsolete Inventory Interprogram Due From Assets Held for Sale Amounts To Be Provided  Total Other Current Assets Total Current Assets Non-current Assets: Fixed Assets Land Infrastructure Buildings Furniture, Equipment & Machinery- Dwellings	100,000 1,180,514	300 DEFER 400 EQUIT 501 502 503 504 505	Total Liabilities  RED INFLOWS OF RESOURCES  Deferred Inflows of Resources - Pension Related Items  Y: Investment in General Fixed Assets  Contributed Capital  Project Notes (HUD)  Long-term Debt - HUD Guaranteed  Net HUD PHA Contributions  Other HUD Contributions	
143.1 144 145 146 150 161 168 162 163 164	Allowance for Obsolete Inventory Interprogram Due From Assets Held for Sale Amounts To Be Provided  Total Other Current Assets Total Current Assets Non-current Assets: Fixed Assets Land Infrastructure Buildings Furniture, Equipment & Machinery- Dwellings Furniture, Equipment & Machinery - Administration	88,006 169,452	300 DEFER 400 EQUIT 501 502 503 504 505 507 508	Total Liabilities  RED INFLOWS OF RESOURCES  Deferred Inflows of Resources - Pension Related Items  Y: Investment in General Fixed Assets  Contributed Capital  Project Notes (HUD)  Long-term Debt - HUD Guaranteed  Net HUD PHA Contributions  Other HUD Contributions  Other Contributions  Total Contributed Capital	1,428,315
143.1 144 145 146 150 161 168 162 163 164 165	Allowance for Obsolete Inventory Interprogram Due From Assets Held for Sale Amounts To Be Provided  Total Other Current Assets Total Current Assets  Non-current Assets: Fixed Assets Land Infrastructure Buildings Furniture, Equipment & Machinery - Dwellings Furniture, Equipment & Machinery - Administration Leasehold Improvements	100,000 1,180,514	300 DEFER 400 EQUIT 501 502 503 504 505 507	Total Liabilities  RED INFLOWS OF RESOURCES  Deferred Inflows of Resources - Pension Related Items  Y: Investment in General Fixed Assets  Contributed Capital  Project Notes (HUD)  Long-term Debt - HUD Guaranteed  Net HUD PHA Contributions  Other HUD Contributions  Other Contributions	
143.1 144 145 146 150 161 168 162 163 164	Allowance for Obsolete Inventory Interprogram Due From Assets Held for Sale Amounts To Be Provided  Total Other Current Assets Total Current Assets Non-current Assets: Fixed Assets Land Infrastructure Buildings Furniture, Equipment & Machinery- Dwellings Furniture, Equipment & Machinery - Administration	100,000 1,180,514	300 DEFER 400 EQUIT 501 502 503 504 505 507 508	Total Liabilities  RED INFLOWS OF RESOURCES  Deferred Inflows of Resources - Pension Related Items  Y: Investment in General Fixed Assets  Contributed Capital  Project Notes (HUD)  Long-term Debt - HUD Guaranteed  Net HUD PHA Contributions  Other HUD Contributions  Other Contributions  Total Contributed Capital	1,428,315
143.1 144 145 146 150 161 168 162 163 164 165	Allowance for Obsolete Inventory Interprogram Due From Assets Held for Sale Amounts To Be Provided  Total Other Current Assets Total Current Assets  Non-current Assets: Fixed Assets Land Infrastructure Buildings Furniture, Equipment & Machinery - Dwellings Furniture, Equipment & Machinery - Administration Leasehold Improvements	100,000 1,180,514 48,213	300 DEFER 400 EQUIT 501 502 503 504 505 507 508	Total Liabilities  RED INFLOWS OF RESOURCES  Deferred Inflows of Resources - Pension Related Items  Y: Investment in General Fixed Assets  Contributed Capital  Project Notes (HUD)  Long-term Debt - HUD Guaranteed  Net HUD PHA Contributions  Other HUD Contributions  Other Contributions  Total Contributed Capital	1,428,315
143.1 144 145 146 150 161 168 162 163 164 165 166	Allowance for Obsolete Inventory Interprogram Due From Assets Held for Sale Amounts To Be Provided  Total Other Current Assets Total Current Assets  Non-current Assets: Fixed Assets Land Infrastructure Buildings Furniture, Equipment & Machinery- Dwellings Furniture, Equipment & Machinery - Administration Leasehold Improvements Accumulated Depreciation	100,000 1,180,514 48,213	300 DEFER 400 EQUIT 501 502 503 504 505 507 508	Total Liabilities RED INFLOWS OF RESOURCES Deferred Inflows of Resources - Pension Related Items Y: Investment in General Fixed Assets Contributed Capital Project Notes (HUD) Long-term Debt - HUD Guaranteed Net HUD PHA Contributions Other HUD Contributions Other Contributions  Total Contributed Capital  Net Investment in Capital Assets	1,428,315
143.1 144 145 146 150 161 168 162 163 164 165 166 167	Allowance for Obsolete Inventory Interprogram Due From Assets Held for Sale Amounts To Be Provided  Total Other Current Assets Total Current Assets  Non-current Assets: Fixed Assets Land Infrastructure Buildings Furniture, Equipment & Machinery- Dwellings Furniture, Equipment & Machinery - Administration Leasehold Improvements Accumulated Depreciation Construction in Progress	100,000 - 1,180,514 - 48,213 - (316,658)	300 DEFER 400 EQUIT 501 502 503 504 505 507 508 508.1	Total Liabilities  RED INFLOWS OF RESOURCES  Deferred Inflows of Resources - Pension Related Items  Y: Investment in General Fixed Assets  Contributed Capital  Project Notes (HUD)  Long-term Debt - HUD Guaranteed  Net HUD PHA Contributions  Other HUD Contributions  Other Contributions  Total Contributed Capital  Net Investment in Capital Assets  Reserved Fund Balance:	1,428,315
143.1 144 145 146 150 161 168 162 163 164 165 166 167 160	Allowance for Obsolete Inventory Interprogram Due From Assets Held for Sale Amounts To Be Provided  Total Other Current Assets Total Current Assets  Non-current Assets: Fixed Assets Land Infrastructure Buildings Furniture, Equipment & Machinery- Dwellings Furniture, Equipment & Machinery - Administration Leasehold Improvements Accumulated Depreciation Construction in Progress Total Fixed Assets - Net of Accumulated Depreciation	100,000 - 1,180,514 - 48,213 - (316,658)	300 DEFER 400 EQUIT 501 502 503 504 505 507 508 508.1	Total Liabilities  RED INFLOWS OF RESOURCES  Deferred Inflows of Resources - Pension Related Items  Y:  Investment in General Fixed Assets  Contributed Capital  Project Notes (HUD)  Long-term Debt - HUD Guaranteed  Net HUD PHA Contributions  Other HUD Contributions  Other Contributions  Total Contributed Capital  Net Investment in Capital Assets  Reserved Fund Balance: Fund Balance Reserved for Encumbrances/	1,428,315
143.1 144 145 146 150 161 168 162 163 164 165 166 167 160 171	Allowance for Obsolete Inventory Interprogram Due From Assets Held for Sale Amounts To Be Provided  Total Other Current Assets Total Current Assets  Non-current Assets: Fixed Assets Land Infrastructure Buildings Furniture, Equipment & Machinery- Dwellings Furniture, Equipment & Machinery - Administration Leasehold Improvements Accumulated Depreciation Construction in Progress Total Fixed Assets - Net of Accumulated Depreciation Notes, Loans, Mortgages Receivable - Non Current	88,006 169,452 100,000 - 1,180,514 - 48,213 - (316,658) - 1,012,070	300 DEFER 400 EQUIT 501 502 503 504 505 507 508 508.1	Total Liabilities  RED INFLOWS OF RESOURCES  Deferred Inflows of Resources - Pension Related Items  Y: Investment in General Fixed Assets  Contributed Capital  Project Notes (HUD)  Long-term Debt - HUD Guaranteed  Net HUD PHA Contributions  Other HUD Contributions  Other Contributions  Total Contributed Capital  Net Investment in Capital Assets  Reserved Fund Balance:  Fund Balance Reserved for Encumbrances/  Designated Fund Balance	1,428,315
143.1 144 145 146 150 161 168 162 163 164 165 166 167 160 171 172	Allowance for Obsolete Inventory Interprogram Due From Assets Held for Sale Amounts To Be Provided  Total Other Current Assets Total Current Assets  Non-current Assets:  Fixed Assets Land Infrastructure Buildings Furniture, Equipment & Machinery- Dwellings Furniture, Equipment & Machinery - Administration Leasehold Improvements Accumulated Depreciation Construction in Progress Total Fixed Assets - Net of Accumulated Depreciation Notes, Loans, Mortgages Receivable - Non Current Notes, Loans, Mortgages Receivable - Non Current - Past Due	88,006 169,452 100,000 - 1,180,514 - 48,213 - (316,658) - 1,012,070	300 DEFER 400 EQUIT: 501 502 503 504 505 507 508 508.1 509 510	Total Liabilities  RED INFLOWS OF RESOURCES  Deferred Inflows of Resources - Pension Related Items  Y: Investment in General Fixed Assets  Contributed Capital  Project Notes (HUD) Long-term Debt - HUD Guaranteed Net HUD PHA Contributions Other HUD Contributions Other Contributions  Total Contributed Capital  Net Investment in Capital Assets  Reserved Fund Balance: Fund Balance Reserved for Encumbrances/ Designated Fund Balance Fund Balance Reserved for Capital Activities	1,428,315
143.1 144 145 146 150 161 168 162 163 164 165 166 167 160 171 172 173 174	Allowance for Obsolete Inventory Interprogram Due From Assets Held for Sale Amounts To Be Provided  Total Other Current Assets Total Current Assets  Non-current Assets:  Fixed Assets Land Infrastructure Buildings Furniture, Equipment & Machinery- Dwellings Furniture, Equipment & Machinery - Administration Leasehold Improvements Accumulated Depreciation Construction in Progress Total Fixed Assets - Net of Accumulated Depreciation Notes, Loans, Mortgages Receivable - Non Current Notes, Loans, Mortgages Receivable - Non Current Other Assets	88,006 169,452 100,000 - 1,180,514 - 48,213 - (316,658) - 1,012,070	300 DEFER 400 EQUIT: 501 502 503 504 505 507 508 508.1 509 510 511	Total Liabilities  RED INFLOWS OF RESOURCES  Deferred Inflows of Resources - Pension Related Items  Y: Investment in General Fixed Assets  Contributed Capital  Project Notes (HUD)  Long-term Debt - HUD Guaranteed  Net HUD PHA Contributions  Other HUD Contributions  Other Contributions  Total Contributed Capital  Net Investment in Capital Assets  Reserved Fund Balance: Fund Balance Reserved for Encumbrances/ Designated Fund Balance  Fund Balance Reserved for Capital Activities  Total Reserved Fund Balance	1,428,315  (397,189)
143.1 144 145 146 150 161 168 162 163 164 165 166 167 160 171 172 173	Allowance for Obsolete Inventory Interprogram Due From Assets Held for Sale Amounts To Be Provided  Total Other Current Assets Total Current Assets  Non-current Assets:  Fixed Assets Land Infrastructure Buildings Furniture, Equipment & Machinery- Dwellings Furniture, Equipment & Machinery - Administration Leasehold Improvements Accumulated Depreciation Construction in Progress Total Fixed Assets - Net of Accumulated Depreciation Notes, Loans, Mortgages Receivable - Non Current Notes, Loans, Mortgages Receivable - Non Current - Past Due Grants Receivable - Non Current Other Assets Investments in Joint Ventures	88,006 169,452 100,000 - 1,180,514 - 48,213 - (316,658) - 1,012,070	300 DEFER 400 EQUIT 501 502 503 504 505 507 508 508.1 509 510 511.1	Total Liabilities  RED INFLOWS OF RESOURCES  Deferred Inflows of Resources - Pension Related Items  Y: Investment in General Fixed Assets  Contributed Capital  Project Notes (HUD)  Long-term Debt - HUD Guaranteed  Net HUD PHA Contributions  Other HUD Contributions  Other Contributions  Total Contributed Capital  Net Investment in Capital Assets  Reserved Fund Balance: Fund Balance Reserved for Encumbrances/ Designated Fund Balance  Fund Balance Reserved for Capital Activities  Total Reserved Fund Balance  Restricted Net Position	1,428,315
143.1 144 145 146 150 161 168 162 163 164 165 166 167 160 171 172 173 174	Allowance for Obsolete Inventory Interprogram Due From Assets Held for Sale Amounts To Be Provided  Total Other Current Assets Total Current Assets  Non-current Assets: Fixed Assets Land Infrastructure Buildings Furniture, Equipment & Machinery- Dwellings Furniture, Equipment & Machinery - Administration Leasehold Improvements Accumulated Depreciation Construction in Progress Total Fixed Assets - Net of Accumulated Depreciation Notes, Loans, Mortgages Receivable - Non Current Notes, Loans, Mortgages Receivable - Non Current - Past Due Grants Receivable - Non Current Other Assets Investments in Joint Ventures	88,006 169,452 100,000 - 1,180,514 - 48,213 - (316,658) - 1,012,070	300 DEFER 400 EQUIT 501 502 503 504 505 507 508 508.1 509 510 511 511.1 512	Total Liabilities  RED INFLOWS OF RESOURCES  Deferred Inflows of Resources - Pension Related Items  Y: Investment in General Fixed Assets  Contributed Capital  Project Notes (HUD)  Long-term Debt - HUD Guaranteed  Net HUD PHA Contributions  Other HUD Contributions  Other Contributions  Total Contributed Capital  Net Investment in Capital Assets  Reserved Fund Balance: Fund Balance Reserved for Encumbrances/ Designated Fund Balance  Fund Balance Reserved Fund Balance  Fund Balance Reserved Fund Balance  Fund Balance Reserved Fund Balance  Restricted Net Position  Undesignated Fund Balance/Retained Earnings	1,428,315
143.1 144 145 146 150 161 168 162 163 164 165 166 167 160 171 172 173 174	Allowance for Obsolete Inventory Interprogram Due From Assets Held for Sale Amounts To Be Provided  Total Other Current Assets Total Current Assets  Non-current Assets: Fixed Assets Land Infrastructure Buildings Furniture, Equipment & Machinery- Dwellings Furniture, Equipment & Machinery - Administration Leasehold Improvements Accumulated Depreciation Construction in Progress Total Fixed Assets - Net of Accumulated Depreciation Notes, Loans, Mortgages Receivable - Non Current Notes, Loans, Mortgages Receivable - Non Current - Past Due Grants Receivable - Non Current Other Assets Investments in Joint Ventures  Total Non-Current Assets Total Assets	88,006 169,452 100,000 - 1,180,514 - 48,213 - (316,658) - 1,012,070	300 DEFER 400 EQUIT 501 502 503 504 505 507 508 508.1 509 510 511 511.1 512 512.1	Total Liabilities  RED INFLOWS OF RESOURCES  Deferred Inflows of Resources - Pension Related Items  Y: Investment in General Fixed Assets  Contributed Capital  Project Notes (HUD)  Long-term Debt - HUD Guaranteed  Net HUD PHA Contributions  Other HUD Contributions  Other Contributions  Total Contributed Capital  Net Investment in Capital Assets  Reserved Fund Balance: Fund Balance Reserved for Encumbrances/ Designated Fund Balance  Fund Balance Reserved Fund Balance  Fund Balance Reserved Fund Balance  Restricted Net Position  Undesignated Fund Balance/Retained Earnings  Unrestricted Net Position	1,428,315  (397,189)
143.1 144 145 146 150 161 168 162 163 164 165 166 167 160 171 172 173 174	Allowance for Obsolete Inventory Interprogram Due From Assets Held for Sale Amounts To Be Provided  Total Other Current Assets Total Current Assets  Non-current Assets: Fixed Assets Land Infrastructure Buildings Furniture, Equipment & Machinery- Dwellings Furniture, Equipment & Machinery - Administration Leasehold Improvements Accumulated Depreciation Construction in Progress Total Fixed Assets - Net of Accumulated Depreciation Notes, Loans, Mortgages Receivable - Non Current Notes, Loans, Mortgages Receivable - Non Current - Past Due Grants Receivable - Non Current Other Assets Investments in Joint Ventures	88,006 169,452 100,000 - 1,180,514 - 48,213 - (316,658) - 1,012,070	300 DEFER 400 EQUIT 501 502 503 504 505 507 508 508.1 509 510 511 511.1 512	Total Liabilities  RED INFLOWS OF RESOURCES  Deferred Inflows of Resources - Pension Related Items  Y: Investment in General Fixed Assets  Contributed Capital  Project Notes (HUD)  Long-term Debt - HUD Guaranteed  Net HUD PHA Contributions  Other HUD Contributions  Other Contributions  Total Contributed Capital  Net Investment in Capital Assets  Reserved Fund Balance: Fund Balance Reserved for Encumbrances/ Designated Fund Balance  Fund Balance Reserved Fund Balance  Fund Balance Reserved Fund Balance  Fund Balance Reserved Fund Balance  Restricted Net Position  Undesignated Fund Balance/Retained Earnings	1,428,315

#### **RIDGEDALE**

LINE A	ACCT	CURRENT MONTH	CURRENT		% OF MTD	YEAR TO DATE	YEAR TO DATE		% OF YTD	ANNUAL	BUDGET BALANCE
<u>ITEM</u>	# DESCRIPTION	<u>Jun-18</u>	BUDGET	DIFF	BUDGET	<b>ACTUAL</b>	BUDGET	DIFF	<b>BUDGET</b>	BUDGET	REMAINING
REVEN	NUE										
	OPERATING INCOME										
	3110 GROSS POTENTIAL RENT	2,392	1,470	922	163%	7,459	8,820	(1,362)	85%	17,640	10,182
704 3	3422 LESS: VACANCY LOSS	<del></del>	<del></del> .	<del></del>	<del></del> .	<del></del>				<u>-</u>	
	NET TENANT REVENUE	2,392	1,470	922	<u>163%</u>	7,459	8,820	(1,362)	<u>85%</u>	<u>17,640</u>	10,182
	3401 TENANT REVENUE - OTHER	230	574	(344)	40%	2,542	3,445	(903)	74%	6,890	4,348
-	3404 TENANT REVENUE - EXCESS UTILITY	-	-	-	-	-	-	-	-	-	-
	3430 TENANT REVENUE - MAINTENANCE 3450 TENANT REVENUE - LATE CHARGES	-	-	-	-	-	-	-	-	-	-
		2,622	2,044	578	128%	10,001	12,265	(2,264)	<u>-</u> 82%	24,530	14.529
706 708	HAP SUBSIDY OTHER GOVERNMENT GRANTS	28,712	32,598	(3,886)	88%	175,376	195,588	(20,212)	90%	391,176	215,800
708 711	INVESTMENT INCOME - UNRESTRICTED	3	4	(1)	- 82%	16	25	- (0)	- 65%	50	215,800 34
711	MANAGEMENT FEE INCOME	5	4	(1)	02 /0	10	25	(9)	0376	50	34
	BOOKKEEPING FEE INCOME	_	_	_		_	_	_	_	_	_
	ASSET MANAGEMENT FEE INCOME	_	_	_	_	_	_	_	_	_	_
714	FRAUD RECOVERY	_	_	_	_	-	_	-	_	_	_
715	OTHER REVENUE	-	92	(92)	0%	676	550	126	123%	1,100	424
720	INVESTMENT INCOME - RESTRICTED	6	38	(32)	<u>15</u> %	34	225	(191)	<u>15</u> %	450	416
700 <b>TC</b>	TOTAL REVENUES	31,344	34,776	(3,432)	<u>90%</u>	186,104	208,653	(22,549)	<u>89%</u>	417,306	447,002
OPERA	ATING EXPENDITURES										
Al	ADMINISTRATIVE										
911 4	4110 ADMINISTRATIVE SALARIES	814	1,129	(315)	72%	4,327	6,775	(2,448)	64%	13,550	9,223
912 4		188	552	(364)	34%	1,383	3,313	(1,930)	42%	6,626	5,243
4	4171 AUDITING FEES	-	375	(375)	0%	884	2,250	(1,366)	39%	4,500	3,616
	MANAGEMENT FEES	8,896	2,725	6,171	326%	17,351	16,353	998	106%	32,705	15,354
	BOOKKEEPING FEES	-	126	(126)	0%	-	756	(756)	0%	1,512	1,512
	ADVERTISING & MARKETING OFFICE EXPENSE	-	-	-	-	-	-	-	-	-	-
	LEGAL EXPENSE	-	-	-	-	-	-	-	-	-	_
	TRAVEL	_	_	_		_	_	_	_	_	_
916 4	4190 OTHER	1,737	1,308	429	133%	4,114	7,850	(3,736)	52%	15,700	11,586
	TOTAL ADMINISTRATIVE	11,635	6,216	5,419	187%	28,059	37,297	(9,237)	<u>75%</u>	74,593	46,534
	ENANT SERVICES	11,000	<u> </u>	0,110	101 70	20,000	0.,20.	(0,20.7	<u> </u>	1 1,000	10,001
	4220 TENANT SERVICES	_	_	_	_	_	_	_	_	_	_
	4220.2 TENANT SERVICES AFTER SCHOOL PROGRAM	_	_	_	_	-	-	_	_	_	_
924	4230 OTHER	-	8	(8)	0%	3,991	50	3,941	7982%	100	(3,891)
т	TOTAL TENANT SERVICES		8	(8)	0%	3,991	50	3,941	7982%	100	(3,891)
	JTILITIES				<u>= 70</u>				<u> 7 U</u>		
	4310 WATER	731	677	54	108%	3,725	4,061	(336)	92%	8,122	4,397
932 4	4320 ELECTRICITY	193	298	(105)	65%	1,618	1,785	(167)	91%	3,570	1,952
933 4	4330 NATURAL GAS	-	-	-	-	-	-	-	-	-	-
938 4	4390 SEWER AND OTHER	1,020	964	56	<u>106</u> %	5,176	5,786	(610)	<u>89</u> %	11,571	6,395
TO	TOTAL UTILITIES	1,944	1,939	6	<u>100%</u>	10,518	11,632	(1,113)	<u>90%</u>	23,263	12,745

#### **RIDGEDALE**

LINE ACCT ITEM # DESCRIPTION ORDINARY MAINT & OPERATIONS	CURRENT MONTH Jun-18	CURRENT MONTH BUDGET	DIFF	% OF MTD BUDGET	YEAR TO DATE ACTUAL	YEAR TO DATE BUDGET	<u>DIFF</u>	% OF YTD BUDGET	ANNUAL BUDGET	BUDGET BALANCE REMAINING
941 4410 LABOR	2,855	6,186	(3,332)	46%	15,915	37,117	(21,202)	43%	74,234	58,319
945 4433 EMPLOYEE BENEFITS - MAINTENANCE 943 4420 MATERIALS	926 1,602	2,551 625	(1,625) 977	36% 256%	4,706 7,880	15,308 3,750	(10,601) 4,130	31% 210%	30,615 7,500	25,909 (380)
CONTRACT COSTS  943 GARBAGE & TRASH	642	625	17	103%	3,324	3,750	(426)	89%	7,500	4,176
COOLING / AIR CONDITIONING CABINETS	155	200	(45)	78%	1,060	1,200	(140)	88%	2,400	1,340
LANDSCAPE & GROUNDS	495	458	37	108%	2,970	2,750	220	108%	5,500	2,530
UNIT TURNAROUNDS ELECTRICAL	-	-	-	-	-	-	-	-	-	-
PLUMBING	-	83	(83)	0%	-	500	(500)	0%	1,000	1,000
EXTERMINATION CAMERA SECURITY	-	125	(125)	0%	2,272	750	1,522	303%	1,500	(772)
ROUTINE MAINTENANCE 943 4430 OTHER MISCELLANEOUS CONTRACT COSTS	-	2,875	(2,875)	0% -	9,692	17,250	(17,250) 9,692	0%	34,500	34,500 (9,692)
TOTAL ORDINARY MAINT & OPER	6,675	13,729	(7,054)	49%	47,819	82,375	(34,555)	<u>58%</u>	164,749	116,930
PROTECTIVE SERVICES										
4480 PROTECTIVE SERVICES CONTRACT COSTS PROTECTIVE SERVICES OTHER			<u>-</u>		<u>-</u>					
TOTAL PROTECTIVE SERVICES INSURANCE				=				<u>-</u>		
961 4510 INSURANCE	1,069	1,338	(270)	<u>80</u> %	6,406	8,031	(1,624)	<u>80</u> %	16,061	9,655
969 TOTAL INSURANCE EXPENSES	1,069	1,338	(270)	<u>80%</u>	6,406	8,031	(1,624)	<u>80%</u>	16,061	9,655
GENERAL EXPENSES  962 4590 OTHER GENERAL EXPENSES	_	42	(42)	0%	55	250	(195)	22%	500	445
COMPENSATED ABSENCES	-	-	-	-	-	-	-	-	-	-
PAYMENTS IN LIEU OF TAXES BAD DEBTS	-	83	(83)	0%	-	500	(500)	0%	1,000	1,000
INTEREST EXPENSE	3,001	3,005	(4)	100%	21,183	18,032	3,151	117%	36,064	14,881
TOTAL GENERAL EXPENSES	3,001	3,130	(129)	96%	21,238	18,782	2,456	<u>113</u> %	37,564	16,326
969 TOTAL OPERATING EXPENDITURES	24,325	26,361	(2,036)	<u>92%</u>	118,032	158,165	(40,133)	<u>75%</u>	316,330	198,298
970 CASH FLOW FROM OPERATIONS	7,019	<u>8,415</u>	(1,396)	<u>83%</u>	68,072	50,488	<u>17,584</u>	<u>135%</u>	100,976	248,704
OTHER FINANCIAL ITEMS-SOURCES & (USES) OPERATING TRANSFERS IN										
OPERATING TRANSFERS OUT	-	-	_	-	-	-	-	-	-	-
INTER-AMP EXCESS TRANSFER IN	-	-	-	-	-	-	-	-	-	-
INTER AMP EXCESS TRANSFER OUT	-	-	-	-	-	-	-	-	-	-
TRANSFERS FROM PROGRAM TO AMP GROUND LEASE	-	-	-	-	-	-	-	-	-	-
<b>HUD GRANTS - CAPITAL CONTRIBUTIONS</b>	-	4,167	(4,167)	0%	-	25,000	(25,000)	0%	50,000	50,000
INTEREST NOTES AND BONDS DEBT SERVICE PAYMENT - PRINCIPAL	-	2,526	(2,526)	0%	-	- 15,158	(15,158)	0%	30,316	30,316
971 4610 EXTRAORDINARY MAINTENANCE	-	-	-	-	-	-	-	-	-	-
DEPRECIATION  973 4715 HOUSING ASSISTANCE PAYMENTS	-	-	-	-	-	-	-	-	-	-
OTHER ITEMS-TRANS FROM RESERVES			<u>-</u>						<u>-</u>	
TOTAL OTHER EXPENSES		6,693	(6,693)	<u>0%</u>		40,158	(40,158)	<u>0%</u>	80,316	80,316
900 TOTAL EXPENDITURES	24,325	33,054	(8,729)	<u>74%</u>	118,032	198,323	(80,291)	<u>60%</u>	396,646	<u>278,614</u>
DEPRECIATION ADD BACK		4.700		<u>=</u>		40.000		=		- 400.000
NET CASH FLOW	<u>7,019</u>	1,722	<u>5,297</u>	<u>408%</u>	68,072	10,330	<u>57,742</u>	<u>659%</u>	20,660	168,388

#### RIDEGEDALE ACCOUNT DETAIL

LINE ACCT  ITEM # DESCRIPTION	CURRENT MONTH Jun-18	CURRENT MONTH BUDGET	<u>DIFF</u>	% OF MTD <u>BUDGET</u>	YEAR TO DATE <u>ACTUAL</u>	YEAR TO DATE BUDGET	<u>DIFF</u>	% OF YTD <u>BUDGET</u>	ANNUAL BUDGET	BUDGET BALANCE REMAINING
INCOME										
HUD PHA GRANTS  3401 CAPITAL FUND REVENUE - SOFT COSTS  3401.1 CFP CAPITAL EXPENDITURES  3410 SECTION 8 HAP INCOME  3410.1 ADMINISTRATIVE FEES EARNED	- - 28,712 -	- - 32,598 -	- (3,886) -	- - 88% -	- - 175,376 -	- - 195,588 -	- - (20,212) -	- - 90% -	- - 391,176 -	- - 215,800 -
3410.2 PORT IN ADMINISTRATIVE FEES EARNED				-				-		
TOTAL HUD PHA GRANTS	28,712	<u>32,598</u>	<u>(3,886)</u>	<u>88%</u>	<u>175,376</u>	<u>195,588</u>	<u>(20,212)</u>	<u>90%</u>	<u>391,176</u>	<u>215,800</u>
EXPENSES										
ADMINISTRATIVE OFFICE EXPENSES			(10=)				(10=)			((0=)
4130 LEGAL	127	-	(127)	-	127	-	(127)	-	-	(127)
4140 STAFF TRAINING	-	417	417	0%	176	2,500	2,324	7%	5,000	4,824
4150 TRAVEL	4 200	125	125	0%	105	750	645	14%	1,500	1,395
4170 ACCOUNTING 4190 SUNDRY	1,380	250	(1,130)	552%	1,380	1,500	120	92%	3,000	1,620
	140	100	(40)	140%	270	600	330	45%	1,200	930
4190.2 TELEPHONE/COMMUNICATIONS	106	125	19 111	85%	684	750 575	66 (543)	91%	1,500	816 63
4190.3 POSTAGE 4190 OFFICE SUPPLIES	(15)	96 42	42	-16% 0%	1,087	250	(512)	189% 0%	1,150 500	500
4190 CONTRACT COST-COPIER/SECURITY	-	42	42	0%	-	250	250	0%	500	500
4190 EVICTION COST	-	17	- 17	0%	-	100	100	0%	200	200
4190.9 CONTRACT COST - ADMIN	- -	138	138	0%	286	825	539	35%	1,650	1,364
TOTAL ADMINISTRATIVE	1,737	1,308	(429)	<u>133%</u>	4,114	7,850	3,736	<u>52%</u>	15,700	11,586
TOTAL GENERAL EXPENSES										
4590 OTHER GENERAL EXPENSE	_	42	42	0%	55	250	195	22%	500	445
4590 FSS CONTRIBUTIONS	_	_	_	-	_	_	_	_	_	_
4590.5 ASSET MANAGEMENT FEE	-	-	-	-	-	-	-	_	_	-
4590.6 OTHER FEES										
TOTAL OTHER GENERAL EXPENSES		42	42	0%	55	250	195	22%	500	445