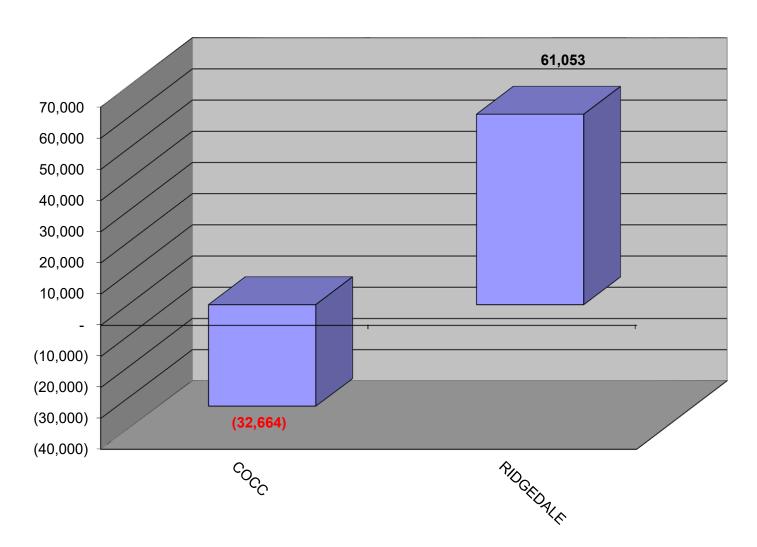
AVON PARK HOUSING AUTHORITY

FISCAL YEAR ENDING DECEMBER 31, 2018

Financial Statements

May 31, 2018

Avon Park Housing Authority



Year to Date Net Income

AVON PARK HOUSING AUTHORITY SCHEDULE OF CASH/INVESTMENT ACCOUNT BALANCES As of May 31, 2018

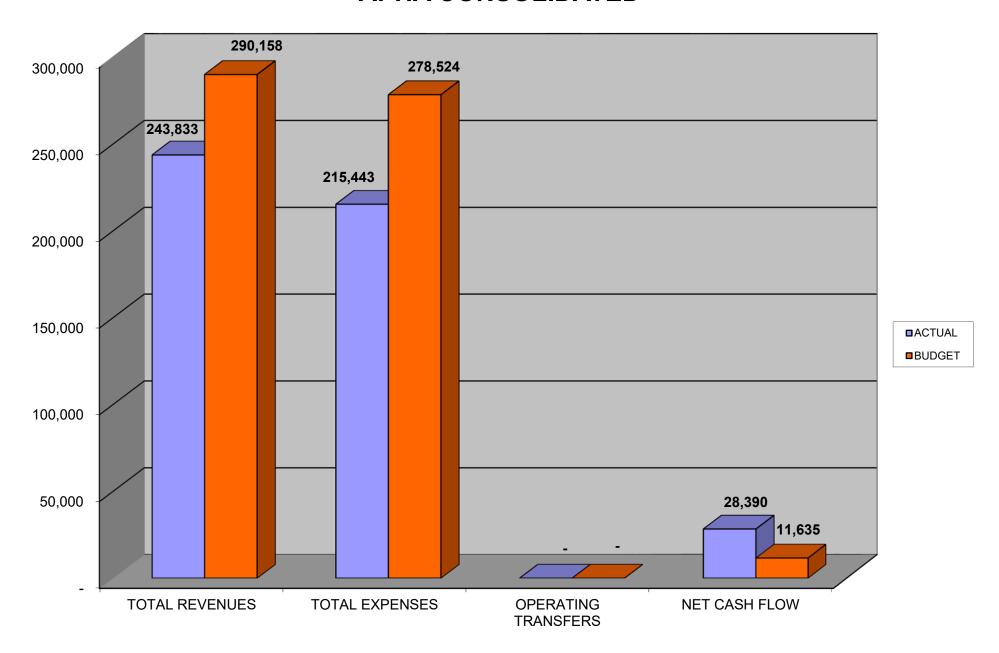
COCC

1111.00 GENERAL FUND-COCC 1111.40 FSS ESCROW 69,142 2,497 **TOTAL** 71,639 RIDGEDALE

,
47,455
14,633
21,447
3,347
6,028
61,645

GRAND TOTAL CASH ACCOUNTS 226,193

APHA CONSOLIDATED



APHA CONSOLIDATED- STATEMENT OF NET POSITION

ASSET	rs ·		LIABIL	ITIES	
	Current Assets:			Current Liabilities:	
	<u>Cash</u>		311	Bank Overdraft	-
111	Unrestricted	130,787	312	Accounts Payable <= 90 Days	1,554
115	Cash - Restricted for Payment of Current Liabilities	-	313	Accounts payable >90 Days Past Due	-
112	Cash - Restricted Mod and Development	-	321	Accrued Wage/Payroll Taxes Payable	-
113	Cash - Other restricted	2,497	322	Accrued Compensated Absences - Current Portion	2,585
114	Cash - Tenant Security Deposits	6,028	324	Accrued Contingency Liability	-
100	Total Cash	139,313	325	Accrued Interest Payable	-
	Receivables		331	Accounts Payable - HUD PHA Programs	-
121	Accounts Receivable - PHA Projects	-	332	Accounts Payable - PHA Projects	-
122	Accounts Receivable - HUD Other Projects	-	333	Accounts Payable - Other Government	451
124	Accounts Receivable - Other Government	49,644	341	Tenant Security Deposits	6,028
125	Accounts Receivable - Miscellaneous	· -	342	Unearned Revenue	501
126	Accounts Receivable - Tenants Dwelling Rents	1,389	343	Current Portion of Long-term Debt - Capital Projects	15,307
126.1	Allowance for Doubtful Accounts - Dwelling Rents	· -	344	Current Portion of Long-term Debt - Operating Borrowings	· -
126.2	Allowance for Doubtful Accounts - Other	-	348	Loan Liability - Current	-
127	Notes and Mortgages Receivable - Current	-	345	Other Current Liabilities	-
128	Fraud Recovery	-	346	Accrued Liabilities - Other	-
128.1	Allowance for Doubtful Accounts - Fraud	-	347	Interprogram Due To	-
129	Accrued Interest Receivable	-	310	Total Current Liabilities	26,427
120	Total Receivables - Net of Allowances for doubtful accts	51,034		Non-current Liabilities:	<u> </u>
			351	Long-term Debt, Net of Current - Capital Projects	1,396,482
131	Investments - Unrestricted	-	352	Net Pension Liability & OPEB	-
135	Investments - Restricted for Payments of Current Liabilities	-	354	Accrued Compensated Absences - Non Current	14,343
132	Investments - Restricted	86,881	355	Loan Liability - Non Current	,
142	Prepaid Expenses and Other Assets	(469)	353	Noncurrent Liabilities - Other	2,497
	. repair Experience and Garer records	(.00)	000		
143	Inventories	_	350	Total Noncurrent Liabilities	1.413.322
143 143 1	Inventories Allowance for Obsolete Inventory	-	350 300	Total Noncurrent Liabilities Total Liabilities	1,413,322 1,439,749
143.1	Allowance for Obsolete Inventory	- - -	300	Total Liabilities	1,413,322 1,439,749
143.1 144	Allowance for Obsolete Inventory Interprogram Due From	-	300 <u>DEFER</u>	Total Liabilities RED INFLOWS OF RESOURCES	
143.1 144 145	Allowance for Obsolete Inventory Interprogram Due From Assets Held for Sale	-	300 <u>DEFER</u> 400	Total Liabilities RED INFLOWS OF RESOURCES Deferred Inflows of Resources - Pension Related Items	
143.1 144	Allowance for Obsolete Inventory Interprogram Due From Assets Held for Sale Amounts To Be Provided		300 <u>DEFER</u> 400 <u>EQUIT</u>	Total Liabilities RED INFLOWS OF RESOURCES Deferred Inflows of Resources - Pension Related Items Y:	
143.1 144 145 146	Allowance for Obsolete Inventory Interprogram Due From Assets Held for Sale Amounts To Be Provided Total Other Current Assets	- - - - - 86,411	300 <u>DEFER</u> 400	Total Liabilities RED INFLOWS OF RESOURCES Deferred Inflows of Resources - Pension Related Items Y: Investment in General Fixed Assets	
143.1 144 145	Allowance for Obsolete Inventory Interprogram Due From Assets Held for Sale Amounts To Be Provided Total Other Current Assets Total Current Assets		300 <u>DEFER</u> 400 <u>EQUIT</u> 501	Total Liabilities RED INFLOWS OF RESOURCES Deferred Inflows of Resources - Pension Related Items Y: Investment in General Fixed Assets Contributed Capital	
143.1 144 145 146	Allowance for Obsolete Inventory Interprogram Due From Assets Held for Sale Amounts To Be Provided Total Other Current Assets Total Current Assets Non-current Assets:	- - - - - 86,411	300 <u>DEFER</u> 400 <u>EQUIT</u> 501	Total Liabilities RED INFLOWS OF RESOURCES Deferred Inflows of Resources - Pension Related Items Y: Investment in General Fixed Assets Contributed Capital Project Notes (HUD)	
143.1 144 145 146 150	Allowance for Obsolete Inventory Interprogram Due From Assets Held for Sale Amounts To Be Provided Total Other Current Assets Total Current Assets Non-current Assets: Fixed Assets	86,411 276,757	300 DEFER 400 EQUIT 501 502 503	Total Liabilities RED INFLOWS OF RESOURCES Deferred Inflows of Resources - Pension Related Items Y: Investment in General Fixed Assets Contributed Capital Project Notes (HUD) Long-term Debt - HUD Guaranteed	
143.1 144 145 146 150	Allowance for Obsolete Inventory Interprogram Due From Assets Held for Sale Amounts To Be Provided Total Other Current Assets Total Current Assets Non-current Assets: Fixed Assets Land	86,411 276,757	300 <u>DEFER</u> 400 <u>EQUIT</u> 501 502 503 504	Total Liabilities RED INFLOWS OF RESOURCES Deferred Inflows of Resources - Pension Related Items Y: Investment in General Fixed Assets Contributed Capital Project Notes (HUD) Long-term Debt - HUD Guaranteed Net HUD PHA Contributions	
143.1 144 145 146 150	Allowance for Obsolete Inventory Interprogram Due From Assets Held for Sale Amounts To Be Provided Total Other Current Assets Total Current Assets Non-current Assets: Fixed Assets Land Infrastructure	86,411 276,757 600,000 2,758	300 DEFER 400 EQUIT 501 502 503 504 505	Total Liabilities RED INFLOWS OF RESOURCES Deferred Inflows of Resources - Pension Related Items Y: Investment in General Fixed Assets Contributed Capital Project Notes (HUD) Long-term Debt - HUD Guaranteed Net HUD PHA Contributions Other HUD Contributions	
143.1 144 145 146 150 161 168 162	Allowance for Obsolete Inventory Interprogram Due From Assets Held for Sale Amounts To Be Provided Total Other Current Assets Total Current Assets Non-current Assets: Fixed Assets Land Infrastructure Buildings	86,411 276,757	300 DEFER 400 EQUIT 501 502 503 504 505 507	Total Liabilities RED INFLOWS OF RESOURCES Deferred Inflows of Resources - Pension Related Items Y: Investment in General Fixed Assets Contributed Capital Project Notes (HUD) Long-term Debt - HUD Guaranteed Net HUD PHA Contributions Other HUD Contributions Other Contributions	
143.1 144 145 146 150 161 168 162 163	Allowance for Obsolete Inventory Interprogram Due From Assets Held for Sale Amounts To Be Provided Total Other Current Assets Total Current Assets Non-current Assets: Fixed Assets Land Infrastructure Buildings Furniture, Equipment & Machinery- Dwellings	86,411 276,757 600,000 2,758 1,224,173	300 DEFER 400 EQUIT 501 502 503 504 505	Total Liabilities RED INFLOWS OF RESOURCES Deferred Inflows of Resources - Pension Related Items Y: Investment in General Fixed Assets Contributed Capital Project Notes (HUD) Long-term Debt - HUD Guaranteed Net HUD PHA Contributions Other HUD Contributions	
143.1 144 145 146 150 161 168 162 163 164	Allowance for Obsolete Inventory Interprogram Due From Assets Held for Sale Amounts To Be Provided Total Other Current Assets Total Current Assets Non-current Assets: Fixed Assets Land Infrastructure Buildings Furniture, Equipment & Machinery- Dwellings Furniture, Equipment & Machinery - Administration	86,411 276,757 600,000 2,758 1,224,173	300 DEFER 400 EQUIT 501 502 503 504 505 507 508	Total Liabilities RED INFLOWS OF RESOURCES Deferred Inflows of Resources - Pension Related Items Y: Investment in General Fixed Assets Contributed Capital Project Notes (HUD) Long-term Debt - HUD Guaranteed Net HUD PHA Contributions Other HUD Contributions Other Contributions Total Contributed Capital	1,439,749
143.1 144 145 146 150 161 168 162 163 164 165	Allowance for Obsolete Inventory Interprogram Due From Assets Held for Sale Amounts To Be Provided Total Other Current Assets Total Current Assets Non-current Assets: Fixed Assets Land Infrastructure Buildings Furniture, Equipment & Machinery- Dwellings Furniture, Equipment & Machinery - Administration Leasehold Improvements	86,411 276,757 600,000 2,758 1,224,173 - 224,450	300 DEFER 400 EQUIT 501 502 503 504 505 507	Total Liabilities RED INFLOWS OF RESOURCES Deferred Inflows of Resources - Pension Related Items Y: Investment in General Fixed Assets Contributed Capital Project Notes (HUD) Long-term Debt - HUD Guaranteed Net HUD PHA Contributions Other HUD Contributions Other Contributions	
143.1 144 145 146 150 161 168 162 163 164 165 166	Allowance for Obsolete Inventory Interprogram Due From Assets Held for Sale Amounts To Be Provided Total Other Current Assets Total Current Assets Non-current Assets: Fixed Assets Land Infrastructure Buildings Furniture, Equipment & Machinery- Dwellings Furniture, Equipment & Machinery - Administration Leasehold Improvements Accumulated Depreciation	86,411 276,757 600,000 2,758 1,224,173	300 DEFER 400 EQUIT 501 502 503 504 505 507 508	Total Liabilities RED INFLOWS OF RESOURCES Deferred Inflows of Resources - Pension Related Items Y: Investment in General Fixed Assets Contributed Capital Project Notes (HUD) Long-term Debt - HUD Guaranteed Net HUD PHA Contributions Other HUD Contributions Other Contributions Total Contributed Capital Net Investment in Capital Assets	1,439,749
143.1 144 145 146 150 161 168 162 163 164 165 166 167	Allowance for Obsolete Inventory Interprogram Due From Assets Held for Sale Amounts To Be Provided Total Other Current Assets Total Current Assets Non-current Assets: Fixed Assets Land Infrastructure Buildings Furniture, Equipment & Machinery- Dwellings Furniture, Equipment & Machinery - Administration Leasehold Improvements Accumulated Depreciation Construction in Progress	86,411 276,757 600,000 2,758 1,224,173 - 224,450 - (350,792)	300 DEFER 400 EQUIT 501 502 503 504 505 507 508 508.1	Total Liabilities RED INFLOWS OF RESOURCES Deferred Inflows of Resources - Pension Related Items Y: Investment in General Fixed Assets Contributed Capital Project Notes (HUD) Long-term Debt - HUD Guaranteed Net HUD PHA Contributions Other HUD Contributions Other Contributions Total Contributed Capital Net Investment in Capital Assets Reserved Fund Balance:	1,439,749
143.1 144 145 146 150 161 168 162 163 164 165 166 167 160	Allowance for Obsolete Inventory Interprogram Due From Assets Held for Sale Amounts To Be Provided Total Other Current Assets Total Current Assets Non-current Assets: Fixed Assets Land Infrastructure Buildings Furniture, Equipment & Machinery- Dwellings Furniture, Equipment & Machinery - Administration Leasehold Improvements Accumulated Depreciation Construction in Progress Total Fixed Assets - Net of Accumulated Depreciation	86,411 276,757 600,000 2,758 1,224,173 - 224,450	300 DEFER 400 EQUIT 501 502 503 504 505 507 508	Total Liabilities RED INFLOWS OF RESOURCES Deferred Inflows of Resources - Pension Related Items Y: Investment in General Fixed Assets Contributed Capital Project Notes (HUD) Long-term Debt - HUD Guaranteed Net HUD PHA Contributions Other HUD Contributions Other Contributions Total Contributed Capital Net Investment in Capital Assets Reserved Fund Balance: Fund Balance Reserved for Encumbrances/	1,439,749
143.1 144 145 146 150 161 168 162 163 164 165 166 167 160 171	Allowance for Obsolete Inventory Interprogram Due From Assets Held for Sale Amounts To Be Provided Total Other Current Assets Total Current Assets Non-current Assets: Fixed Assets Land Infrastructure Buildings Furniture, Equipment & Machinery- Dwellings Furniture, Equipment & Machinery - Administration Leasehold Improvements Accumulated Depreciation Construction in Progress Total Fixed Assets - Net of Accumulated Depreciation Notes, Loans, Mortgages Receivable - Non Current	86,411 276,757 600,000 2,758 1,224,173 - 224,450 - (350,792)	300 DEFER 400 EQUIT 501 502 503 504 505 507 508 508.1	Total Liabilities RED INFLOWS OF RESOURCES Deferred Inflows of Resources - Pension Related Items Y: Investment in General Fixed Assets Contributed Capital Project Notes (HUD) Long-term Debt - HUD Guaranteed Net HUD PHA Contributions Other HUD Contributions Other Contributions Total Contributed Capital Net Investment in Capital Assets Reserved Fund Balance: Fund Balance Reserved for Encumbrances/ Designated Fund Balance	1,439,749
143.1 144 145 146 150 161 168 162 163 164 165 166 167 160 171 172	Allowance for Obsolete Inventory Interprogram Due From Assets Held for Sale Amounts To Be Provided Total Other Current Assets Total Current Assets Non-current Assets: Fixed Assets Land Infrastructure Buildings Furniture, Equipment & Machinery- Dwellings Furniture, Equipment & Machinery - Administration Leasehold Improvements Accumulated Depreciation Construction in Progress Total Fixed Assets - Net of Accumulated Depreciation Notes, Loans, Mortgages Receivable - Non Current Notes, Loans, Mortgages Receivable - Non Current - Past Due	86,411 276,757 600,000 2,758 1,224,173 - 224,450 - (350,792)	300 DEFER 400 EQUIT 501 502 503 504 505 507 508 508.1 509 510	Total Liabilities RED INFLOWS OF RESOURCES Deferred Inflows of Resources - Pension Related Items Y: Investment in General Fixed Assets Contributed Capital Project Notes (HUD) Long-term Debt - HUD Guaranteed Net HUD PHA Contributions Other HUD Contributions Other Contributions Total Contributed Capital Net Investment in Capital Assets Reserved Fund Balance: Fund Balance Reserved for Encumbrances/ Designated Fund Balance Fund Balance Reserved for Capital Activities	1,439,749
143.1 144 145 146 150 161 168 162 163 164 165 166 167 160 171 172 173	Allowance for Obsolete Inventory Interprogram Due From Assets Held for Sale Amounts To Be Provided Total Other Current Assets Total Current Assets Non-current Assets: Fixed Assets Land Infrastructure Buildings Furniture, Equipment & Machinery- Dwellings Furniture, Equipment & Machinery - Administration Leasehold Improvements Accumulated Depreciation Construction in Progress Total Fixed Assets - Net of Accumulated Depreciation Notes, Loans, Mortgages Receivable - Non Current Notes, Loans, Mortgages Receivable - Non Current - Past Due Grants Receivable - Non Current	86,411 276,757 600,000 2,758 1,224,173 - 224,450 - (350,792)	300 DEFER 400 EQUIT 501 502 503 504 505 507 508 508.1	Total Liabilities RED INFLOWS OF RESOURCES Deferred Inflows of Resources - Pension Related Items Y: Investment in General Fixed Assets Contributed Capital Project Notes (HUD) Long-term Debt - HUD Guaranteed Net HUD PHA Contributions Other HUD Contributions Other Contributions Total Contributed Capital Net Investment in Capital Assets Reserved Fund Balance: Fund Balance Reserved for Encumbrances/ Designated Fund Balance	1,439,749
143.1 144 145 146 150 161 168 162 163 164 165 166 167 160 171 172 173 174	Allowance for Obsolete Inventory Interprogram Due From Assets Held for Sale Amounts To Be Provided Total Other Current Assets Total Current Assets Non-current Assets: Fixed Assets Land Infrastructure Buildings Furniture, Equipment & Machinery- Dwellings Furniture, Equipment & Machinery - Administration Leasehold Improvements Accumulated Depreciation Construction in Progress Total Fixed Assets - Net of Accumulated Depreciation Notes, Loans, Mortgages Receivable - Non Current Notes, Loans, Mortgages Receivable - Non Current - Past Due Grants Receivable - Non Current Other Assets	86,411 276,757 600,000 2,758 1,224,173 - 224,450 - (350,792)	300 DEFER 400 EQUIT 501 502 503 504 505 507 508 508.1 509 510 511	Total Liabilities RED INFLOWS OF RESOURCES Deferred Inflows of Resources - Pension Related Items Y: Investment in General Fixed Assets Contributed Capital Project Notes (HUD) Long-term Debt - HUD Guaranteed Net HUD PHA Contributions Other HUD Contributions Other Contributions Total Contributed Capital Net Investment in Capital Assets Reserved Fund Balance: Fund Balance Reserved for Encumbrances/ Designated Fund Balance Fund Balance Reserved for Capital Activities Total Reserved Fund Balance	1,439,749
143.1 144 145 146 150 161 168 162 163 164 165 166 167 160 171 172 173	Allowance for Obsolete Inventory Interprogram Due From Assets Held for Sale Amounts To Be Provided Total Other Current Assets Total Current Assets Non-current Assets: Fixed Assets Land Infrastructure Buildings Furniture, Equipment & Machinery- Dwellings Furniture, Equipment & Machinery - Administration Leasehold Improvements Accumulated Depreciation Construction in Progress Total Fixed Assets - Net of Accumulated Depreciation Notes, Loans, Mortgages Receivable - Non Current Notes, Loans, Mortgages Receivable - Non Current Other Assets Investments in Joint Ventures	86,411 276,757 600,000 2,758 1,224,173 - 224,450 - (350,792) - 1,700,589	300 DEFER 400 EQUIT 501 502 503 504 505 507 508 508.1 509 510 511.1	Total Liabilities RED INFLOWS OF RESOURCES Deferred Inflows of Resources - Pension Related Items Y: Investment in General Fixed Assets Contributed Capital Project Notes (HUD) Long-term Debt - HUD Guaranteed Net HUD PHA Contributions Other HUD Contributions Other Contributions Total Contributed Capital Net Investment in Capital Assets Reserved Fund Balance: Fund Balance Reserved for Encumbrances/ Designated Fund Balance Fund Balance Reserved for Capital Activities Total Reserved Fund Balance Restricted Net Position	1,439,749
143.1 144 145 146 150 161 168 162 163 164 165 166 167 160 171 172 173 174	Allowance for Obsolete Inventory Interprogram Due From Assets Held for Sale Amounts To Be Provided Total Other Current Assets Total Current Assets Non-current Assets: Fixed Assets Land Infrastructure Buildings Furniture, Equipment & Machinery- Dwellings Furniture, Equipment & Machinery - Administration Leasehold Improvements Accumulated Depreciation Construction in Progress Total Fixed Assets - Net of Accumulated Depreciation Notes, Loans, Mortgages Receivable - Non Current Notes, Loans, Mortgages Receivable - Non Current Other Assets Investments in Joint Ventures Total Non-Current Assets	86,411 276,757 600,000 2,758 1,224,173 - 224,450 (350,792) - 1,700,589	300 DEFER 400 EQUIT 501 502 503 504 505 507 508 508.1 509 510 511 511.1 512	Total Liabilities RED INFLOWS OF RESOURCES Deferred Inflows of Resources - Pension Related Items Y: Investment in General Fixed Assets Contributed Capital Project Notes (HUD) Long-term Debt - HUD Guaranteed Net HUD PHA Contributions Other HUD Contributions Other Contributions Total Contributed Capital Net Investment in Capital Assets Reserved Fund Balance: Fund Balance Reserved for Encumbrances/ Designated Fund Balance Fund Balance Reserved Fund Balance Fund Balance Reserved Fund Balance Restricted Net Position Undesignated Fund Balance/Retained Earnings	1,439,749
143.1 144 145 146 150 161 168 162 163 164 165 166 167 160 171 172 173 174 176	Allowance for Obsolete Inventory Interprogram Due From Assets Held for Sale Amounts To Be Provided Total Other Current Assets Total Current Assets Non-current Assets: Fixed Assets Land Infrastructure Buildings Furniture, Equipment & Machinery- Dwellings Furniture, Equipment & Machinery - Administration Leasehold Improvements Accumulated Depreciation Construction in Progress Total Fixed Assets - Net of Accumulated Depreciation Notes, Loans, Mortgages Receivable - Non Current Notes, Loans, Mortgages Receivable - Non Current Other Assets Investments in Joint Ventures Total Non-Current Assets Total Assets	86,411 276,757 600,000 2,758 1,224,173 - 224,450 - (350,792) - 1,700,589	300 DEFER 400 EQUIT 501 502 503 504 505 507 508 508.1 509 510 511.1 512 512.1	Total Liabilities RED INFLOWS OF RESOURCES Deferred Inflows of Resources - Pension Related Items Y: Investment in General Fixed Assets Contributed Capital Project Notes (HUD) Long-term Debt - HUD Guaranteed Net HUD PHA Contributions Other HUD Contributions Other Contributions Total Contributed Capital Net Investment in Capital Assets Reserved Fund Balance: Fund Balance Reserved for Encumbrances/ Designated Fund Balance Fund Balance Reserved Fund Balance Fund Balance Reserved Fund Balance Restricted Net Position Undesignated Fund Balance/Retained Earnings Unrestricted Net Position	1,439,749
143.1 144 145 146 150 161 168 162 163 164 165 166 167 160 171 172 173 174	Allowance for Obsolete Inventory Interprogram Due From Assets Held for Sale Amounts To Be Provided Total Other Current Assets Total Current Assets Non-current Assets: Fixed Assets Land Infrastructure Buildings Furniture, Equipment & Machinery- Dwellings Furniture, Equipment & Machinery - Administration Leasehold Improvements Accumulated Depreciation Construction in Progress Total Fixed Assets - Net of Accumulated Depreciation Notes, Loans, Mortgages Receivable - Non Current Notes, Loans, Mortgages Receivable - Non Current Other Assets Investments in Joint Ventures Total Non-Current Assets	86,411 276,757 600,000 2,758 1,224,173 - 224,450 (350,792) - 1,700,589	300 DEFER 400 EQUIT 501 502 503 504 505 507 508 508.1 509 510 511 511.1 512	Total Liabilities RED INFLOWS OF RESOURCES Deferred Inflows of Resources - Pension Related Items Y: Investment in General Fixed Assets Contributed Capital Project Notes (HUD) Long-term Debt - HUD Guaranteed Net HUD PHA Contributions Other HUD Contributions Other Contributions Total Contributed Capital Net Investment in Capital Assets Reserved Fund Balance: Fund Balance Reserved for Encumbrances/ Designated Fund Balance Fund Balance Reserved Fund Balance Fund Balance Reserved Fund Balance Restricted Net Position Undesignated Fund Balance/Retained Earnings	1,439,749

7/25/2018 9:05 AM

APHA CONSOLIDATED

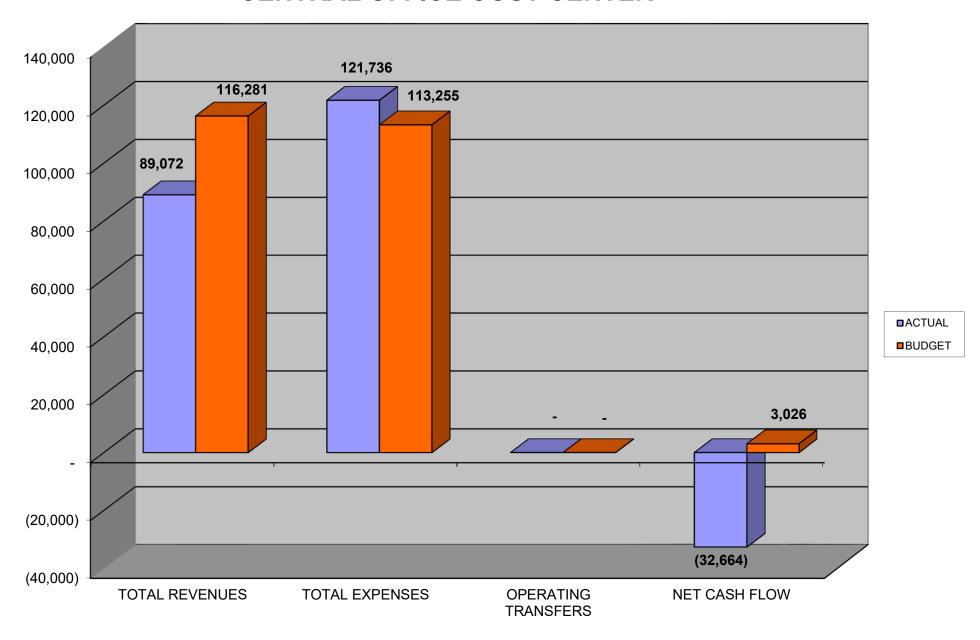
LINE ITEM	ACCT	<u>DESCRIPTION</u>	CURRENT MONTH <u>May-18</u>	CURRENT MONTH BUDGET	<u>DIFF</u>	% OF MTD BUDGET	YEAR TO DATE <u>ACTUAL</u>	YEAR TO DATE BUDGET	<u>DIFF</u>	% OF YTD <u>BUDGET</u>	ANNUAL BUDGET	BUDGET BALANCE REMAINING
REVE	_											
		ATING INCOME										
703	3110	GROSS POTENTIAL RENT	1,259 	1,500 (30)	(242) 30	84% <u>0</u> %	5,066 	7,500 (150)	(2,434) 150	68% <u>0</u> %	18,000 (360)	12,934 (360)
		NET TENANT REVENUE	1,259	1,470	(212)	84%	5,066	7,350	(2,284)	68%	17,640	12,574
	3401	TENANT REVENUE - OTHER	226	574	(348)	39%	2,312	2,871	(558)	81%	6,890	4,578
	3404	TENANT REVENUE - EXCESS UTILITY	-	-	-	-	-	-	` -	-	-	<u>-</u>
	3430	TENANT REVENUE - MAINTENANCE	-	-	-	-	-	-	-	-	-	-
	3450	TENANT REVENUE - LATE CHARGES			<u>-</u>		<u> </u>	<u>-</u>	<u> </u>		<u> </u>	
	3431	NET OPERATING REVENUE	1,485	2,044	(559)	<u>73</u> %	7,379	10,221	(2,842)	<u>72</u> %	24,530	17,151
706		HUD PHA OPERATING GRANT CFP	32,067	32,598	(531)	98%	146,664	162,990	(16,326)	90%	391,176	244,512
708		OTHER GOVERNMENT GRANTS	-	-	-	-	-	-	-	-	-	-
711		INVESTMENT INCOME - UNRESTRICTED	3	14	(11)	22%	13	71	(58)	18%	170	157
		MANAGEMENT FEE INCOME	-	11,291	(11,291)	0%	29,008	56,457	(27,449)	51%	135,497	106,489
		BOOKKEEPING FEE INCOME	-	830	(830)	0%	-	4,148	(4,148)	0%	9,954	9,954
714		ASSET MANAGEMENT FEE INCOME	-	-	-	-	-	-	-	-	-	-
714 715		FRAUD RECOVERY OTHER REVENUE	11,925	- 11,217	708	106%	60,740	56,085	4,655	108%	134,603	73,863
713		INVESTMENT INCOME - RESTRICTED	11,925	38	(32)	15%	29	188	(159)	15%	450	73,603 421
	ОТАІ	REVENUES	45,486	58,032	(12,546)	78%	243,833	290,158	(46,326)	84%	696,380	452,547
		G EXPENDITURES		30,032	(12,040)	10 /0	240,000	230,130	(40,020)	<u>0 7 70</u>	030,300	402,041
		S EXPENDITURES ISTRATIVE										
			44.400	45.440	(4.007)	000/	00.710	77.045	(0.505)	200/	105.015	440.005
			14,436	15,443	(1,007)		68,710	77,215	(8,505)	89%	185,315	116,605
	4182		3,905	5,175	(1,270)	75%	21,105	25,877	(4,772)	82%	62,104	40,999
	41/1	AUDITING FEES	-	542	(542)	0%	884	2,708	(1,824)	33%	6,500	5,616
		MANAGEMENT FEES	-	2,725	(2,725)	0%	8,455	13,627	(5,173)	62%	32,705	24,251
		BOOKKEEPING FEES ADVERTISING & MARKETING	-	126	(126)	0%	-	630	(630)	0%	1,512	1,512
		OFFICE EXPENSE	-	-	-	-	-	-	-	-	-	-
		LEGAL EXPENSE	-	-	-	-	-	-	-	-	-	-
		TRAVEL	_	_	_	_		_		_	_	_
916	4190	OTHER	10,933	3,375	7,558	324%	23,252	16,875	6,377	138%	40,500	17,248
		ADMINISTRATIVE	29,274	27,386	1,888	107%	122,405	136,932	(14,527)	89%	328,636	206,231
		IT SERVICES	23,214	21,300	1,000	107 /6	122,403	130,332	(14,321)	03/0	320,030	200,231
	4210		_	_	_	_	_	_	_	_	_	_
	4222		_	_	_	_		_		_	_	_
			_	8	(8)	<u>0</u> %	3,991	42	3,949	9578%	100	(3,891)
		TENANT SERVICES		8	(8)	<u>0%</u>	3,991	42	3,949	9578%	100	(3,891)
	JTILITI				<u> </u>	<u> </u>	<u> </u>		<u> </u>	00.070		(0,00.7
		WATER	727	698	29	104%	3,015	3,488	(473)	86%	8,372	5,357
	4320		1,167	339	827	344%	3,058	1,696	1,362	180%	4,070	1,012
	4330	NATURAL GAS	16	-	16	-	70	-	70		-	(70)
		SEWER AND OTHER	1,075	1,006	69	<u>107</u> %	4,196	5,030	(834)	83%	12,071	7,875
т	OTAL	UTILITIES	2,984	2,043	942	146%	10,339	10,214	125	101%	24,513	14,174
-						/-	,			,0		

APHA CONSOLIDATED

LINE	ACCT	r	CURRENT MONTH	CURRENT MONTH		% OF MTD	YEAR TO DATE	YEAR TO DATE		% OF YTD	ANNUAL	BUDGET BALANCE
<u>ITEM</u>	# ORDIN	DESCRIPTION IARY MAINT & OPERATIONS	<u>May-18</u>	BUDGET	DIFF	BUDGET	ACTUAL	BUDGET	<u>DIFF</u>	BUDGET	BUDGET	REMAINING
941	4410		2,369	6,186	(3,817)	38%	13,060	30,931	(17,870)	42%	74,234	61,174
945			897	2,551	(1,655)	35%	3,780	12,756	(8,976)	30%	30,615	26,835
943	4420	MATERIALS	2,770	625	2,145	443%	7,854	3,125	4,729	251%	7,500	(354)
		CONTRACT COSTS										
943		GARBAGE & TRASH	692	625	67	111%	2,731	3,125	(394)	87%	7,500	4,769
		COOLING / AIR CONDITIONING	95	200	(105)	48%	905	1,000	(95)	91%	2,400	1,495
		ELEVATOR MAINTENANCE	405	450	37	4000/	- 0.475	- 0.000	400	4000/		- 0.005
		LANDSCAPE & GROUNDS UNIT TURNAROUNDS	495	458	3/	108%	2,475	2,292	183	108%	5,500	3,025
		ELECTRICAL	-	-	-		-	-	-	-	-	-
		PLUMBING	-	83	(83)	0%	-	417	(417)	0%	1,000	1,000
		EXTERMINATION	-	125	(125)	0%	2,272	625	1,647	364%	1,500	(772)
		JANITORIAL	-	-		-	-	-	-	-	-	-
		ROUTINE MAINTENANCE	109	2,875	(2,767)	4%	359	14,375	(14,017)	2%	34,500	34,142
943	4430	OTHER MISCELLANEOUS CONTRACT COSTS					9,692		9,692			(9,692)
		L ORDINARY MAINT & OPER ECTIVE SERVICES	7,426	13,729	(6,303)	<u>54%</u>	43,129	68,645	(25,517)	<u>63%</u>	164,749	121,620
		PROTECTIVE SERVICES CONTRACT COSTS	-	_	-	_	_	_	_	_	_	_
		PROTECTIVE SERVICES OTHER	-	_	-	-	_	_	-	_	_	_
		PROTECTIVE SERVICES								<u> </u>	-	
	INSUR		(16)	1,882	(1.907)	10/	5,338	9,408	(4,070)	E70/	22,579	17 241
		INSURANCE			(1,897)	- <u>1</u> %				<u>57</u> %		17,241
		LINSURANCE EXPENSES	(16)	1,882	(1,897)	<u>-1%</u>	5,338	9,408	(4,070)	<u>57%</u>	22,579	<u>17,241</u>
		RAL EXPENSES	40.400	075	0.045	44000/	10.001	4.075	7.000	0700/	40.500	(4.504)
962	4590	OTHER GENERAL EXPENSES	10,490	875	9,615	1199%	12,061	4,375	7,686	276%	10,500	(1,561)
		COMPENSATED ABSENCES PAYMENTS IN LIEU OF TAXES	-	-	-	-	-	-	-	-	-	-
		BAD DEBTS	-	83	(83)	0%	_	417	(417)	0%	1,000	1,000
		INTEREST EXPENSE	3,010	3,005	4	100%	18,181	15,027	3,155	121%	36,064	17,883
	TOTAL	GENERAL EXPENSES	13,500	3,964	9,536	<u>341%</u>	30,242	19,818	10,424	<u>153%</u>	47,564	17,322
969	TOTAL	OPERATING EXPENDITURES	53,169	49,012	4,157	<u>108%</u>	215,443	245,059	(29,616)	<u>88%</u>	588,141	372,698
970	CASH	FLOW FROM OPERATIONS	(7,684)	9,020	(16,704)	<u>-85%</u>	28,390	45,100	(16,710)	<u>63%</u>	108,239	79,849
	OTHER	R FINANCIAL ITEMS-SOURCES & (USES)										
		OPERATING TRANSFERS IN	-	-	-	-	-	-	-	-	-	-
		OPERATING TRANSFERS OUT	-	-	-	-	-	-	-	-	-	-
		INTER-AMP EXCESS TRANSFER IN INTER AMP EXCESS TRANSFER OUT	-	-	-	-	-	-	-	-	-	-
		TRANSFERS FROM PROGRAM TO AMP	-	-	_		-	-	_		-	-
		GROUND LEASE	_	_	_	_	_	_	_	_	_	_
		HUD GRANTS - CAPITAL CONTRIBUTIONS	-	4,167	(4,167)	0%	_	20,833	(20,833)	0%	50,000	50,000
		DEBT SERVICE PAYMENT - INTEREST	-	-	-	-	-	-		-	-	-
		DEBT SERVICE PAYMENT - PRINCIPAL	-	2,526	(2,526)	0%	-	12,632	(12,632)	0%	30,316	30,316
971	4610	EXTRAORDINARY MAINTENANCE	-	-	-	-	-	-	-	-	-	-
		DEPRECIATION	-	-	-	-	-	-	-	-	-	-
973	4715	HOUSING ASSISTANCE PAYMENTS OTHER ITEMS			<u>-</u>		<u> </u>	<u> </u>	<u>-</u>			<u> </u>
	TOTAL	OTHER EXPENSES		6,693	(6,693)	<u>0%</u>		33,465	(33,465)	<u>0%</u>	80,316	80,316
900	TOTAL	LEXPENDITURES	53,169	55,705	(2,536)	95%	215,443	278,524	(63,081)	77%	668,457	453,014
	DEPRE	ECIATION ADD BACK										
		ASH FLOW	(7,684)	2,327	(10,011)	<u>-330%</u>	28,390	11,635	16,755	<u>244%</u>	27,923	(467)

APHA CONSOLIDATED ACCOUNT DETAIL

LINE ACCT ITEM # DESCRIPTION INCOME	CURRENT MONTH May-18	CURRENT MONTH BUDGET	<u>DIFF</u>	% OF MTD BUDGET	YEAR TO DATE ACTUAL	YEAR TO DATE BUDGET	<u>DIFF</u>	% OF YTD <u>BUDGET</u>	ANNUAL BUDGET	BUDGET BALANCE REMAINING
HUD PHA GRANTS										
3401 CAPITAL FUND REVENUE - SOFT COSTS	-	-	-	-	-	-	-	-	-	-
3401.1 CFP CAPITAL EXPENDITURES	-	-	-	-	-	-	-	-	-	-
3410 SECTION 8 HAP INCOME	32,067	32,598	(531)	98%	146,664	162,990	(16,326)	90%	391,176	244,512
3410.1 ADMINISTRATIVE FEES EARNED	-	-	-	-	-	-	-	-	-	-
3410.2 PORT IN ADMINISTRATIVE FEES EARNED										- <u>-</u>
TOTAL HUD PHA GRANTS	<u>32,067</u>	<u>32,598</u>	<u>(531)</u>	<u>98%</u>	<u>146,664</u>	<u>162,990</u>	<u>(16,326)</u>	<u>90%</u>	<u>391,176</u>	<u>244,512</u>
EXPENSES										
ADMINISTRATIVE OFFICE EXPENSES										
4130 LEGAL	10	417	(407)	2%	103	2,083	(1,981)	5%	5,000	4,898
4140 STAFF TRAINING	-	500	(500)	0%	496	2,500	(2,004)	20%	6,000	5,504
4150 TRAVEL	1,008	208	800	484%	1,990	1,042	948	191%	2,500	510
4170 ACCOUNTING	-	400	(400)	0%	3	2,000	(1,997)	0%	4,800	4,797
4190 SUNDRY	4,154	600	3,554	692%	10,132	3,000	7,132	338%	7,200	(2,932)
4190.2 TELEPHONE/COMMUNICATIONS	1,035	375	660	276%	4,355	1,875	2,480	232%	4,500	145
4190.3 POSTAGE	2,063	179	1,884	1151%	2,701	896	1,805	301%	2,150	(551)
4190 OFFICE SUPPLIES	-	542	(542)	0%	-	2,708	(2,708)	0%	6,500	6,500
4190 CONTRACT COST-COPIER/SECURITY	90	-	90	-	387	-	387	-	-	(387)
4190 EVICTION COST		17	(17)	0%	-	83	(83)	0%	200	200
4190.9 CONTRACT COST - ADMIN	2,574	138	2,436	<u>1872</u> %	3,086	688	2,399	<u>449</u> %	1,650	(1,436)
TOTAL ADMINISTRATIVE	<u>10,933</u>	<u>3,375</u>	<u>7,558</u>	<u>324%</u>	23,252	<u>16,875</u>	<u>6,377</u>	<u>138%</u>	<u>40,500</u>	<u>17,248</u>
TOTAL GENERAL EXPENSES										
4590 OTHER GENERAL EXPENSE	10,490	875	9,615	1199%	12,061	4,375	7,686	276%	10,500	(1,561)
4590 FSS CONTRIBUTIONS	-	-	-	-	-	-	-	-	-	-
4590.5 ASSET MANAGEMENT FEE	-	-	-	-	-	-	-	-	-	-
4590.6 OTHER FEES										
TOTAL OTHER GENERAL EXPENSES	<u>10,490</u>	<u>875</u>	<u>9,615</u>	<u>1199%</u>	<u>12,061</u>	<u>4,375</u>	<u>7,686</u>	<u>276%</u>	<u>10,500</u>	<u>(1,561)</u>



COCC - STATEMENT OF NET POSITION

ASSET	<u>'S</u>		LIABIL	ITIES_	
<u> </u>	Current Assets:		<u> </u>	Current Liabilities:	
	<u>Cash</u>		311	Bank Overdraft	-
111	Unrestricted	69,142	312	Accounts Payable <= 90 Days	1,554
115	Cash - Restricted for Payment of Current Liabilities	-	313	Accounts payable >90 Days Past Due	-
112	Cash - Restricted Mod and Development	-	321	Accrued Wage/Payroll Taxes Payable	-
113	Cash - Other restricted	2,497	322	Accrued Compensated Absences - Current Portion	-
114	Cash - Tenant Security Deposits	· -	324	Accrued Contingency Liability	-
100	Total Cash	71,639	325	Accrued Interest Payable	-
	Receivables	<u> </u>	331	Accounts Payable - HUD PHA Programs	-
121	Accounts Receivable - PHA Projects	_	332	Accounts Payable - PHA Projects	-
122	Accounts Receivable - HUD Other Projects	_	333	Accounts Payable - Other Government	-
124	Accounts Receivable - Other Government	49,644	341	Tenant Security Deposits	-
125	Accounts Receivable - Miscellaneous	-	342	Unearned Revenue	-
126	Accounts Receivable - Tenants Dwelling Rents	-	343	Current Portion of Long-term Debt - Capital Projects	-
126.1	Allowance for Doubtful Accounts - Dwelling Rents	_	344	Current Portion of Long-term Debt - Operating Borrowings	-
126.2	Allowance for Doubtful Accounts - Other	_	348	Loan Liability - Current	_
127	Notes and Mortgages Receivable - Current	_	345	Other Current Liabilities	_
128	Fraud Recovery	_	346	Accrued Liabilities - Other	_
128.1	Allowance for Doubtful Accounts - Fraud	_	347	Interprogram Due To	_
129	Accrued Interest Receivable	_	310	Total Current Liabilities	1,554
120	Total Receivables - Net of Allowances for doubtful accts	49,644	010	Non-current Liabilities:	1,004
120	Total Necelvables - Net of Allowalices for doubtful accts		351	Long-term Debt, Net of Current - Capital Projects	
131	Investments - Unrestricted		352	Net Pension Liability & OPEB	-
135	Investments - Onlestricted Investments - Restricted for Payments of Current Liabilities	-	354		14,343
132	·	-	355	Accrued Compensated Absences - Non Current	14,343
142	Investments - Restricted	-	353	Loan Liability - Non Current	2.407
	Prepaid Expenses and Other Assets	-	350	Noncurrent Liabilities - Other Total Noncurrent Liabilities	2,497 16,840
143	Inventories	-			
143.1	Allowance for Obsolete Inventory	-	300	Total Liabilities	18,394
143.1 144	Allowance for Obsolete Inventory Interprogram Due From	-	300 DEFER	Total Liabilities RED INFLOWS OF RESOURCES	
143.1 144 145	Allowance for Obsolete Inventory Interprogram Due From Assets Held for Sale	- - -	300 <u>DEFER</u> 400	Total Liabilities RED INFLOWS OF RESOURCES Deferred Inflows of Resources - Pension Related Items	
143.1 144	Allowance for Obsolete Inventory Interprogram Due From Assets Held for Sale Amounts To Be Provided		300 <u>DEFER</u> 400 <u>EQUIT</u>	Total Liabilities RED INFLOWS OF RESOURCES Deferred Inflows of Resources - Pension Related Items Y:	
143.1 144 145 146	Allowance for Obsolete Inventory Interprogram Due From Assets Held for Sale Amounts To Be Provided Total Other Current Assets	<u>-</u>	300 <u>DEFER</u> 400	Total Liabilities RED INFLOWS OF RESOURCES Deferred Inflows of Resources - Pension Related Items Y: Investment in General Fixed Assets	
143.1 144 145	Allowance for Obsolete Inventory Interprogram Due From Assets Held for Sale Amounts To Be Provided Total Other Current Assets Total Current Assets		300 <u>DEFER</u> 400 <u>EQUIT</u> 501	Total Liabilities RED INFLOWS OF RESOURCES Deferred Inflows of Resources - Pension Related Items Y: Investment in General Fixed Assets Contributed Capital	
143.1 144 145 146	Allowance for Obsolete Inventory Interprogram Due From Assets Held for Sale Amounts To Be Provided Total Other Current Assets Total Current Assets Non-current Assets:	<u>-</u>	300 <u>DEFER</u> 400 <u>EQUIT</u> 501	Total Liabilities RED INFLOWS OF RESOURCES Deferred Inflows of Resources - Pension Related Items Y: Investment in General Fixed Assets Contributed Capital Project Notes (HUD)	
143.1 144 145 146 150	Allowance for Obsolete Inventory Interprogram Due From Assets Held for Sale Amounts To Be Provided Total Other Current Assets Total Current Assets Non-current Assets: Fixed Assets	121,284	300 DEFER 400 EQUIT 501 502 503	Total Liabilities RED INFLOWS OF RESOURCES Deferred Inflows of Resources - Pension Related Items Y: Investment in General Fixed Assets Contributed Capital Project Notes (HUD) Long-term Debt - HUD Guaranteed	
143.1 144 145 146 150	Allowance for Obsolete Inventory Interprogram Due From Assets Held for Sale Amounts To Be Provided Total Other Current Assets Total Current Assets Non-current Assets: Fixed Assets Land	121,284 500,000	300 DEFER 400 EQUIT 501 502 503 504	Total Liabilities RED INFLOWS OF RESOURCES Deferred Inflows of Resources - Pension Related Items Y: Investment in General Fixed Assets Contributed Capital Project Notes (HUD) Long-term Debt - HUD Guaranteed Net HUD PHA Contributions	
143.1 144 145 146 150 161 168	Allowance for Obsolete Inventory Interprogram Due From Assets Held for Sale Amounts To Be Provided Total Other Current Assets Total Current Assets Fixed Assets Land Infrastructure	500,000 2,758	300 DEFER 400 EQUIT 501 502 503 504 505	Total Liabilities RED INFLOWS OF RESOURCES Deferred Inflows of Resources - Pension Related Items Y: Investment in General Fixed Assets Contributed Capital Project Notes (HUD) Long-term Debt - HUD Guaranteed Net HUD PHA Contributions Other HUD Contributions	
143.1 144 145 146 150 161 168 162	Allowance for Obsolete Inventory Interprogram Due From Assets Held for Sale Amounts To Be Provided Total Other Current Assets Total Current Assets Non-current Assets: Fixed Assets Land Infrastructure Buildings	121,284 500,000	300 DEFER 400 EQUIT 501 502 503 504 505 507	Total Liabilities RED INFLOWS OF RESOURCES Deferred Inflows of Resources - Pension Related Items Y: Investment in General Fixed Assets Contributed Capital Project Notes (HUD) Long-term Debt - HUD Guaranteed Net HUD PHA Contributions Other HUD Contributions Other Contributions	
143.1 144 145 146 150 161 168 162 163	Allowance for Obsolete Inventory Interprogram Due From Assets Held for Sale Amounts To Be Provided Total Other Current Assets Total Current Assets Non-current Assets: Fixed Assets Land Infrastructure Buildings Furniture, Equipment & Machinery- Dwellings	500,000 2,758 43,659	300 DEFER 400 EQUIT 501 502 503 504 505	Total Liabilities RED INFLOWS OF RESOURCES Deferred Inflows of Resources - Pension Related Items Y: Investment in General Fixed Assets Contributed Capital Project Notes (HUD) Long-term Debt - HUD Guaranteed Net HUD PHA Contributions Other HUD Contributions	
143.1 144 145 146 150 161 168 162 163 164	Allowance for Obsolete Inventory Interprogram Due From Assets Held for Sale Amounts To Be Provided Total Other Current Assets Total Current Assets Non-current Assets: Fixed Assets Land Infrastructure Buildings Furniture, Equipment & Machinery- Dwellings Furniture, Equipment & Machinery - Administration	500,000 2,758	300 DEFER 400 EQUIT 501 502 503 504 505 507 508	Total Liabilities RED INFLOWS OF RESOURCES Deferred Inflows of Resources - Pension Related Items Y: Investment in General Fixed Assets Contributed Capital Project Notes (HUD) Long-term Debt - HUD Guaranteed Net HUD PHA Contributions Other HUD Contributions Other Contributions Total Contributed Capital	18,394 - - - - - - -
143.1 144 145 146 150 161 168 162 163 164 165	Allowance for Obsolete Inventory Interprogram Due From Assets Held for Sale Amounts To Be Provided Total Other Current Assets Total Current Assets Non-current Assets: Fixed Assets Land Infrastructure Buildings Furniture, Equipment & Machinery- Dwellings Furniture, Equipment & Machinery - Administration Leasehold Improvements	500,000 2,758 43,659 - 176,236	300 DEFER 400 EQUIT 501 502 503 504 505 507	Total Liabilities RED INFLOWS OF RESOURCES Deferred Inflows of Resources - Pension Related Items Y: Investment in General Fixed Assets Contributed Capital Project Notes (HUD) Long-term Debt - HUD Guaranteed Net HUD PHA Contributions Other HUD Contributions Other Contributions	
143.1 144 145 146 150 161 168 162 163 164 165 166	Allowance for Obsolete Inventory Interprogram Due From Assets Held for Sale Amounts To Be Provided Total Other Current Assets Total Current Assets Non-current Assets: Fixed Assets Land Infrastructure Buildings Furniture, Equipment & Machinery- Dwellings Furniture, Equipment & Machinery - Administration Leasehold Improvements Accumulated Depreciation	500,000 2,758 43,659	300 DEFER 400 EQUIT 501 502 503 504 505 507 508	Total Liabilities RED INFLOWS OF RESOURCES Deferred Inflows of Resources - Pension Related Items Y: Investment in General Fixed Assets Contributed Capital Project Notes (HUD) Long-term Debt - HUD Guaranteed Net HUD PHA Contributions Other HUD Contributions Other Contributions Total Contributed Capital Net Investment in Capital Assets	18,394 - - - - - - -
143.1 144 145 146 150 161 168 162 163 164 165	Allowance for Obsolete Inventory Interprogram Due From Assets Held for Sale Amounts To Be Provided Total Other Current Assets Total Current Assets Non-current Assets: Fixed Assets Land Infrastructure Buildings Furniture, Equipment & Machinery- Dwellings Furniture, Equipment & Machinery - Administration Leasehold Improvements	500,000 2,758 43,659 - 176,236 - (34,134)	300 DEFER 400 EQUIT 501 502 503 504 505 507 508 508.1	Total Liabilities RED INFLOWS OF RESOURCES Deferred Inflows of Resources - Pension Related Items Y: Investment in General Fixed Assets Contributed Capital Project Notes (HUD) Long-term Debt - HUD Guaranteed Net HUD PHA Contributions Other HUD Contributions Other Contributions Total Contributed Capital Net Investment in Capital Assets Reserved Fund Balance:	18,394 - - - - - - -
143.1 144 145 146 150 161 168 162 163 164 165 166 167 160	Allowance for Obsolete Inventory Interprogram Due From Assets Held for Sale Amounts To Be Provided Total Other Current Assets Total Current Assets Non-current Assets: Fixed Assets Land Infrastructure Buildings Furniture, Equipment & Machinery- Dwellings Furniture, Equipment & Machinery - Administration Leasehold Improvements Accumulated Depreciation	500,000 2,758 43,659 - 176,236	300 DEFER 400 EQUIT 501 502 503 504 505 507 508	Total Liabilities RED INFLOWS OF RESOURCES Deferred Inflows of Resources - Pension Related Items Y: Investment in General Fixed Assets Contributed Capital Project Notes (HUD) Long-term Debt - HUD Guaranteed Net HUD PHA Contributions Other HUD Contributions Other Contributions Total Contributed Capital Net Investment in Capital Assets	18,394 - - - - - - -
143.1 144 145 146 150 161 168 162 163 164 165 166 167	Allowance for Obsolete Inventory Interprogram Due From Assets Held for Sale Amounts To Be Provided Total Other Current Assets Total Current Assets Non-current Assets: Fixed Assets Land Infrastructure Buildings Furniture, Equipment & Machinery- Dwellings Furniture, Equipment & Machinery - Administration Leasehold Improvements Accumulated Depreciation Construction in Progress	500,000 2,758 43,659 - 176,236 - (34,134)	300 DEFER 400 EQUIT 501 502 503 504 505 507 508 508.1	Total Liabilities RED INFLOWS OF RESOURCES Deferred Inflows of Resources - Pension Related Items Y: Investment in General Fixed Assets Contributed Capital Project Notes (HUD) Long-term Debt - HUD Guaranteed Net HUD PHA Contributions Other HUD Contributions Other Contributions Total Contributed Capital Net Investment in Capital Assets Reserved Fund Balance:	18,394 - - - - - - -
143.1 144 145 146 150 161 168 162 163 164 165 166 167 160 171 172	Allowance for Obsolete Inventory Interprogram Due From Assets Held for Sale Amounts To Be Provided Total Other Current Assets Total Current Assets Non-current Assets: Fixed Assets Land Infrastructure Buildings Furniture, Equipment & Machinery- Dwellings Furniture, Equipment & Machinery - Administration Leasehold Improvements Accumulated Depreciation Construction in Progress Total Fixed Assets - Net of Accumulated Depreciation	500,000 2,758 43,659 - 176,236 - (34,134)	300 DEFER 400 EQUIT: 501 502 503 504 505 507 508 508.1 509 510	Total Liabilities RED INFLOWS OF RESOURCES Deferred Inflows of Resources - Pension Related Items Y: Investment in General Fixed Assets Contributed Capital Project Notes (HUD) Long-term Debt - HUD Guaranteed Net HUD PHA Contributions Other HUD Contributions Other Contributions Total Contributed Capital Net Investment in Capital Assets Reserved Fund Balance: Fund Balance Reserved for Encumbrances/	18,394 - - - - - - -
143.1 144 145 146 150 161 168 162 163 164 165 166 167 160 171	Allowance for Obsolete Inventory Interprogram Due From Assets Held for Sale Amounts To Be Provided Total Other Current Assets Total Current Assets Non-current Assets: Fixed Assets Land Infrastructure Buildings Furniture, Equipment & Machinery- Dwellings Furniture, Equipment & Machinery - Administration Leasehold Improvements Accumulated Depreciation Construction in Progress Total Fixed Assets - Net of Accumulated Depreciation Notes, Loans, Mortgages Receivable - Non Current	500,000 2,758 43,659 - 176,236 - (34,134)	300 DEFER 400 EQUIT 501 502 503 504 505 507 508 508.1	Total Liabilities RED INFLOWS OF RESOURCES Deferred Inflows of Resources - Pension Related Items Y: Investment in General Fixed Assets Contributed Capital Project Notes (HUD) Long-term Debt - HUD Guaranteed Net HUD PHA Contributions Other HUD Contributions Other Contributions Total Contributed Capital Net Investment in Capital Assets Reserved Fund Balance: Fund Balance Reserved for Encumbrances/ Designated Fund Balance	18,394 - - - - - - -
143.1 144 145 146 150 161 168 162 163 164 165 166 167 160 171 172	Allowance for Obsolete Inventory Interprogram Due From Assets Held for Sale Amounts To Be Provided Total Other Current Assets Total Current Assets Non-current Assets: Fixed Assets Land Infrastructure Buildings Furniture, Equipment & Machinery- Dwellings Furniture, Equipment & Machinery - Administration Leasehold Improvements Accumulated Depreciation Construction in Progress Total Fixed Assets - Net of Accumulated Depreciation Notes, Loans, Mortgages Receivable - Non Current Notes, Loans, Mortgages Receivable - Non Current - Past Due	500,000 2,758 43,659 - 176,236 - (34,134) - 688,519	300 DEFER 400 EQUIT: 501 502 503 504 505 507 508 508.1 509 510	Total Liabilities RED INFLOWS OF RESOURCES Deferred Inflows of Resources - Pension Related Items Y: Investment in General Fixed Assets Contributed Capital Project Notes (HUD) Long-term Debt - HUD Guaranteed Net HUD PHA Contributions Other HUD Contributions Other Contributions Total Contributed Capital Net Investment in Capital Assets Reserved Fund Balance: Fund Balance Reserved for Encumbrances/ Designated Fund Balance Fund Balance Reserved for Capital Activities	18,394
143.1 144 145 146 150 161 168 162 163 164 165 166 167 160 171 172 173	Allowance for Obsolete Inventory Interprogram Due From Assets Held for Sale Amounts To Be Provided Total Other Current Assets Total Current Assets Non-current Assets: Fixed Assets Land Infrastructure Buildings Furniture, Equipment & Machinery- Dwellings Furniture, Equipment & Machinery - Administration Leasehold Improvements Accumulated Depreciation Construction in Progress Total Fixed Assets - Net of Accumulated Depreciation Notes, Loans, Mortgages Receivable - Non Current Notes, Loans, Mortgages Receivable - Non Current - Past Due Grants Receivable - Non Current	500,000 2,758 43,659 - 176,236 - (34,134) - 688,519	300 DEFER 400 EQUIT: 501 502 503 504 505 507 508 508.1 509 510	Total Liabilities RED INFLOWS OF RESOURCES Deferred Inflows of Resources - Pension Related Items Y: Investment in General Fixed Assets Contributed Capital Project Notes (HUD) Long-term Debt - HUD Guaranteed Net HUD PHA Contributions Other HUD Contributions Other Contributions Total Contributed Capital Net Investment in Capital Assets Reserved Fund Balance: Fund Balance Reserved for Encumbrances/ Designated Fund Balance Fund Balance Reserved for Capital Activities	18,394 - - - - - - -
143.1 144 145 146 150 161 168 162 163 164 165 166 167 160 171 172 173 174	Allowance for Obsolete Inventory Interprogram Due From Assets Held for Sale Amounts To Be Provided Total Other Current Assets Total Current Assets Non-current Assets: Fixed Assets Land Infrastructure Buildings Furniture, Equipment & Machinery- Dwellings Furniture, Equipment & Machinery - Administration Leasehold Improvements Accumulated Depreciation Construction in Progress Total Fixed Assets - Net of Accumulated Depreciation Notes, Loans, Mortgages Receivable - Non Current Notes, Loans, Mortgages Receivable - Non Current Other Assets	500,000 2,758 43,659 - 176,236 - (34,134) - 688,519	300 DEFER 400 EQUIT: 501 502 503 504 505 507 508 508.1 509 510 511	Total Liabilities RED INFLOWS OF RESOURCES Deferred Inflows of Resources - Pension Related Items Y: Investment in General Fixed Assets Contributed Capital Project Notes (HUD) Long-term Debt - HUD Guaranteed Net HUD PHA Contributions Other HUD Contributions Other Contributions Total Contributed Capital Net Investment in Capital Assets Reserved Fund Balance: Fund Balance Reserved for Encumbrances/ Designated Fund Balance Fund Balance Reserved for Capital Activities Total Reserved Fund Balance	18,394 - - - - - - -
143.1 144 145 146 150 161 168 162 163 164 165 166 167 160 171 172 173 174	Allowance for Obsolete Inventory Interprogram Due From Assets Held for Sale Amounts To Be Provided Total Other Current Assets Total Current Assets Non-current Assets: Fixed Assets Land Infrastructure Buildings Furniture, Equipment & Machinery- Dwellings Furniture, Equipment & Machinery - Administration Leasehold Improvements Accumulated Depreciation Construction in Progress Total Fixed Assets - Net of Accumulated Depreciation Notes, Loans, Mortgages Receivable - Non Current Notes, Loans, Mortgages Receivable - Non Current - Past Due Grants Receivable - Non Current Other Assets Investments in Joint Ventures	500,000 2,758 43,659 - 176,236 - (34,134) - 688,519	300 DEFER 400 EQUIT 501 502 503 504 505 507 508 508.1 509 510 511.1	Total Liabilities RED INFLOWS OF RESOURCES Deferred Inflows of Resources - Pension Related Items Y: Investment in General Fixed Assets Contributed Capital Project Notes (HUD) Long-term Debt - HUD Guaranteed Net HUD PHA Contributions Other HUD Contributions Other Contributions Total Contributed Capital Net Investment in Capital Assets Reserved Fund Balance: Fund Balance Reserved for Encumbrances/ Designated Fund Balance Fund Balance Reserved for Capital Activities Total Reserved Fund Balance Restricted Net Position	18,394 - - - - - - -
143.1 144 145 146 150 161 168 162 163 164 165 166 167 160 171 172 173 174	Allowance for Obsolete Inventory Interprogram Due From Assets Held for Sale Amounts To Be Provided Total Other Current Assets Total Current Assets Non-current Assets: Fixed Assets Land Infrastructure Buildings Furniture, Equipment & Machinery- Dwellings Furniture, Equipment & Machinery - Administration Leasehold Improvements Accumulated Depreciation Construction in Progress Total Fixed Assets - Net of Accumulated Depreciation Notes, Loans, Mortgages Receivable - Non Current Notes, Loans, Mortgages Receivable - Non Current - Past Due Grants Receivable - Non Current Other Assets Investments in Joint Ventures	500,000 2,758 43,659 - 176,236 - (34,134) - 688,519	300 DEFER 400 EQUIT 501 502 503 504 505 507 508 508.1 509 510 511 511.1 512	Total Liabilities RED INFLOWS OF RESOURCES Deferred Inflows of Resources - Pension Related Items Y: Investment in General Fixed Assets Contributed Capital Project Notes (HUD) Long-term Debt - HUD Guaranteed Net HUD PHA Contributions Other HUD Contributions Other Contributions Total Contributed Capital Net Investment in Capital Assets Reserved Fund Balance: Fund Balance Reserved for Encumbrances/ Designated Fund Balance Fund Balance Reserved Fund Balance Fund Balance Reserved Fund Balance Restricted Net Position Undesignated Fund Balance/Retained Earnings	18,394
143.1 144 145 146 150 161 168 162 163 164 165 166 167 160 171 172 173 174 176	Allowance for Obsolete Inventory Interprogram Due From Assets Held for Sale Amounts To Be Provided Total Other Current Assets Total Current Assets Non-current Assets: Fixed Assets Land Infrastructure Buildings Furniture, Equipment & Machinery- Dwellings Furniture, Equipment & Machinery - Administration Leasehold Improvements Accumulated Depreciation Construction in Progress Total Fixed Assets - Net of Accumulated Depreciation Notes, Loans, Mortgages Receivable - Non Current Notes, Loans, Mortgages Receivable - Non Current - Past Due Grants Receivable - Non Current Other Assets Investments in Joint Ventures Total Non-Current Assets Total Assets	500,000 2,758 43,659 - 176,236 - (34,134) - 688,519	300 DEFER 400 EQUIT 501 502 503 504 505 507 508 508.1 509 510 511 511.1 512 512.1	Total Liabilities RED INFLOWS OF RESOURCES Deferred Inflows of Resources - Pension Related Items Y: Investment in General Fixed Assets Contributed Capital Project Notes (HUD) Long-term Debt - HUD Guaranteed Net HUD PHA Contributions Other HUD Contributions Other Contributions Total Contributed Capital Net Investment in Capital Assets Reserved Fund Balance: Fund Balance Reserved for Encumbrances/ Designated Fund Balance Fund Balance Reserved Fund Balance Fund Balance Reserved Fund Balance Restricted Net Position Undesignated Fund Balance/Retained Earnings Unrestricted Net Position	18,394

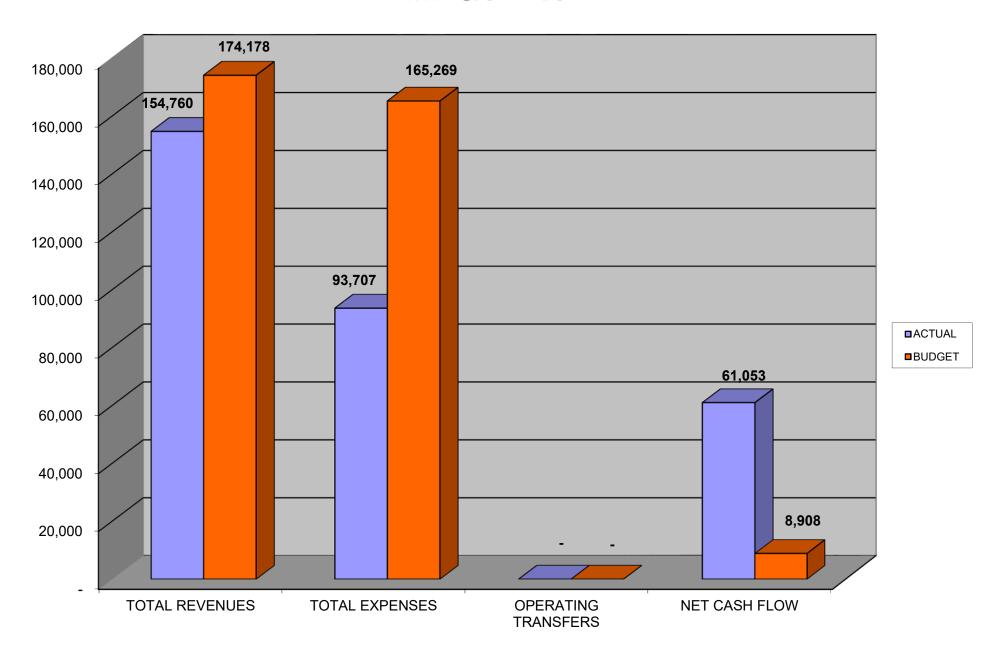
7/25/2018 9:05 AM

ITEM	ACCT	DESCRIPTION	CURRENT MONTH <u>May-18</u>	CURRENT MONTH BUDGET	<u>DIFF</u>	% OF MTD BUDGET	YEAR TO DATE ACTUAL	YEAR TO DATE BUDGET	<u>DIFF</u>	% OF YTD <u>BUDGET</u>	ANNUAL BUDGET	BUDGET BALANCE REMAINING
REVE	_	TING INCOME										
		GROSS POTENTIAL RENT	_	_	_	_	_	_	_		_	_
704		LESS: VACANCY LOSS	-	_	_	_	-	-	_	_	_	-
		NET TENANT REVENUE				<u>0%</u>				0%		
	3110	TENANT REVENUE - OTHER				<u>U 70</u>				<u>0 70</u>		
		TENANT REVENUE - EXCESS UTILITY	_	_	_	_	_	_	_	_	_	_
	3690	TENANT REVENUE - MAINTENANCE	-	_	-	_	-	_	_	-	_	_
703	3431	NET OPERATING REVENUE							_			
706		HUD PHA OPERATING GRANT CFP / S8							_			
708		OTHER GOVERNMENT GRANTS	-	_	_	_	_	-	_	-	_	_
711		INVESTMENT INCOME - UNRESTRICTED	-	10	(10)	0%	-	50	(50)	0%	120	120
		MANAGEMENT FEE INCOME	-	11,291	(11,291)	0%	29,008	56,457	(27,449)	51%	135,497	106,489
		BOOKKEEPING FEE INCOME	-	830	(830)	0%	-	4,148	(4,148)	0%	9,954	9,954
		ASSET MANAGEMENT FEE INCOME	-	-	-	-	-	-	-	-	-	-
714		FRAUD RECOVERY	-	-	-	-	-	-	-	-	-	-
715		OTHER REVENUE	11,925	11,125	800	107%	60,064	55,626	4,438	108%	133,503	73,439
720		INVESTMENT INCOME - RESTRICTED	<u>-</u>									
		REVENUES	<u>11,925</u>	23,256	(11,331)	<u>51%</u>	89,072	116,281	(27,209)	<u>77%</u>	279,074	190,002
		G EXPENDITURES										
		ISTRATIVE										
		ADMINISTRATIVE SALARIES	13,784	14,314	(530)		65,197	71,569	(6,372)	91%	171,765	106,568
912		EBC - ADMIN	3,730	4,623	(893)		19,910	23,116	(3,206)	86%	55,478	35,568
	41/1	AUDITING FEES	-	167	(167)	0%	-	833	(833)	0%	2,000	2,000
		MANAGEMENT FEES	-	-	-	-	-	-	-	-	-	-
		BOOKKEEPING FEES ADVERTISING & MARKETING	-	-	-	-	-	-	-	-	-	-
		OFFICE EXPENSE	-	-	-	-	-	-	-	-	-	_
		LEGAL EXPENSE		_	_	_	_				_	
		TRAVEL	_	_	_	_	_	_	_	_	_	_
916	4190	OTHER	9,470	2,067	7,404	<u>458</u> %	20,874	10,333	10,541	202%	24,800	3,926
		ADMINISTRATIVE	26,984	21,170	5,814	127%	105,981	105,851	130	100%	254,043	148,062
		T SERVICES	20,004	21,170	0,014	127 /0	100,001	100,001	100	100 /0	204,040	140,002
921		SALARIES	_	_	_	_	_	_	_	_	_	_
923		EBC - TNT SVCS	_	_	_	_	_	_	_	_	_	_
		OTHER	-	_	_	_	-	_	-	-	_	-
	TOTAL	TENANT SERVICES								_	_	
	UTILITI					_				_		
		WATER	25	21	4	118%	22	104	(83)	21%	250	228
932	4320	ELECTRICITY	720	42	679	1728%	1,633	208	1,425	784%	500	(1,133)
933	4330	NATURAL GAS	16	-	16	-	70	-	70	-	-	(70)
938	4390	SEWER AND OTHER	40	42	(1)	<u>97</u> %	40	208	(168)	<u>19</u> %	500	460
	TOTAL	UTILITIES	<u>801</u>	104	697	<u>769%</u>	1,765	<u>521</u>	1,244	<u>339%</u>	1,250	<u>(515)</u>

LINE	ACCT		CURRENT MONTH	CURRENT MONTH		% OF MTD	YEAR TO DATE	YEAR TO DATE		% OF YTD	ANNUAL	BUDGET BALANCE
<u>ITEM</u>	# OPDIN	DESCRIPTION ARY MAINT & OPERATIONS	<u>May-18</u>	BUDGET	DIFF	BUDGET	ACTUAL	BUDGET	<u>DIFF</u>	BUDGET	BUDGET	REMAINING
941			_	_	_	_	_	_	_	_	_	_
945		EMPLOYEE BENEFITS - MAINTENANCE	_	_	_	_	-	_	_	_	-	_
943			896	-	896	_	1,576	_	1,576	_	-	(1,576)
		CONTRACT COSTS					,-		,-		-	(//
943		GARBAGE & TRASH	50	-	50	-	50	-	50	-	-	(50)
		COOLING / AIR CONDITIONING	-	-	-	-	-	-	-	-	-	-
		ELEVATOR MAINTENANCE	-	-	-	-	-	-	-	-	-	-
		LANDSCAPE & GROUNDS	-	-	-	-	-	-	-	-	-	-
		UNIT TURNAROUNDS	-	-	-	-	-	-	-	-	-	-
		ELECTRICAL	-	-	-	-	-	-	-	-	-	-
		PLUMBING	-	-	-	-	-	-	-	-	-	-
		EXTERMINATION	-	-	-	-	-	-	-	-	-	-
		JANITORIAL ROUTINE MAINTENANCE	109	-	109	-	359	-	359	-	-	(359)
943	4430	OTHER MISCELLANEOUS CONTRACT COSTS	109	_	109	-	339	-	339	_	_	(339)
			1,054		1,054		1,985		1,985			(4.005)
		. ORDINARY MAINT & OPER ECTIVE SERVICES	1,054		1,054	=	1,303		1,300	=		(1,985)
		PROTECTIVE SERVICES CONTRACT COSTS	_	_	_	_	_	_	_	_	_	_
	4400	PROTECTIVE SERVICES OTHER	_	_	_	_	_	_	_	_	_	_
	TOTAL	PROTECTIVE SERVICES										
	INSUR					=				=		
961		INSURANCE	_	543	(543)	<u>0</u> %	_	2,716	(2,716)	<u>0</u> %	6,518	6,518
		INSURANCE EXPENSES		543	(543)	<u>0%</u>		2,716	(2,716)	<u>0%</u>	6,518	6,518
303		RAL EXPENSES			(040)	<u>U 70</u>		2,710	(2,7 10)	<u>0 70</u>	0,010	0,010
962			10,490	833	9,657	1259%	12,006	4,167	7,839	288%	10,000	(2,006)
302	4000	COMPENSATED ABSENCES	10,430	-	3,007	120070	12,000	4,107	7,005	20070	10,000	(2,000)
		PAYMENTS IN LIEU OF TAXES	_	_	_	_	-	_	_	_	_	_
		BAD DEBTS	-	-	-	_	-	-	-	_	-	_
		INTEREST EXPENSE										<u>-</u>
	TOTAL	GENERAL EXPENSES	10,490	833	9,657	<u>1259</u> %	12,006	4,167	7,839	<u>288</u> %	10,000	(2,006)
969	TOTAL	OPERATING EXPENDITURES	39,330	22,651	16,679	<u>174%</u>	121,736	113,255	<u>8,481</u>	<u>107%</u>	271,811	150,075
970	CASH	FLOW FROM OPERATIONS	(27,405)	605	(28,010)	<u>-4528%</u>	(32,664)	3,026	(35,690)	<u>-1079%</u>	7,263	39,927
	OTHER	R FINANCIAL ITEMS-SOURCES & (USES)										
		OPERATING TRANSFERS IN	-	-	-	-	-	-	-	-	-	-
		OPERATING TRANSFERS OUT	-	-	-	-	-	-	-	-	-	-
		INTER-AMP EXCESS TRANSFER IN	-	-	-	-	-	-	-	-	-	-
		INTER AMP EXCESS TRANSFER OUT	-	-	-	-	-	-	-	-	-	-
		TRANSFERS FROM PROGRAM TO AMP GROUND LEASE	-	-	-	-	-	-	-	-	-	-
		HUD GRANTS - CAPITAL CONTRIBUTIONS	-	-	-	-	-	_	_	_	-	_
		DEBT SERVICE PAYMENT - INTEREST	_	_	_	_	_	_	_	_	_	_
		DEBT SERVICE PAYMENT - PRINCIPAL	_	_	_	_	-	_	_	_	_	_
971	4610		_	-	-	_	-	_	_	_	-	_
		DEPRECIATION	-	-	-	_	-	-	-	_	-	_
973	4715	HOUSING ASSISTANCE PAYMENTS	-	-	-	-	-	-	-	-	-	-
		OTHER ITEMS - TRANS TO RESERVES										
	TOTAL	OTHER EXPENSES				<u>-</u>				<u>-</u>		
900	TOTAL	EXPENDITURES	39,330	22,651	16,679	<u>174%</u>	121,736	113,255	8,481	<u>107%</u>	271,811	150,075
	DEPRE	ECIATION ADD BACK								-		-
		ASH FLOW	(27,405)	605	(28,010)	<u>-4528%</u>	(32,664)	3,026	(35,690)	-1079%	7,263	39,927
												

LINE ACCT ITEM # DESCRIPTION INCOME	CURRENT MONTH <u>May-18</u>	CURRENT MONTH BUDGET	<u>DIFF</u>	% OF MTD <u>BUDGET</u>	YEAR TO DATE ACTUAL	YEAR TO DATE BUDGET	<u>DIFF</u>	% OF YTD <u>BUDGET</u>	ANNUAL BUDGET	BUDGET BALANCE REMAINING
HUD PHA GRANTS										
3401 CAPITAL FUND REVENUE - SOFT COSTS	_	-	-	-	-	-	-	-	-	-
3401.1 CFP CAPITAL EXPENDITURES	-	-	-	-	-	-	-	-	-	-
3410 SECTION 8 HAP INCOME	-	-	-	-	-	-	-	-	-	-
3410.1 ADMINISTRATIVE FEES EARNED	-	-	-	-	-	-	-	-	-	-
3410.2 PORT IN ADMINISTRATIVE FEES EARNED										
TOTAL HUD PHA GRANTS			<u>-</u>	<u>-</u>				<u>-</u>		
EXPENSES										
ADMINISTRATIVE OFFICE EXPENSES										
4130 LEGAL	10	417	407	2%	103	2,083	1,981	5%	5,000	4,898
4140 STAFF TRAINING	-	83	83	0%	320	417	97	77%	1,000	680
4150 TRAVEL	903	83	(820)	1084%	1,885	417	(1,468)	452%	1,000	(885)
4170 ACCOUNTING	-	150	150	0%	3	750	747	0%	1,800	1,797
4190 SUNDRY	4,027	500	(3,527)	805%	10,002	2,500	(7,502)	400%	6,000	(4,002)
4190.2 TELEPHONE/COMMUNICATIONS	929	250	(679)	372%	3,777	1,250	(2,527)	302%	3,000	(777)
4190.3 POSTAGE	1,032	83	(948)	1238%	1,598	417	(1,181)	384%	1,000	(598)
4190 OFFICE SUPPLIES	-	500	500	0%	-	2,500	2,500	0%	6,000	6,000
4190 CONTRACT COST-COPIER/SECURITY	90	-	(90)	-	387	-	(387)	-	-	(387)
4190 EVICTION COST	-	-	-	-	-	-	-	-	-	-
4190.9 CONTRACT COST - ADMIN	2,480		(2,480)		2,800		(2,800)			(2,800)
TOTAL ADMINISTRATIVE	9,470	2,067	<u>(7,404)</u>	<u>458%</u>	20,874	<u>10,333</u>	(10,541)	<u>202%</u>	24,800	<u>3,926</u>
TOTAL GENERAL EXPENSES										
4590 OTHER GENERAL EXPENSE	10,490	833	(9,657)	1259%	12,006	4,167	(7,839)	288%	10,000	(2,006)
4590 FSS CONTRIBUTIONS	,	-	-	_	-	, -	-	_	-	-
4590.5 ASSET MANAGEMENT FEE	-	-	-	_	-	-	-	-	-	-
4590.6 OTHER FEES										
TOTAL OTHER GENERAL EXPENSES	10,490	833	(9,657)	1259%	12,006	4,167	(7,839)	288%	10,000	(2,006)

RIDGEDALE



RIDGEDALE - STATEMENT OF NET POSITION

	<u>'S</u>		LIABIL	<u>LITIES</u>	
	Current Assets:			Current Liabilities:	
	<u>Cash</u>		311	Bank Overdraft	-
111	Unrestricted	61,645	312	Accounts Payable <= 90 Days	-
115	Cash - Restricted for Payment of Current Liabilities	-	313	Accounts payable >90 Days Past Due	-
112	Cash - Restricted Mod and Development	-	321	Accrued Wage/Payroll Taxes Payable	-
113	Cash - Other restricted	-	322	Accrued Compensated Absences - Current Portion	2,585
114	Cash - Tenant Security Deposits	6,028	324	Accrued Contingency Liability	-
100	Total Cash	67,673	325	Accrued Interest Payable	-
	Receivables		331	Accounts Payable - HUD PHA Programs	-
121	Accounts Receivable - PHA Projects	-	332	Accounts Payable - PHA Projects	-
122	Accounts Receivable - HUD Other Projects	-	333	Accounts Payable - Other Government	451
124	Accounts Receivable - Other Government	-	341	Tenant Security Deposits	6,028
125	Accounts Receivable - Miscellaneous	-	342	Unearned Revenue	501
126	Accounts Receivable - Tenants Dwelling Rents	1,389	343	Current Portion of Long-term Debt - Capital Projects	15,307
126.1	Allowance for Doubtful Accounts - Dwelling Rents	-	344	Current Portion of Long-term Debt - Operating Borrowings	-
126.2	Allowance for Doubtful Accounts - Other	_	348	Loan Liability - Current	_
127	Notes and Mortgages Receivable - Current	_	345	Other Current Liabilities	_
128	Fraud Recovery	_	346	Accrued Liabilities - Other	_
120	Allowance for Doubtful Accounts - Fraud	_	347	Interprogram Due To	_
129	Accrued Interest Receivable		310	Total Current Liabilities	24,873
120	Total Receivables - Net of Allowances for doubtful accts	1,389	010	Non-current Liabilities:	24,010
120	Total Necelvables - Net of Allowalices for doubtful accts	1,303	351	Long-term Debt, Net of Current - Capital Projects	1.396.482
131	Investments - Unrestricted	_	352	Net Pension Liability & OPEB	1,390,402
135	Investments - Restricted for Payments of Current Liabilities	-	354	•	-
	•			Accrued Compensated Absences - Non Current	-
132	Investments - Restricted	86,881	355	Loan Liability - Non Current	-
142	Prepaid Expenses and Other Assets	(469)	353	Noncurrent Liabilities - Other	4 000 400
143	Inventories	-	350	Total Noncurrent Liabilities	1,396,482
			000	T. C. L. C. C. C. C.	4 404 055
143.1	Allowance for Obsolete Inventory	-	300	Total Liabilities	1,421,355
144	Interprogram Due From	-	DEFER	RED INFLOWS OF RESOURCES	1,421,355
144 145	Interprogram Due From Assets Held for Sale	-	DEFER 400	RED INFLOWS OF RESOURCES Deferred Inflows of Resources - Pension Related Items	1,421,355
144	Interprogram Due From Assets Held for Sale Amounts To Be Provided		DEFER 400 EQUIT	RED INFLOWS OF RESOURCES Deferred Inflows of Resources - Pension Related Items Y:	1,421,355
144 145 146	Interprogram Due From Assets Held for Sale Amounts To Be Provided Total Other Current Assets	86,411	DEFER 400	RED INFLOWS OF RESOURCES Deferred Inflows of Resources - Pension Related Items Y: Investment in General Fixed Assets	1,421,355
144 145	Interprogram Due From Assets Held for Sale Amounts To Be Provided Total Other Current Assets Total Current Assets		DEFER 400 EQUIT 501	RED INFLOWS OF RESOURCES Deferred Inflows of Resources - Pension Related Items Y: Investment in General Fixed Assets Contributed Capital	1,421,355
144 145 146	Interprogram Due From Assets Held for Sale Amounts To Be Provided Total Other Current Assets Total Current Assets Non-current Assets:	86,411	DEFER 400 EQUIT 501	RED INFLOWS OF RESOURCES Deferred Inflows of Resources - Pension Related Items Y: Investment in General Fixed Assets Contributed Capital Project Notes (HUD)	1,421,355 - - -
144 145 146	Interprogram Due From Assets Held for Sale Amounts To Be Provided Total Other Current Assets Total Current Assets	86,411 155,474	DEFER 400 EQUIT 501 502 503	RED INFLOWS OF RESOURCES Deferred Inflows of Resources - Pension Related Items Y: Investment in General Fixed Assets Contributed Capital Project Notes (HUD) Long-term Debt - HUD Guaranteed	1,421,355 - - -
144 145 146	Interprogram Due From Assets Held for Sale Amounts To Be Provided Total Other Current Assets Total Current Assets Non-current Assets:	86,411	DEFER 400 EQUIT 501	RED INFLOWS OF RESOURCES Deferred Inflows of Resources - Pension Related Items Y: Investment in General Fixed Assets Contributed Capital Project Notes (HUD)	1,421,355
144 145 146 150	Interprogram Due From Assets Held for Sale Amounts To Be Provided Total Other Current Assets Total Current Assets Non-current Assets: Fixed Assets	86,411 155,474	DEFER 400 EQUIT 501 502 503	RED INFLOWS OF RESOURCES Deferred Inflows of Resources - Pension Related Items Y: Investment in General Fixed Assets Contributed Capital Project Notes (HUD) Long-term Debt - HUD Guaranteed Net HUD PHA Contributions Other HUD Contributions	1,421,355
144 145 146 150	Interprogram Due From Assets Held for Sale Amounts To Be Provided Total Other Current Assets Total Current Assets Non-current Assets: Fixed Assets Land	86,411 155,474	DEFER 400 EQUIT 501 502 503 504	RED INFLOWS OF RESOURCES Deferred Inflows of Resources - Pension Related Items Y: Investment in General Fixed Assets Contributed Capital Project Notes (HUD) Long-term Debt - HUD Guaranteed Net HUD PHA Contributions	1,421,355
144 145 146 150 161 168	Interprogram Due From Assets Held for Sale Amounts To Be Provided Total Other Current Assets Total Current Assets Non-current Assets: Fixed Assets Land Infrastructure	86,411 155,474 100,000	DEFER 400 EQUIT 501 502 503 504 505	RED INFLOWS OF RESOURCES Deferred Inflows of Resources - Pension Related Items Y: Investment in General Fixed Assets Contributed Capital Project Notes (HUD) Long-term Debt - HUD Guaranteed Net HUD PHA Contributions Other HUD Contributions	1,421,355
144 145 146 150 161 168 162	Interprogram Due From Assets Held for Sale Amounts To Be Provided Total Other Current Assets Total Current Assets Non-current Assets: Fixed Assets Land Infrastructure Buildings	86,411 155,474 100,000	DEFER 400 EQUIT 501 502 503 504 505 507	RED INFLOWS OF RESOURCES Deferred Inflows of Resources - Pension Related Items Y: Investment in General Fixed Assets Contributed Capital Project Notes (HUD) Long-term Debt - HUD Guaranteed Net HUD PHA Contributions Other HUD Contributions Other Contributions	1,421,355
144 145 146 150 161 168 162 163	Interprogram Due From Assets Held for Sale Amounts To Be Provided Total Other Current Assets Total Current Assets Non-current Assets: Fixed Assets Land Infrastructure Buildings Furniture, Equipment & Machinery- Dwellings	100,000 - 1,180,514	DEFER 400 EQUIT 501 502 503 504 505 507	RED INFLOWS OF RESOURCES Deferred Inflows of Resources - Pension Related Items Y: Investment in General Fixed Assets Contributed Capital Project Notes (HUD) Long-term Debt - HUD Guaranteed Net HUD PHA Contributions Other HUD Contributions Other Contributions	1,421,355
144 145 146 150 161 168 162 163 164	Interprogram Due From Assets Held for Sale Amounts To Be Provided Total Other Current Assets Total Current Assets Non-current Assets: Fixed Assets Land Infrastructure Buildings Furniture, Equipment & Machinery- Dwellings Furniture, Equipment & Machinery - Administration	100,000 - 1,180,514	DEFER 400 EQUIT 501 502 503 504 505 507 508	RED INFLOWS OF RESOURCES Deferred Inflows of Resources - Pension Related Items Y: Investment in General Fixed Assets Contributed Capital Project Notes (HUD) Long-term Debt - HUD Guaranteed Net HUD PHA Contributions Other HUD Contributions Other Contributions Total Contributed Capital	- - - - - - - -
144 145 146 150 161 168 162 163 164 165	Interprogram Due From Assets Held for Sale Amounts To Be Provided Total Other Current Assets Total Current Assets Non-current Assets: Fixed Assets Land Infrastructure Buildings Furniture, Equipment & Machinery- Dwellings Furniture, Equipment & Machinery - Administration Leasehold Improvements	100,000 1,180,514 48,213	DEFER 400 EQUIT 501 502 503 504 505 507 508	RED INFLOWS OF RESOURCES Deferred Inflows of Resources - Pension Related Items Y: Investment in General Fixed Assets Contributed Capital Project Notes (HUD) Long-term Debt - HUD Guaranteed Net HUD PHA Contributions Other HUD Contributions Other Contributions Total Contributed Capital	- - - - - - - -
144 145 146 150 161 168 162 163 164 165 166	Interprogram Due From Assets Held for Sale Amounts To Be Provided Total Other Current Assets Total Current Assets Non-current Assets: Fixed Assets Land Infrastructure Buildings Furniture, Equipment & Machinery- Dwellings Furniture, Equipment & Machinery - Administration Leasehold Improvements Accumulated Depreciation	100,000 1,180,514 48,213	DEFER 400 EQUIT 501 502 503 504 505 507 508	Project Notes (HUD) Long-term Debt - HUD Guaranteed Net HUD PHA Contributions Other HUD Contributions Other Contributions Other Contributions Total Contributed Capital Net Investment in Capital Assets	- - - - - - - -
144 145 146 150 161 168 162 163 164 165 166 167	Interprogram Due From Assets Held for Sale Amounts To Be Provided Total Other Current Assets Total Current Assets Non-current Assets: Fixed Assets Land Infrastructure Buildings Furniture, Equipment & Machinery- Dwellings Furniture, Equipment & Machinery - Administration Leasehold Improvements Accumulated Depreciation Construction in Progress Total Fixed Assets - Net of Accumulated Depreciation	100,000 - 1,180,514 48,213 - (316,658)	DEFER 400 EQUIT 501 502 503 504 505 507 508 508.1	Preserved Fund Balance: Fund Balance: Fund Inflows of Resources - Pension Related Items Project Notes (HUD) Long-term Debt - HUD Guaranteed Net HUD PHA Contributions Other HUD Contributions Other Gontributions Other Contributions Total Contributed Capital	- - - - - - - -
144 145 146 150 161 168 162 163 164 165 166 167 160	Interprogram Due From Assets Held for Sale Amounts To Be Provided Total Other Current Assets Total Current Assets Non-current Assets: Fixed Assets Land Infrastructure Buildings Furniture, Equipment & Machinery- Dwellings Furniture, Equipment & Machinery - Administration Leasehold Improvements Accumulated Depreciation Construction in Progress Total Fixed Assets - Net of Accumulated Depreciation Notes, Loans, Mortgages Receivable - Non Current	100,000 - 1,180,514 48,213 - (316,658)	DEFER 400 EQUIT 501 502 503 504 505 507 508 508.1	Project Notes (HUD) Long-term Debt - HUD Guaranteed Net HUD PHA Contributions Other HUD Contributions Other Contributions Other Contributions Total Contributed Capital Net Investment in Capital Assets Reserved Fund Balance: Fund Balance Reserved for Encumbrances/ Designated Inflows of Resources - Pension Related Items Y: Investment in General Fixed Assets Total Contributions Total Contributed Capital	- - - - - - - -
144 145 146 150 161 168 162 163 164 165 166 167 160 171	Interprogram Due From Assets Held for Sale Amounts To Be Provided Total Other Current Assets Total Current Assets Non-current Assets: Fixed Assets Land Infrastructure Buildings Furniture, Equipment & Machinery- Dwellings Furniture, Equipment & Machinery - Administration Leasehold Improvements Accumulated Depreciation Construction in Progress Total Fixed Assets - Net of Accumulated Depreciation	100,000 - 1,180,514 48,213 - (316,658)	DEFER 400 EQUIT 501 502 503 504 505 507 508 508.1	Preserved Fund Balance: Fund Balance: Fund Inflows of Resources - Pension Related Items Project Notes (HUD) Long-term Debt - HUD Guaranteed Net HUD PHA Contributions Other HUD Contributions Other Gontributions Other Contributions Total Contributed Capital	- - - - - - - -
144 145 146 150 161 168 162 163 164 165 166 167 160 171 172 173	Interprogram Due From Assets Held for Sale Amounts To Be Provided Total Other Current Assets Total Current Assets Non-current Assets: Fixed Assets Land Infrastructure Buildings Furniture, Equipment & Machinery- Dwellings Furniture, Equipment & Machinery - Administration Leasehold Improvements Accumulated Depreciation Construction in Progress Total Fixed Assets - Net of Accumulated Depreciation Notes, Loans, Mortgages Receivable - Non Current Notes, Loans, Mortgages Receivable - Non Current - Past Due Grants Receivable - Non Current	100,000 - 1,180,514 48,213 - (316,658)	DEFER 400 EQUIT 501 502 503 504 505 507 508 508.1	Deferred Inflows of Resources - Pension Related Items Y: Investment in General Fixed Assets Contributed Capital Project Notes (HUD) Long-term Debt - HUD Guaranteed Net HUD PHA Contributions Other HUD Contributions Other Contributions Total Contributed Capital Net Investment in Capital Assets Reserved Fund Balance: Fund Balance Reserved for Encumbrances/ Designated Fund Balance Fund Balance Reserved for Capital Activities	- - - - - - - -
144 145 146 150 161 168 162 163 164 165 166 167 160 171 172 173 174	Interprogram Due From Assets Held for Sale Amounts To Be Provided Total Other Current Assets Total Current Assets Non-current Assets: Fixed Assets Land Infrastructure Buildings Furniture, Equipment & Machinery- Dwellings Furniture, Equipment & Machinery - Administration Leasehold Improvements Accumulated Depreciation Construction in Progress Total Fixed Assets - Net of Accumulated Depreciation Notes, Loans, Mortgages Receivable - Non Current Notes, Loans, Mortgages Receivable - Non Current - Past Due Grants Receivable - Non Current Other Assets	100,000 - 1,180,514 48,213 - (316,658)	DEFER 400 EQUIT 501 502 503 504 505 507 508 508.1 509 510 511	Project Notes (HUD) Long-term Debt - HUD Guaranteed Net HUD PHA Contributions Other Contributions Other Contributions Other Contributions Other Hudb Balance: Fund Balance Reserved for Encumbrances/ Designated Fund Balance Fund Balance Reserved for Capital Activities Total Reserved Fund Balance	(399,720)
144 145 146 150 161 168 162 163 164 165 166 167 160 171 172 173	Interprogram Due From Assets Held for Sale Amounts To Be Provided Total Other Current Assets Total Current Assets Non-current Assets: Fixed Assets Land Infrastructure Buildings Furniture, Equipment & Machinery- Dwellings Furniture, Equipment & Machinery - Administration Leasehold Improvements Accumulated Depreciation Construction in Progress Total Fixed Assets - Net of Accumulated Depreciation Notes, Loans, Mortgages Receivable - Non Current Notes, Loans, Mortgages Receivable - Non Current Other Assets Investments in Joint Ventures	100,000 - 1,180,514 48,213 - (316,658)	DEFER 400 EQUIT 501 502 503 504 505 507 508 508.1 509 510 511	Preserved Fund Balance: Fund Balance Reserved for Capital Activities Fund Balance	- - - - - - - -
144 145 146 150 161 168 162 163 164 165 166 167 160 171 172 173 174	Interprogram Due From Assets Held for Sale Amounts To Be Provided Total Other Current Assets Total Current Assets Non-current Assets: Fixed Assets Land Infrastructure Buildings Furniture, Equipment & Machinery- Dwellings Furniture, Equipment & Machinery - Administration Leasehold Improvements Accumulated Depreciation Construction in Progress Total Fixed Assets - Net of Accumulated Depreciation Notes, Loans, Mortgages Receivable - Non Current Notes, Loans, Mortgages Receivable - Non Current Other Assets Investments in Joint Ventures Total Non-Current Assets	86,411 155,474 100,000 - 1,180,514 - 48,213 - (316,658) - 1,012,070	DEFER 400 EQUIT 501 502 503 504 505 507 508 508.1 509 510 511 511.1 512	Preserved Fund Balance: Fund Balance Festricted Net Position Undesignated Fund Balance/Retained Earnings	(399,720)
144 145 146 150 161 168 162 163 164 165 166 167 160 171 172 173 174 176	Interprogram Due From Assets Held for Sale Amounts To Be Provided Total Other Current Assets Total Current Assets Non-current Assets: Fixed Assets Land Infrastructure Buildings Furniture, Equipment & Machinery- Dwellings Furniture, Equipment & Machinery - Administration Leasehold Improvements Accumulated Depreciation Construction in Progress Total Fixed Assets - Net of Accumulated Depreciation Notes, Loans, Mortgages Receivable - Non Current Notes, Loans, Mortgages Receivable - Non Current Other Assets Investments in Joint Ventures Total Non-Current Assets Total Assets	86,411 155,474 100,000 - 1,180,514 - 48,213 - (316,658) - 1,012,070	DEFER 400 EQUIT 501 502 503 504 505 507 508 508.1 509 510 511.1 512.1	Deferred Inflows of Resources - Pension Related Items Y: Investment in General Fixed Assets Contributed Capital Project Notes (HUD) Long-term Debt - HUD Guaranteed Net HUD PHA Contributions Other HUD Contributions Other Contributions Total Contributed Capital Net Investment in Capital Assets Reserved Fund Balance: Fund Balance Reserved for Encumbrances/ Designated Fund Balance Fund Balance Reserved Fund Balance Fund Balance Reserved Fund Balance Fund Balance Reserved Fund Balance Restricted Net Position Undesignated Fund Balance/Retained Earnings Unrestricted Net Position	(399,720)
144 145 146 150 161 168 162 163 164 165 166 167 160 171 172 173 174	Interprogram Due From Assets Held for Sale Amounts To Be Provided Total Other Current Assets Total Current Assets Non-current Assets: Fixed Assets Land Infrastructure Buildings Furniture, Equipment & Machinery- Dwellings Furniture, Equipment & Machinery - Administration Leasehold Improvements Accumulated Depreciation Construction in Progress Total Fixed Assets - Net of Accumulated Depreciation Notes, Loans, Mortgages Receivable - Non Current Notes, Loans, Mortgages Receivable - Non Current Other Assets Investments in Joint Ventures Total Non-Current Assets	86,411 155,474 100,000 - 1,180,514 - 48,213 - (316,658) - 1,012,070	DEFER 400 EQUIT 501 502 503 504 505 507 508 508.1 509 510 511 511.1 512	Preserved Fund Balance: Fund Balance Festricted Net Position Undesignated Fund Balance/Retained Earnings	(399,720)

7/25/2018 9:05 AM 15

RIDGEDALE

			CURRENT	CURRENT		% OF	YEAR	YEAR		% OF		BUDGET
LINE	ACCT		MONTH	MONTH		MTD	TO DATE	TO DATE		YTD	ANNUAL	BALANCE
ITEM		DESCRIPTION	May-18	BUDGET	DIFF	BUDGET	<u>ACTUAL</u>	BUDGET	DIFF	BUDGET	BUDGET	REMAINING
REVE	_											
		NG INCOME	4.050	4.500	(0.40)	0.407	5 000	7.500	(0.404)	200/	40.000	40.004
		GROSS POTENTIAL RENT	1,259	1,500	(242)	84%	5,066	7,500	(2,434)	68%	18,000	12,934
704		ESS: VACANCY LOSS		(30)	30	<u>0</u> %		(150)	150	<u>0</u> %	(360)	(360)
		IET TENANT REVENUE	<u>1,259</u>	1,530	(212)	<u>84%</u>	5,066	7,650	(2,284)	<u>68%</u>	<u>17,640</u>	12,574
		ENANT REVENUE - OTHER	226	574	(348)	39%	2,312	2,871	(558)	81%	6,890	4,578
		ENANT REVENUE - EXCESS UTILITY	-	-	-	-	-	-	-	-	-	-
		ENANT REVENUE - MAINTENANCE	-	-	-	-	-	-	-	-	-	-
		ENANT REVENUE - LATE CHARGES										
		IET OPERATING REVENUE	1,485	2,104	(619)	<u>71%</u>	7,379	10,521	(3,142)	<u>70%</u>	24,530	<u>17,151</u>
706		IAP SUBSIDY	32,067	32,598	(531)	98%	146,664	162,990	(16,326)	90%	391,176	244,512
708		THER GOVERNMENT GRANTS	-		-		-	-	-	-	-	244,512
711		NVESTMENT INCOME - UNRESTRICTED	3	4	(1)	75%	13	21	(8)	62%	50	37
		MANAGEMENT FEE INCOME	-	-	-	-	-	-	-	-	-	-
		OOKKEEPING FEE INCOME SSET MANAGEMENT FEE INCOME	-	-	-	-	-	-	-	-	-	-
714		RAUD RECOVERY	-	-	-	-	-	-	-	-	-	-
715		THER REVENUE	_	92	(92)	0%	676	458	218	148%	1,100	424
720		NVESTMENT INCOME - RESTRICTED	5	38	(32)	15%	29	188	(159)	15%	450	421
		EVENUES	33.561	34.836	(1,275)	96%	154.760	174.178	(19.417)	89%	417.306	507,058
		EXPENDITURES		<u> </u>	(1,210)	<u> </u>	10-1,7-00			<u> </u>	-111,000	
	DMINIST											
911		DMINISTRATIVE SALARIES	652	1,129	(478)	58%	3,513	5,646	(2,133)	62%	13,550	10,038
912		BC - ADMIN	175	552	(377)	32%	1,195	2,761	(1,565)	43%	6,626	5,431
	4171 A	UDITING FEES	_	375	(375)	0%	884	1,875	(991)	47%	4,500	3,616
	M	MANAGEMENT FEES	-	2,725	(2,725)	0%	8,455	13,627	(5,173)	62%	32,705	24,251
	В	OOKKEEPING FEES	-	126	(126)	0%	-	630	(630)	0%	1,512	1,512
	Α	DVERTISING & MARKETING	-	-	-	-	-	-	-	-	-	-
	0	OFFICE EXPENSE	-	-	-	-	-	-	-	-	-	-
		EGAL EXPENSE	-	-	-	-	-	-	-	-	-	-
		RAVEL	-	-	-	-	-	-	-	-	-	-
916	4190 O	THER	1,463	1,308	155	<u>112</u> %	2,378	6,542	(4,164)	<u>36</u> %	15,700	13,322
Т	OTAL A	DMINISTRATIVE	2,290	6,216	(3,926)	<u>37%</u>	16,424	31,080	<u>(14,656)</u>	<u>53%</u>	<u>74,593</u>	<u>58,169</u>
		SERVICES										
		ENANT SERVICES	-	-	-	-	-	-	-	-	-	-
		ENANT SERVICES AFTER SCHOOL PROGRAM	-	-	-	-	-	-	-	-	-	-
924	4230 O	THER		8	(8)	<u>0</u> %	3,991	42	3,949	<u>9578</u> %	100	(3,891)
		ENANT SERVICES		8	(8)	<u>0%</u>	3,991	42	3,949	<u>9578%</u>	100	(3,891)
	ITILITIES		700	077	60	40401	0.004	0.004	(00.1)	0001	0.466	5.400
	4310 W		702	677	26	104%	2,994	3,384	(391)	88%	8,122	5,128
		ELECTRICITY IATURAL GAS	446	298	149	150%	1,425	1,488	(63)	96%	3,570	2,145
		EWER AND OTHER	1,034	964	70	- 107%	4,156	- 4,821	(666)	- 86%	- 11,571	- 7,415
										_		
Т	OTAL UT	HLIHES	2,183	1,939	245	<u>113%</u>	8,574	9,693	(1,119)	<u>88%</u>	23,263	14,689

RIDGEDALE

	DESCRIPTION RY MAINT & OPERATIONS	CURRENT MONTH May-18	CURRENT MONTH BUDGET	DIFF	% OF MTD BUDGET	YEAR TO DATE ACTUAL	YEAR TO DATE BUDGET	<u>DIFF</u>	% OF YTD BUDGET	ANNUAL BUDGET	BUDGET BALANCE REMAINING
941 4410 L	ABOR	2,369	6,186	(3,817)	38%	13,060	30,931	(17,870)	42%	74,234	61,174
	EMPLOYEE BENEFITS - MAINTENANCE	897	2,551 625	(1,655)	35%	3,780	12,756	(8,976)	30%	30,615	26,835
	MATERIALS CONTRACT COSTS	1,874	025	1,249	300%	6,278	3,125	3,153	201%	7,500	1,222
-	GARBAGE & TRASH	642	625	17	103%	2,681	3,125	(444)	86%	7,500	4,819
	COOLING / AIR CONDITIONING	95	200	(105)	48%	905	1,000	(95)	91%	2,400	1,495
	CABINETS LANDSCAPE & GROUNDS	495	- 458	37	- 108%	2,475	2,292	183	108%	5,500	3,025
	JNIT TURNAROUNDS	495	436	-	10070	2,475	2,292	103	100 /0	5,500	5,025
	ELECTRICAL	-	-	-	-	-	-	-	-	-	-
F	PLUMBING	-	83	(83)	0%	-	417	(417)	0%	1,000	1,000
	EXTERMINATION	-	125	(125)	0%	2,272	625	1,647	364%	1,500	(772)
	CAMERA SECURITY ROUTINE MAINTENANCE	-	2,875	(2,875)	0%	-	14,375	(14,375)	0%	34,500	34,500
	OTHER MISCELLANEOUS CONTRACT COSTS	-	2,075	(2,073)	-	9,692	14,373	9,692	-	34,300	(9,692)
TOTAL O	RDINARY MAINT & OPER	6,372	13,729	(7,357)	46%	41,144	68,645	(27,501)	60%	164,749	123,605
PROTEC	TIVE SERVICES								-		
	PROTECTIVE SERVICES CONTRACT COSTS	-	-	-	-	-	-	-	-	-	-
	PROTECTIVE SERVICES OTHER					<u> </u>					
TOTAL P INSURAN	ROTECTIVE SERVICES ICE			-	=				=		
961 4510 I	NSURANCE	(16)	1,338	(1,354)	- <u>1</u> %	5,338	6,692	(1,354)	<u>80</u> %	16,061	10,723
969 TOTAL IN	NSURANCE EXPENSES	(16)	<u>1,338</u>	(1,354)	<u>-1%</u>	5,338	6,692	(1,354)	<u>80%</u>	16,061	10,723
	L EXPENSES										
	OTHER GENERAL EXPENSES COMPENSATED ABSENCES	-	42	(42)	0%	55	208	(153)	26%	500	445
	PAYMENTS IN LIEU OF TAXES	-	-	-	-	-	-	-	-	-	-
	BAD DEBTS	-	83	(83)	0%	-	417	(417)	0%	1,000	1,000
I	NTEREST EXPENSE	3,010	3,005	4	<u>100</u> %	18,181	15,027	3,155	<u>121</u> %	36,064	17,883
TOTAL G	ENERAL EXPENSES	3,010	3,130	(121)	<u>96</u> %	18,236	15,652	2,585	<u>117</u> %	37,564	19,328
969 TOTAL O	PERATING EXPENDITURES	13,839	26,361	(12,522)	<u>52%</u>	93,707	131,804	(38,097)	<u>71%</u>	316,330	222,623
970 CASH FL	OW FROM OPERATIONS	19,721	8,475	11,247	<u>233%</u>	61,053	42,373	18,680	<u>144%</u>	100,976	284,435
	INANCIAL ITEMS-SOURCES & (USES)										
	OPERATING TRANSFERS IN	-	-	-	-	-	-	-	-	-	-
	DPERATING TRANSFERS OUT NTER-AMP EXCESS TRANSFER IN	_	-	-	-	_	_	_	-	_	-
	NTER AMP EXCESS TRANSFER OUT	-	_	-	_	-	_	_	-	_	_
٦	FRANSFERS FROM PROGRAM TO AMP	-	-	-	-	-	-	-	-	-	-
	GROUND LEASE	-	-	-	-	-	-	-	-	-	-
	HUD GRANTS - CAPITAL CONTRIBUTIONS	-	4,167	(4,167)	0%	-	20,833	(20,833)	0%	50,000	50,000
	NTEREST NOTES AND BONDS DEBT SERVICE PAYMENT - PRINCIPAL	-	2,526	(2,526)	0%	-	12,632	(12,632)	0%	30,316	30,316
	EXTRAORDINARY MAINTENANCE	-	2,520	(2,320)	-	-	12,032	(12,032)	-	30,310	30,310
	DEPRECIATION	-	_	-	_	-	-	_	-	-	_
973 4715 H	HOUSING ASSISTANCE PAYMENTS	-	-	-	-	-	-	-	-	-	-
(OTHER ITEMS-TRANS FROM RESERVES			<u>-</u>							
TOTAL O	THER EXPENSES		6,693	(6,693)	<u>0%</u>		33,465	(33,465)	<u>0%</u>	80,316	80,316
900 TOTAL E	XPENDITURES	13,839	33,054	(19,215)	<u>42%</u>	93,707	165,269	<u>(71,562)</u>	<u>57%</u>	396,646	302,939
DEPREC	IATION ADD BACK				=				=		
	SH FLOW	19,721	1,782	17,940	<u>1107%</u>	61,053	8,908	52,145	<u>685%</u>	20,660	204,119

RIDEGEDALE ACCOUNT DETAIL

LINE ACCT	CURRENT MONTH	CURRENT MONTH		% OF MTD	YEAR TO DATE	YEAR TO DATE		% OF YTD	ANNUAL	BUDGET BALANCE
ITEM # DESCRIPTION	<u>May-18</u>	BUDGET	DIFF	<u>BUDGET</u>	<u>ACTUAL</u>	BUDGET	DIFF	BUDGET	<u>BUDGET</u>	REMAINING
INCOME										
HUD PHA GRANTS										
3401 CAPITAL FUND REVENUE - SOFT COSTS	-	-	-	-	-	-	-	-	-	-
3401.1 CFP CAPITAL EXPENDITURES	-	-	- (()	-	-	-	-	-	-	-
3410 SECTION 8 HAP INCOME	32,067	32,598	(531)	98%	146,664	162,990	(16,326)	90%	391,176	244,512
3410.1 ADMINISTRATIVE FEES EARNED 3410.2 PORT IN ADMINISTRATIVE FEES EARNED	-	-	-	-	-	-	-	-	-	-

TOTAL HUD PHA GRANTS	32,067	<u>32,598</u>	<u>(531)</u>	<u>98%</u>	<u>146,664</u>	<u>162,990</u>	<u>(16,326)</u>	<u>90%</u>	<u>391,176</u>	<u>244,512</u>
EXPENSES										
ADMINISTRATIVE OFFICE EXPENSES										
4130 LEGAL	-	-	-	-	-	-	-	-	-	-
4140 STAFF TRAINING	-	417	417	0%	176	2,083	1,907	8%	5,000	4,824
4150 TRAVEL	105	125	20	84%	105	625	520	17%	1,500	1,395
4170 ACCOUNTING	-	250	250	0%	-	1,250	1,250	0%	3,000	3,000
4190 SUNDRY	127	100	(27)	127%	130	500	370	26%	1,200	1,070
4190.2 TELEPHONE/COMMUNICATIONS	106	125	19	85%	578	625	47	92%	1,500	922
4190.3 POSTAGE	1,032	96	(936)	1076%	1,103	479	(623)	230%	1,150	48
4190 OFFICE SUPPLIES	-	42	42	0%	-	208	208	0%	500	500
4190 CONTRACT COST-COPIER/SECURITY	-	-	-	-	-	-	-	-	-	-
4190 EVICTION COST	-	17	17	0%	-	83	83	0%	200	200
4190.9 CONTRACT COST - ADMIN	94	138	44	<u>68</u> %	286	688	401	<u>42</u> %	1,650	1,364
TOTAL ADMINISTRATIVE	1,463	1,308	(155)	<u>112%</u>	2,378	6,542	<u>4,164</u>	<u>36%</u>	<u> 15,700</u>	13,322
TOTAL GENERAL EXPENSES										
4590 OTHER GENERAL EXPENSE	-	42	42	0%	55	208	153	26%	500	445
4590 FSS CONTRIBUTIONS	-	-	-	-	-	-	-	-	-	-
4590.5 ASSET MANAGEMENT FEE	-	-	-	-	-	-	-	-	-	-
4590.6 OTHER FEES										
TOTAL OTHER GENERAL EXPENSES		42	42	<u>0%</u>	<u>55</u>	208	<u>153</u>	<u>26%</u>	<u>500</u>	445